Draft Annual Report 2021/22



OFFICE OF THE MUNICIPAL MANAGER

Civic Centre

38 Agatha Street

Tzaneen

Contact no: 015-307 8002

VISION

"A Green, Healthy, Prosperous and United Municipalitythat Provides Quality Services to All"

CONTENTS

CONTENTS	2
LIST OF ABBREVIATIONS	6
CHAPTER 1 – MAYOR'S FOREWORD AND EXECUTIVE SUMMARY	8
COMPONENT A: MAYOR'S FOREWORD 8	
COMPONENT B: EXECUTIVE SUMMARY Error! Bookmark not defined.	
1.1. MUNICIPAL MANAGER'S OVERVIEW Error! Bookmark no	t defined.
1.2. MUNICIPAL FUNCTIONS, POPULATION AND ENVIRONMENTAL OVERVIEW	9
1.3. SERVICE DELIVERY OVERVIEW	14
1.4. FINANCIAL HEALTH OVERVIEW	18
1.5. ORGANISATIONALDEVELOPMENT OVERVIEW 21	
1.7. STATUTORY ANNUAL REPORT PROCESS 21	
COMPONENT A: POLITICAL AND ADMINISTRATIVE GOVERNANCE 25	
2.1 POLITICAL GOVERNANCE	25
2.2 ADMINISTRATIVE GOVERNANCE	35
COMPONENT B: INTERGOVERNMENTAL RELATIONS 39	
2.3 INTERGOVERNMENTAL RELATIONS	39
COMPONENT C: PUBLIC ACCOUNTABILITY AND PARTICIPATION 39	
2.4 PUBLIC MEETINGS	40
2.4 IDP PARTICIPATION AND ALIGNMENT 45	
2.5 IDP PARTICIPATION AND ALIGNMENT	45
COMPONENT D: CORPORATE GOVERNANCE 46	
2.6 RISK MANAGEMENT	46
2.7 ANTI-CORRUPTION AND FRAUD	49
2.8 SUPPLY CHAIN MANAGEMENT	54
2.9 BY-LAWS	54
2.9 WEBSITES. 56	

2.11 PUBLIC SATISFACTION ON MUNICIPAL SERVICES	57
CHAPTER 3 – SERVICE DELIVERY PERFORMANCE (PERFORMANCE REPORT PART I)	58
CHAPTER 3: SERVICE DELIVERY PERFORMANCE	58
3.1 WATER AND WASTEWATER (SANITATION) PROVISION 58	
3.2 ELECTRICITY 59	
3.3 WASTE MANAGEMENT 59	
3.4 HOUSING 60	
3.5 FREE BASIC SERVICES AND INDIGENT SUPPORT 60	
COMPONENT E: ROAD AND TRANSPORT	60
3.6 ROADS, STORM WATER DRAINNAGE AND TRANSPORT 60	
COMPONENT D: PLANNING AND DEVELOPMENT	61
3.7 PLANNING 61	
3.8 LOCAL ECONOMIC DEVELOPMENT 61	
COMPONENT E: COMMUNITY & SOCIAL SERVICES	62
No planned intervention for the period reporting	62
3.9 LIBRARIES, ARCHIVES, MJSEUMS, GALLARIES, COMMUNITY FACILITIES AND OTHER 62	
3.11. CHILD CARE, AGED CARE & SOCIAL PROGRAMMES 62	
COMPONENT F: ENVIRONMENTAL PROTECTION	63
3.12. POLLUTION CONTROL 63	
The municipality conducts environmental monitoring and compliance enforcement. A certain portion of the muniforms part of the K2C biosphere, we have environmental management planning tools.	cipality
COMPONENT G: HEALTH	63
3.13. CLINICS AND AMBULANCE SERVICES 63	
3.14 HEALTH INSPECTION 63	
COMPONENT H: SAFETY AND SECURITY	63
3.15. SAFETY AND SECURITY 63	
COMPONENT I: SPORTS AND RECREATION	64
3.16. SPORTS AND RECREATION 64	

COMPONENT J: CORI	PORATE POLICY OFFICES AND OTHER SERVICES	64
3.17. FINANCIA	AL SERVICES 64	
3.18. HUMAN F	RESOURCES SERVICES 64	
3.19. INFORMA	ATION AND COMMUNICATION TECHNOLOGY (ICT) 64	
COMPONENT K: CUM	ULATIVE 2021/22 FOURTH QUARTER PERFORMANCE REPORT	64
CHAPTER 4 – ORGAN	ISATIONAL DEVELOPMENT & PERFORMANCE MANAGEMENT	65
Performance per Key	Performance Area	76
1.1	Spatial Rational KPA 76	
2.3	Local Economic Development KPA 124	
2.4	Financial Viability KPA 134	
2.5	Good Governance and Public Participation KPA 144	
2.6	Municipal Transformation and Organizational Development KPA 158	
2.5.1	Office of the Municipal Manager	170
2.5.2	Office of the Chief Financial Officer	170
2.5.3	Corporate Services Department	170
2.5.4	Community Services Department	170
2.5.6	Engineering Services Department	171
2.5.7	Planning and Economic Development Department	171
COMPONENT	A: INTRODUCTION TO THE MUNICIPAL PERSONNEL 172	
COMPONENT	B: MANAGING THE MUNICIPAL WORKFORCE 172	
4.2	POLICIES	172
4.3	INJURIES, SICKNESS AND SUSPENSIONS	175
4.4	PERFORMANCE REWARDS 177	
4.5	SKILLS DEVELOPMENT AND TRAINING	177
4.6	EMPLOYEE EXPENDITURE	180
СНАРТЕ	R 5: FINANCIAL PERFORMANCE.	187
COMPONENT A: State	ement of Financial Performance.	187

5.1 Statement of Financial Performance 187
5.2 ASSET MANAGEMENT. 187
5.3 FINANCIAL RATIOS BASED ON KEY PERFORMANCE INDICATORS 187
5.5 SOURCES OF FINANCE (capital budget) 188
5.6 Summary of audited revenue and expenditure 188
5.7 CAPITAL SPENDING ON 5 LARGEST PROJECTS 191
5.8 BASIC SERVICE AND INFRASTRUCTURE BACKLOGS – OVERVIEW
COMPONENT C: CASH FLOW MANAGEMENT AND INVESTMENT
5.9 CASH FLOW STATEMENTS 192
5.10 BORROWING AND INVESTMENT 192
5.11 SUPPLY CHAIN MANAGEMENT.193
5.12 GRAP COMPLIANCE 193
GLOSSARY
ANNEXTURE F- PERFORMANCE OF SERVICE PROVIDERS 197

LIST OF ABBREVIATIONS

AFS Annual Financial Statements

APR Annual Performance Report

CFO Chief Financial Officer

EPWP Expanded Public Works Programme

ESD Engineering Services Department

EXCO Executive Committee

GTEDA Greater Tzaneen Economic Development Agency

GTM Greater Tzaneen Municipality

IDP Integrated Development Plan

KPI Key Performance Indicator

LED Local Economic Development

MDM Mopani District Municipality

MFMA Municipal Finance Management Act

MFMP Municipal Finance Management Programme

MIG Municipal Infrastructure Grant

MPAC Municipal Public Accounts Committee

MSA Municipal Systems Act

OHS Occupational Health and Safety

PMS Performance Management System

RDP Reconstruction and Development Programme

SCM Supply Chain Management

SDBIP Service Delivery and Budget Implementation Plan

SDF Spatial Development Framework

WSA Water Service Authority

WSP Water Service Provider

COVID-19 Coronavirus Disease of 2019

CHAPTER 1 – MAYOR'S FOREWORD AND EXECUTIVE SUMMARY

COMPONENT A: MAYOR'S FOREWORD

Greater Tzaneen Municipality is required to deliver necessary basic services to its populace as specified in section 152 of the Constitution of Republic of South Africa of 1996, which defines the objects of local government. In the 2021/22 financial year, this Constitutional mandate was executed under circumstances of a World recovering from the ravages of Covid-19. In the 20/21 financial year, the gradual lifting of restrictions made it much easier for the municipality to execute its Integrated Development Plan (IDP) strategies and projects with less reprioritisation. This financial year was a local government elections year, and therefore necessitated a mid-year change in political leadership

Despite these challenges of covid-19 which affected budgetary allocations negatively, and the change in political leadership that could have caused a change in the implementation of the Municipality's plans, both the operational and capital budgets were executed accordingly. The Municipal Infrastructure Grant (MIG) was spent at 100 percent which necessitated National Treasury to release more funds to GTM to complete projects, mainly roads, which had stalled thereby reducing the time it would have taken to complete. The Integrated National Electricity Plan (INEP) grant funding has also seen electricity projects unfolding as they should. However, the water situation remains dire within GTM towns and villages owing to GTM bot having the Water Services Authority (WSA) status. On the operational side, maintenance of infrastructure was implemented within the provided budget, waste removal done, clean environment projects sustained, atmosphere to do business within GTM enhanced; for example; the provision of own funding to build internal streets within the Tzaneen CBD critical to linking up of spaces necessary in promoting economic growth, and most importantly the servicing of the workforce which is the best resource of the Municipality

GTM still spent its resources prudently, building on the clean audit of funds as pronounced by the Office of the Auditor General (AG) in the preceding financial years. Performance of the Municipality therefore hinged on the implementation of the IDP and within the prescribed good financial practices.

COMPONENT B: EXECUTIVE SUMMARY

1.1. MUNICIPAL MANAGER'S OVERVIEW

The performance outcome for the 2021/2022 financial year was affected in the 3rd quarter due to the moratorium placed by National Treasury where all the procurement processes with the exception of request for quotations were halted due to Constitutional court ruling against the validity of the Preferential Procurement Policy framework. This has derailed in the main the implementation of service delivery projects. On behalf of the administration of GTM, we wish to express our profound gratitude to the political leadership provided for by the Mayor, the Executive Committee, and the Council at large. We further give appreciation to our staff members from the executives down to the general workers for their unwavering support and commitment to the institution. We shall continue accelerating the delivery of services through implementation of strategic plans. Section 121(3) of the Municipal Finance Management Act 2003, read together with section 46 of the Municipal Systems Act 2000, prescribes the minimum contents of an annual report of a municipality. In preparation of this 2021-2022 Annual Performance Report, we have considered these legislative requirements. We have also considered the importance of credibility, reliability, usefulness and relevance of the annual financial statements and performance information as contained herein.

This Annual Performance Report therefore provides an authoritative record of the activities of the Greater Tzaneen Municipality which we embarked on during the period of 2021/2022 financial year. The report presents us with an opportunity to reflect on our achievements since the last reporting period, and to provide a detailed account of our performance as a municipality against our strategic plans and resources that were at our disposal for the period. The Integrated Development Plan (IDP), Budget, Service Delivery and Budget Implementation Plan (SDBIP), Performance Agreements of section 57 managers, remains the key service delivery planning tool which we have to utilize in an effort to deliver sustainable services to our communities.

Municipal Manager

Mr. D Mhangwana

Date

27/01/2023

1.2 MUNICIPAL FUNCTIONS, POPULATION AND ENVIRONMENTAL OVERVIEW

Greater Tzaneen Municipality has functions bestowed upon it by the Constitution of the Republic of South Africa (Act no 108 of 1996), as follows:

- As a water service provider (Mopani District Municipality is the Waster Services Authority)
- The Municipality also provides refuse removal services.
- Provision of electricity.
- Provision of sanitation, in partnership with Mopani District Municipality.
- Provision of road and storm water infrastructure.
- Consideration of building plans and town planning applications

According to the Statistics South Africa (Census 2011), the Greater Tzaneen Municipality has increased its population from **375** 588 to **390**, **092** (an increase of 14 504) comprising of **181** 558 males (Census 2001, **171** 119) and **208** 536 females (Census 2001, **204** 469). Females still outnumber males as they comprise 53% of the population (54% during Census 2001). Young people between the ages of 14 – 35 constitute 40% (**156** 900) of the total population of the Municipality (See **Table 1**).

Table 1: GTM P	Table 1: GTM Population by gender and age					
		2001			2011	
Age Group	Male	Female	% of Total	Male	Female	% of Total
Age 0-4	19086	19489	10.3%	24007	24002	13%
Age 5-9	23135	23624	12.4%	18877	18989	10%
Age 10-19	48442	49172	26.0%	40526	39299	21%
Age 20-29	29315	35811	17.3%	35280	37141	19%
Age 30-39	19388	28009	12.6%	20795	26950	13%
Age 40-49	13766	19780	8.9%	15236	22583	10%
Age 50-59	9142	10854	5.3%	10241	14761	7%

Table 1: GTM Po	Table 1: GTM Population by gender and age					
2001				2011		
Age Group	Male	Female	% of Total	Male	Female	% of Total
Age 60-69	4892	8936	3.7%	6220	8763	4%
Age 70-79	3956	8784	3.4%	2856	6335	2.4%
Total	171122	204459	100%	174038	198823	100%

Source: Stats SA Census 2011

Socio-economic statistics for the municipal area is limited to the unemployment rate, as established during the 2011 Census.

Table 2	Table 2: Socio Economic status 2015-2017				
Year	Housing backlog as proportion of current demand	Unemployment rate	% of Households with no income	HIV/AIDS prevalence	
2015	12565	16%	13.4%	6,9%	
2016	12590	16%	13.4%	5,0%	
2017	19431	36.9%	13.4%	5.6%	

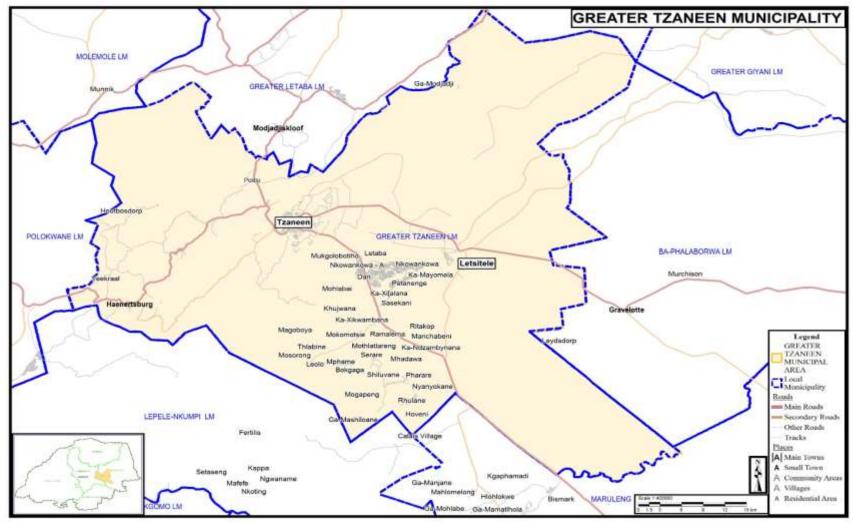
Source: Census 2011

Table 3: Overview of the Towns and Villages within Great	ter Tzaneen Municipal	lity
Settlement Type	Households	Population
Towns: (Tzaneen, Letsitele, Lenyenye, Nkowankowa &	16433	65734
Haenertsburg)		
Villages (131 villages)	63 468	317 344
12 Informal settlements	Not known	Not known
Total	79 901	383 078

A map of the Greater Tzaneen municipal area is presented in **Figure 1**.

Table 4: Natural F	Resources in Greater Tzaneen municip	val area (2021/22)
Major Natural Resource	Relevance to the Community	GTM activities to promote resource optimisation
Land	Agricultural development Mining and quarrying Property development Grazing land for domestic and wild animals	 Revitalisation of Agricultural Schemes Implement Agro-Processing and value chain Address illegal sand mining in rural areas
Rivers, waterfalls and dams Forests	Water for agriculture Human consumption Tourism development/promotion Manufacturing/sawmills	 Manage rivers, streams and wetland Develop adventure tourism Implementation of the forestry value chain
	Improve biodiversity and biosphere Soil conservation	Veld managementSolar power in new development
Nature Reserves	Environmental management Improvement of the eco-system Preservation of indigenous species and animals Tourism	 Harvest rain water for irrigation Compost production from farm Environmental management to reduce soil erosion and degradation Conservation of protected area e.g. Tzaneen nature reserve, Lekgalametse etc. Promote anti-tourism Tourism route development

Figure 1: Map of GTM Area -





1.1. SERVICE DELIVERY OVERVIEW

During the 2021/2022 financial year, the projects listed below in **Table 5**, were implemented to improve the lives of the GTM community.

Table 5: Key Service	delivery initiatives 2021/22
Service	Activities
1. Water	 ✓ Operation and maintenance of water treatment works ✓ Maintenance of water distribution network including pumps ✓ Water tinkering in villages ✓ Quality control (laboratory services)
2. Sanitation	 ✓ Operation and maintenance of wastewater treatment works ✓ Sewer reticulation network ✓ Honey sucker services ✓ Quality control (laboratory services)
3. Electricity	All the projects were not completed by the end June 2022, and they had to be rolled-over to 2022/23 Financial Year
	 1.Electrification of Mavele phase 5 Village 213 2.Electrification of Winnie Mandela Village 618 3.Electrification of New Phepheni Village 29 4.Electrification of New Rita Village 30 5.Electrification of Senakwe Village 35 6.Installing 33KV voltage regulator on the 33kV Haenertsburg ring
	Project cannot be implemented due to insufficient budget caused by material price escalation because of the current economic climate. Voltage regulator is imported the price procurement price is linked to Rand/Dollar exchange. The price has increase significant making the project not feasibly.

Table 5: Key Service delive	ry initiatives 2021/22
Service	Activities
4. Roads and stormwater	 ✓ Upgrading from gravel to tar/paving including stormwater management systems ✓ Potholes repairs ✓ Blading and re-gravelling of dirt roads ✓ De-silting of stormwater drainage systems ✓ Projects under the 2021/22 FY Progress on projects implementation ✓ Upgrading of Mulati Access Road (64% in progress) ➤ Mmatapa to Leseka Access Road (100% completed) ➤ Paving of Moseanoka to Cell C Pharare Internal Streets in Ward 28 (45% in progress) ➤ Paving of Risaba, Mnisi, Shando, to Driving School in ward 5 (59% in progress) ➤ Paving of Main road from Nduna, Mandlakazi, Efrika, Zangoma, Mpemyisi to Jamba Cross Internal Street (in ward 13) and Nwamitwa Bridge via Nhlengeleti School to Taxi Rank, Clinic via Lwandlamoni School to Nwamitwa/Mandlakazi Road (in Ward 12) (73% in progress) ➤ Nelson Ramodike High School Access Road (100% completed) ➤ Upgrading of CODESA to Hani Street Paving (97% in progress)
5. Waste Management	 ✓ Waste Minimization ✓ Collection & Transportation ✓ Treatment and Disposal. ✓ Pollution control ✓ Management; Administration & Logistics

Service	Activities
6. Town Planning 7. Land, Property and Housing	 ✓ Process of formulation of the Land Use Scheme is currently underway. The service provider manage to complete 10 percent of the work till to date. ✓ The planning Tribunal convene every month to consider development application, which to date 8 meeting and 30 development applications are finalised. ✓ Minor development applications such as sub division and special consents are process through a Council delegated authority to the Town Planning Manager and to date a total of 112 application where approved. ✓ Furthermore the Municipality has opted to establish external Appeal Tribunal, which process is currently underway. ✓ The 2017 revised Spatial Development Framework is being implemented where possible, viz Densification policy, Nodal development etc. ✓ Whereas capital investment must be made available for implementation of Corridor Developments and public housing programmes as identified in the policy document. ✓ Number of RDP Housing Units completed - 21. ✓ Donated Housing Units completed - 08. ✓ Number of Housing Consumer Education conducted -11. ✓ No Land purchased during 2018/19 ✓ Tar Roads to Lenyenye cemetery is complete and a Tender for palisade fencing for both Lenyenye and Nkowankowa is advertised. ✓ Acquired funding for Township establishment of Tzaneen Ext 105. ✓ Number of Informal Settlements upgrading - 1 (Nkambako Village).
8. Library Services	 ✓ GTM libraries reached 80,645 users; ✓ 31,546 books were circulated and ✓ 47 special events and outreach projects were hosted
9. Cemeteries	✓ Maintained 9 cemeteries in 1 Nkowankowa, 2 for Lenyenye, 1 Haenertsburg and 5 in Tzaneen. The total number is 136 cemeteries
10. Parks	✓ The municipality maintained 18 parks with gardens

A summary of access to basic services is presented in **Table 6**:

Table 6: Percentage of Households with access to basic services					
	Service				
Financial Year	Electricity	Water	Sanitation	Waste collection	
2015/2016	94%	48.5%	13.6%	39%	
2016/2017	96%	16.3%	76.8%	41%	
2017/2018	99%	75.79%	98.3%	52%	
2018/2019	99.6	75.8	89.2	52%	
2019/20	99%	76%	89.2%	52%	
2020/21	99%	76%	89.2%	52%	

1.2. FINANCIAL HEALTH OVERVIEW

The Budget and Treasury Office manages the corporate financial affairs of the Municipality to ensure that the best possible services are rendered with the available funds. The Department provides strategic financial management and financial services to internal clients and is responsible for compiling the annual municipal budget and financial statements and managements reports, to safeguard the assets of the municipality and to ensure that accurate and reliable information is produced.

The strategic objectives of the Budget and Treasury Office are to:

To ensure sound and proper financial management processes and controls are implemented and maintained in accordance with the MFMA, GRAP, Municipal Property Rates Act and other related regulations in order to safeguard the assets of the municipality, to ensure effective and efficient use of resources of the municipality and to provide the management and other stakeholders with relevant, accurate and reliable information on a timely basis to enable users to make better decisions.

The main functions of the Budget and Treasury Office are as follows:

- ✓ Revenue Management billing of municipal services (e.g. refuse) and collection of revenue
- Budget Control and Reporting- financial reporting and budget preparations and monitoring
- ✓ Expenditure Management- creditors payments, cash and investment management
- ✓ Supply Chain Management- procurement of goods and services
- ✓ Asset Management- management of municipal properties
- ✓ Fleet Management effective and efficient municipal fleet management

FINANCIAL OVERVIEW

Financial Overview: Year 2021/2022				
R'000				
Details	Original budget (operating)	Adjusted budget	Actual	
Income:				
Grants	558 842 000	622 892 000	610 528 398	
Taxes, levies and tariffs	939 853 711	939 853 711	903 206 083	
Sub Total	1 498 695 711	1 562 745 711	1 513 734 481	
Fair value Adjustments				
Actuarial Gains/ Losses			681 083	
Total Revenue	1 498 695 711	1 562 745 711	1 514 415 564	
Less: Expenditure	1 326 938 794	1 334 748 884	1 451 530 971	
Net Total	171 756 917	227 996 827	62 884 592	
Operating Ratios				
Detail	%			
Employee Cost			23.00%	
Repairs and Maintenance			2.09%	
Finance Charges (Borrowing)			1.62%	

COMMENT ON OPERATING RATIOS: Employee cost is 23.00% of the total operating cost and is within the acceptable norm which is between 25% and 40%. Repairs and maintenance constitute 2.09% and is below the norm of 8%.

Total Capital Expenditure	R'000		
Detail	2020	2021	2022
Original Budget	142 484 850	130 738 034	130 598 950
Adjusted Budget	154 157 765	161 257 943	203 819 620
Actual	140 722 334	137 059 914	167 252 551
% of Budget implemented	91%	85%	82%

COMMENT ON CAPITAL EXPENDITURE:

During the financial year under review the original capital budget was adjusted to allow for an additional funding of R73 million, received. 82% of the capital budget was implemented.

FINANCIAL HEALTH STATUS

The municipality had total revenue of R1 514 415 564 in 2021/22 when compared to R1 562 745 711 in 2020/21.

This marked a decrease of R48 330 147 (3%) when compared to the 2021/22. The municipal revenue is categorized into internal and external sources. Total expenditure for the 2021/22 stood at R1 451 530 971 which illustrate a decrease of R116 782 087 (8%) when compared to R1 334 748 884 in 2020/21.

The distribution of expenditure is R333 971 121 (23%) for employee's related costs, R107 665 082 (7.42%) on general cost while councillors' remuneration.

stood at R27 714 998 (1.91%). It is further recommended that this section be read together with the Unaudited Annual Financial Statements.

The above information depicts a healthy financial status for the municipality.

1.5. ORGANISATIONALDEVELOPMENT OVERVIEW

GTM functioned with seven (07) main departments, namely; Chief Financial Officer, Department of Corporate Services, Department of Community Services, Department of Engineering services, Department of Planning and Economic Development and Department of Electrical Engineering. The Office of the Municipal Manager provided the overall monitoring and strategic support to all these departments. All the Senior Manger positions have been filled. The GTM had an approved organogram of 1446 posts. Of these 625/1446 (i.e. 43.2%) were filled as at 30th June 2022.

1.6. AUDITOR GENERAL REPORT: A TREND ANALYSIS

The audit opinion is still pending for the year under review. A trend analysis of the audit opinion over the last seven (07) years or so is indicated in the following table:

2015/16	2016/17	2017/18	2018/19	2019/20	2020/21	2021/22
Qualified	Qualified	Qualified	Qualified	Unqualified	Unqualified	Unqualified

The table above has a telling story. The performance of Municipality to achieve good audit report is dependent on a number of factors that include internal control systems namely, Budget, IDP, SDBIP and compliance to GRAP standard. The AGSA Report also determines the extent to which municipalities are delivering services in an efficient, effective, and economic manner. The Municipal has received the overall qualified audit opinion during, 2015/16, 2016/17, 2017/18,2018/19, financial year and Unqualified opinion in 2019/20,2020/21 and 2021/22 respectively.

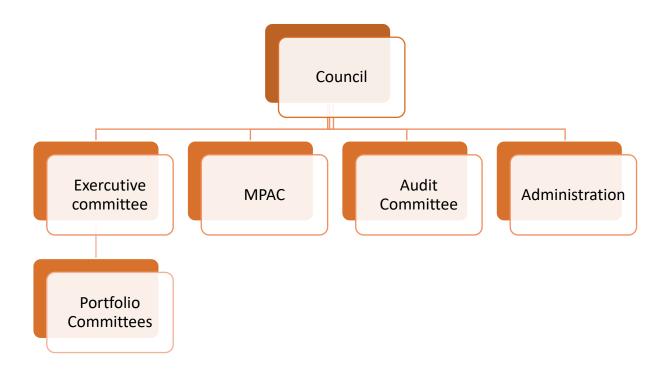
1.7. STATUTORY ANNUAL REPORT PROCESS

It is common cause that the development of this Annual Performance Report is guided by Section 46 of the Local Government: Municipal Systems Act (no.32 of 2000) read with Section 121 of the Local Government: Municipal Finance Management Act (no.56 of 2003) requiring every municipality to prepare an annual report for each financial year. All the material statutory processes requiring dealing with non-financial Performance Report within the prescribed legislative timelines were complied with. **See below table for actual dates:**

No.	Activity	Timeframe	Actual Dates (where applicable)	
1	Consideration of next financial year's Budget and IDP process plan. Except for the legislative content, the process plan should confirm in-year reporting formats to ensure that reporting and monitoring feeds seamlessly into the Annual Report process at the end of the Budget/IDP implementation period.	July	31/05/2021 IDP/Budget process adopted by Council)	
2	Implementation and monitoring of approved Budget and IDP commences (In-year financial reporting).			
3	Finalise 4th quarter Report for previous financial year			
4	Submits draft Annual Report to Internal Audit and Auditor-General			
5	Annual Performance Report as submitted to Auditor General to be provided as input to the IDP Analysis Phase	October	31/10/2021	
6	Auditor General audits draft Annual Performance Report including consolidated Annual Financial Statements and Performance data	Cantanahan		
7	Municipalities receive and start to address the Auditor General findings.	September – October	31/10/2021	
8	Commencement of draft Budget/IDP finalization for next final year. Annual and Oversight Reports to be used as input			
9	Receive management letter and provide final comments on findings	March	Unqualified	
10	Auditor-General submit audit opinion.	March		
11	Mayor tables Annual Report and audited Financial Statements to Council complete with the Auditor- General's Report	January	31 January	
12	Audited Annual Report is made public and representation is invited	February.	February	
13	Oversight Committee assesses Annual Report	February		

14	Council adopts Oversight report.		31 March
15	Council table next financial year Budget/IDP and invite public representation.	March	
16	Oversight report is made public.	April	April

CHAPTER 2 – GOVERNANCE



The above are the Key GTM's governance structure. They enabled the municipal Council and especially the Mayor as envisaged in s52 of the MFMA (NO.56 OF 2003) to provide political guidance over fiscal and general governance affairs of the GTM. The Audit Committee provides opinions and recommendations in Performance, Financial processes, and Annual and Oversight reports. The GTM's Audit Committee comprises independent experts in various fields. MPAC which plays an oversight role of council was also established in terms of MSA, 1998.

COMPONENT A: POLITICAL AND ADMINISTRATIVE GOVERNANCE

The Municipal Structures Act defines a Municipality amongst other as a structure with political office bearers and administration components; a geographic area; and the community of the Municipality. The Municipality consists of a municipal institution (political and administrative structures), and the people who live in the local area.

2.1 POLITICAL GOVERNANCE

POLITICAL STRUCTURE

FUNCTION:

Mayor: Mr. G. Molapisane



The Mayor provides political guidance, monitors and oversees the exercise of responsibilities assigned to the Municipal Manager (accounting officer) without interfering in the exercise of those responsibilities. Take the reasonable steps to ensure that the Municipality performs its constitutional and statutory functions within the limits of the Municipality's approved budget.

Speaker: Ms. S Tiba



The Speaker presides over meetings of the Council, perform the duties and exercises the powers delegated in terms of Section 59 of the Municipal System Act. Ensures that the Council meets at least quarterly, maintains order during meetings. Ensures compliance in the Council and Council Committees with the Code of Conduct set out in Schedule 1 of the Municipal System Act and ensures that Council meetings are conducted in accordance with the rules and orders of Council.

Chief Whip: Mr. G Malatji



The Chief Whip ensures that the strategic direction adopted by the Municipality is in line with the mandate and policy directives of the ruling party. Discusses with the Office of the Speaker the order of the Council. Arranges caucus for the EXCO and Council meetings. Receives and considers applications for leave of absence by Councillors for caucus meetings. Ensures that majority party Councillors submit their programmes to the office of the Speaker and of the Chief Whip for monitoring purposes. Provides political support to the Committee Chairs, to carry out Party political functions in Committees.

Executive ('AMMITTAN

- 1. Molapisane G(Mayor) (Chairperson)
- 2.Maunatlala T (Councillor)
- 3.Makwala M (Councillor)
- 4.Rakganya C (Councillor)
- 5. Shingange M (Councillor)
- 6.Ramothwala C (Councillor)
- 7.Mmola M (Councillor)
- 8.Mabuza R (Councillor)
- 9.Letsoalo C (Councillor)
- 10.Pohl r (Councillor)

The Executive Committee consists of 10 members, which is chaired by the Mayor. 7 members of the Committee are Heads of Portfolios reporting to the Portfolio Committees chaired by non-executive chairpersons. The Mayor, Speaker, Chief Whip, MPAC Chairperson and four other Councillors, who are also part of EXCO, are fulltime Councillors. Council established a Municipal Oversight Committee consisting of non-executive members of Council.

Functions and powers: The Executive Committee

- ✓ The principal Committee of the Municipal Council which receives reports from other committees of the Council and forward these reports together with recommendations to Council when it cannot dispose of the matter in terms of its delegated powers;
- ✓ Identifies the needs of the municipality;
- ✓ Review and evaluate those needs in order of priority;
- ✓ Recommend strategies, programmes and services to address priority needs through the IDP and revenue estimates and expenditure;
- ✓ Identify key performance indicators (KPI) which are specific to the Municipality and common to local government in general;
- ✓ Evaluate progress against KPI;
- ✓ Review the performance of the Municipality in order to improve the economic efficiency and effectiveness, efficiency of credit control, revenue and debt collection services and implementation of municipal by-laws

The Role Of Section 79/80 Committees

Members of Executive Committee serves as the chairpersons of various portfolio committees. The role of S79/80 committees is to play an oversight on behalf of council.

The following committees are in place:

- 1. Executive Committee
- 2. Budget and Treasury Portfolio Committee
- 3. Corporate Governance and Shared Services Portfolio Committees
- 4. Infrastructure Portfolio Committee

5.	Planning and Economic Development Portfolio Committee
6.	Health, Environment and Social Development Committee
7.	Sports, Arts and Culture Portfolio Committee
8.	Public Transport Portfolio Committee
9.	Municipal Public Account Committee (MPAC)
10.	Audit Committee

Councilors

Greater Tzaneen Municipality has 69 Councillors, 35 Ward Councillors who are directly elected and 10 proportional representation Councillors. The ANC has 51 seats, the DA 5 seats; EFF 9 seats, AFP, VF*,IND and APC each have a seat. The ANC represents 32 of the 35 wards, DA represent 2 and IND represent 1.

WARD	WARD COUNCILLOR	GENDER	PARTY
Ward 1	Cllr Maunatlala N	Male	ANC
Ward 2	Cllr Manyama E	Male	ANC
Ward 3	Cllr Malatji H	Male	ANC
Ward 4	Cllr Mahlawule S	Male	ANC
Ward 5	Cllr Shingange M	Male	ANC
Ward 6	Cllr Ngomani M	Male	ANC
Ward 7	Cllr Mametja P	Male	ANC
Ward 8	Cllr Monyela E	Male	ANC
Ward 9	Cllr Maenetja-Makamu	Female	ANC
Ward 10	Cllr Baloyi M	Female	ANC

Ward 11	Cllr Mohale L	Male	ANC
Ward 12	Cllr Risiva I	Male	ANC
Ward 13	Cllr Ngobeni E	Male	ANC
Ward 14	Cllr Pohl R	Female	DA
Ward 15	Cllr Dreyer C	Female	DA
Ward 16	Cllr Stoltz C	Male	ANC
Ward 17	Cllr Masinge L	Male	ANC
Ward 18	Cllr Mukansi N	Male	ANC
Ward 19	Cllr Matiane S	Female	ANC
Ward 20	Cllr Phiri T	Female	ANC
Ward 21	Cllr Mathevula C	Male	ANC
Ward 22	Cllr Lepulane T	Male	ANC
Ward 23	Cllr Ndlovu K	Male	ANC

Ward 24	Cllr Mayimele M	Male	ANC
Ward 25	Cllr Mashele B	Male	ANC
Ward 26	Cllr Shihangule T	Male	ANC
Ward 27	Cllr Makhubele G	Male	ANC
Ward 28	Cllr Nkhwashu G	Male	ANC
Ward 29	Cllr Maake W	Male	ANC
Ward 30	Cllr Mawasha M	Male	ANC
Ward 31	Cllr Mabitsele C	Male	ANC
Ward 32	Cllr Nkuna T	Male	ANC
Ward 33	Cllr Mokoena J	Male	ANC
Ward 34	Cllr Ralepelle E	Male	ANC
Ward 35	Cllr Ratopola N	Female	ANC

PROPOTIONAL REPRESENTATIVE COUNCILLORS COUNCILLOR **GENDER PARTY** ANC Cllr Mangena M Male 1 Cllr Morwatshehla M ANC 2 Female 3 Cllr Mkhabela D Male ANC Cllr Ntimbane E Male ANC 4 5 Cllr Ramoshaba B Female ANC ANC 6 Cllr Ngobeni T Male ANC Cllr Mashele J Female Cllr Kgamedi M ANC Female 8 Cllr Sejaphala D Female ANC 9 10 Cllr Makgoba M Male ANC Cllr Ratopola J EEF 11 Female

12	Cllr Malatji S	Male	EFF
13	Cllr Mathole S	Female	EFF
14	Cllr Lefuphana R	Male	EFF
15	Cllr Shingange M	Female	EEF
16	Cllr Thobejane S	Male	EEF
17	Cllr Shokane M	Female	EFF
18	Cllr Ramathoka C	Male	EFF
19	Cllr Ramalepe L	Male	DA
20	Cllr Mohonone N	Male	DA
21	Cllr Bredenkamp	Female	DA
22	Cllr Shaai R	Male	AFP
23	Cllr Moss A	Male	AF+
24	Cllr Mabunda C	Male	APC

Political Decision Making

The Council of the GTM has during the period under review, complied with the requirements of the Municipal Structures ACT, 1998 by ensuring that various council committees are set, functional and effective. The Council is ultimate decision-making body. Decisions of Council were taken in compliance to the applicable law of the Republic of South Africa. 100% of the decisions taken by the Council for the year under review were implemented.

Audit Committee listed below served from 1st July 2021 to 30 April 2022

- S.A.B Ngobeni (Chairperson)
- J.M Mabuza (Member)
- N.T Mabunda (Member)
- J.M Mofokeng (Member)
- N.S Hoaean (Member)

The Audit Committee Members listed below served from 01 May 2022 to date.

- Ms Ramutsheli M.P(Chairperson)
- Ms Malumbete-Baloyi LPV (Member)
- Mr Mpjane JN (Member)
- Mr. Mosupa KJ (Member)
- Mr Khosa MW (Member)

The Audit Committee advise Council, Accounting Officer, GTEDA Board and Management staff of GTM and GTEDA on matters relating to:

- Internal financial control and internal audits
- Risk management
- Accounting policies
- The adequacy, reliability and accuracy of financial reporting and information
- Performance management
- Effective governance
- Compliance with applicable legislation
- Performance evaluation and
- Other issues referred to it by the municipality or the municipal entity.

The Audit Committee also reviewed the Annual Financial Statements to provide Council and the Board with an authoritative and credible view of the financial position of the municipality and the municipal entity.

2.2 ADMINISTRATIVE GOVERNANCE

The Municipal Manager is the Accounting Officer of the Municipality for the purpose of the MFMA and must provide guidance on compliance with this Act to political structures, political office bearers, and officials of the Municipality and any entity under the sole or shared control of the Municipality. GTM had 7 directorates during 2021/22 being:

- Office of the Municipal Manager
- Office of the Budget and Treasury
- Corporate Services
- Community Services
- Electrical Engineering
- Engineering Services
- Planning and Economic Development

The top administrative structure is presented below:



TOP ADMINISTRATIVE STRUCTURE
TIER 1
MUNICIPAL MANAGER
Mr. D Mhangwana (1 April 2022)



Accounting Officer, also managing, Integrated Development Planning, Performance Management, Disaster Management, Internal Audit and Risk Management.



TIERS 2 AND 3

CHIEF FINANCIAL OFFICER
Ms. P Makhubela

Manages Revenue, Expenditure, Supply Chain, Financial Services (budget and reporting), Assets, Fleet and Stores.



DIRECTOR: COMMUNITY SERVICESMr. A Nkuna

Manages Environmental Health, cleaning services, waste removal, licensing and testing, law enforcement, parks, cemeteries, recreational facilities, libraries and sports, art and culture



DIRECTOR: ELECTRICAL ENGINEERING
Mr. MS Lelope (Contract Ended 31 March 2022)

Manages Electricity service provision and infrastructure maintenance in service area



DIRECTOR: PLANNING & ECONOMIC
DEVELOPMENT
Mr. B Mathebula

Manages Town Planning, Housing, Land development, Local Economic Development and tourism



DIRECTOR: CORPORATE SERVICESMr. W Shibamba (Contract Ended 30 April 2022)

Manages Legal services, Human Resource, Public Participation, Communication, Administration and Record Management, Marketing, IT and Special Programmes



DIRECTOR: ENGINEERING SERVICESMr. CW Molokomme

Manages Water, Sanitation, Roads and storm water service provision and maintenance, fleet and municipal buildings.

COMPONENT B: INTERGOVERNMENTAL RELATIONS

2.3 INTERGOVERNMENTAL RELATIONS

Greater Tzaneen Municipality participates in a number of national fora which enhance management practices for quality service. These include:

- SALGA Forums
- Provincial Forums
- District Forums
- Back to Basics Forum

The Municipality has on entity called Greater Tzaneen Economic Development Agency (GTEDA). The agency has a board which is the decision-making body. The board report the activities of the agency to Council. The agency has a Acting Chief Executive Officer who attends to its day to day affairs.

COMPONENT C: PUBLIC ACCOUNTABILITY AND PARTICIPATION

Community participation is encouraged in the developmental planning, service delivery and council decisions, through the following processes.

• Administrative structures: The wards have been clustered into 4 groups with officials allocated to support community participation in each cluster.

- Political structures: Full time councillors are deployed to the clusters in order to act as support and monitoring structures to ward and PR councillors
 on political issues.
- Community structures: Establishment of ward committee were done through consultation with stakeholders. Sub committees of ward committees were established in line with specific portfolios set up in the committees. Cluster for have been established to enhance community participation and cooperation of various wards in resolution of challenges.

• Communication with the communities through:

- Community Development Leaders
- Ward Committee Meetings
- Road shows
- Petitions
- Public hearings
- Consultative meetings
- IDP representative forums

2.4 PUBLIC MEETINGS

The ward committees serve as the primary link between the municipality and the community. Purpose of ward committee is to enhance participatory democracy (Section 72(3) of the structures Act). The ward committees hold meetings on monthly basis and through clusters submit consolidated reports to Council on a quarterly basis. Challenges do exist with the convening of community feedback and cluster meetings. Not every ward has had community feedback meetings as expected. Critical role players are sometimes not available to attend cluster forum which leads to such meetings to be cancelled or postponed.

However, there has been a noticeable improvement in ward committees holding monthly meetings as per establishment notice.

- Monthly report written and monthly activities of ward committees are outlined to Council through departmental reports
- Ward committees participated in:

- o IDP public hearing meetings
- Portfolios activities
- Capacity building workshop

The table below gives detailed information regarding some of the public participation meetings that were held:

WARD NO	DATE	VENUE	PROGRESS
02	24/04/2022	Mawa Pay Point	Done
04	24/04/2022	Nyavana Tribal Authority	Done
05	24/04/2022	Evangelican Presbetarian Church	Done
06	24/04/2022	Sevengwana High School	Miscommunication between Councilors and Office

07	24/04/2022	Mothomeng Primary School	Done
13	23/04/2022	Dynamos Sportsfield	Done
16	24/04/2022	Thabeng Primary School	Done
17	24/04/2022	Charles Mathonsi School	Poor attendance
18	24/04/2022	Nkomanini	Done

19	24/04/2022	Nkowankowa Community Hall	Done
22	23/04/2022	Mafarana Combine School Molabosane High school	Done
23	23/04/2022	Tito Mboweni Primary School	Done
25	24/04/2022	Professor School	Done
26	24/04/2022	Rhulani Primary School	Poor attendance

27	24/04/2022	Bokgaga High School	Done
32	23/04/2022	Kwelobohloko Dropping Centre	Done
33	24/04/2022	Bokgaga Tribal Authority	Disrupted
34	24/04/2022	Lesedi Thusong Center	Done
35	24/04/2022	Semana Primary school	Poor attendance

2.4 IDP PARTICIPATION AND ALIGNMENT

The IDP is reviewed annually and in-house. The 2022/23 revised IDP was approved by council on the 25^{th of} May 2022 in the council chamber. IDP is reviewed in line with required standard and template and is aligned to the budget. The IDP Process Plan is developed and approved by council as the road map for the review of the IDP and Budget. The IDP Steering Committee is responsible for the review of the IDP/Budget. The draft IDP/Budget is tabled before the council for public participation process to unfold for the purpose of community accessibility and inputs. The IDP representative forum where all stakeholders are represented is also conducted to interrogate the IDP document. All inputs and comments are consolidated, and the report is developed based on inputs. The process of prioritization takes place taking in to account the available resources and capacity of the municipality.

2.5 IDP PARTICIPATION AND ALIGNMENT

Table 14: IDP participation and alignment criteria				
Criteria	Yes/no			
Does the Municipality have impact, outcome, input and output indicators?	Yes			
Does the IDP have priorities, objectives, KPIs, development strategies?	Yes			
Does the IDP have multi-year targets?	Yes			
Are the above aligned and can they calculate into a score?	Yes			
Does the budget align directly to the KPIs in the strategic plan?	No			
Do the IDP KPIs align to that of the Senior Managers?	Yes			
Do the IDP KPIs lead to functional area KPIs as per the SDBIP?	Yes			
Do the IDP KPIS align with the provincial KPIs on the 12 Outcomes?	Yes			
Were the indicators communicated to the public?	Yes			
Were the four quarter aligned reports submitted within the stipulated timeframes?	No			

Although the 2022/23 IDP and Budget were aligned during approval on the 25^{th of} May 2022, circumstances surrounding the applications for Loans to fund the capital projects changed. The receipt of an MIG bonus and the subsequent roll-over projects required an adjustment to the IDP and Budget to be made.

COMPONENT D: CORPORATE GOVERNANCE

2.6 RISK MANAGEMENT

The municipality must implement and maintain effective, efficient and transparent systems of risk management and internal control. The top eight risks are presented in **Table 15**.

No.	Action Owner	Risk Description	Residual Risk Exposure	Mitigation Measures	Risk Owner
1	Director Engineering Services, Electrical	Inadequate Provision of basic services	High	Approve and implement draft maintenance plan. Renewal and continuous maintenance of existing infrastructure. Acquire funding to upgrade water treatment plants. Develop investment plan informed by the master plan.	MM

				Develop and approve maintenance plan informed by the master plan. Recapitalise electrical network;	
2	Directors PED, EESD, ESD, CSD	High unemployment rate amongst young people (48%).	High	Revitalize by providing services to the industries within the municipality to create an environment for job opportunities for the communities,	MM
3	CFO/Directors: PED/EESD/CSD/ESD	Inadequate measures to ensure maximum revenue collection. (Inadequate cash flow management to cover operational needs)	High	Ensure that all consumers, rate payers and own properties are billed in relation to services rendered. Develop revenue enhancement strategy. Appoint a service provider for debt collection.	MM

4	Directors	Inaccurate performance reporting	High	Develop a training program to sensitize the KPI's owners about the KPI's.	MM
5	Directors	Vulnerability to fraud and corruption	High	Develop fraud risk register. Conduct awareness campaigns. Investigate queries to be addressed as and when received from hotlines.	Directors
6	CFO	Loss of municipal infrastructure (increasing theft of infrastructure)	High	Investigations to be thoroughly conducted on reported cases of theft and also report the matter to police. Installation of CCTV cameras at the main building and other areas.	MM
7	PED Director (for championing the project)	Poor Contract management in relation to land availability agreements	High	Monitor and implement the contracts Establish a steering committee constituting of all department which will meet on monthly basis.	MM

8	CFO	Non-compliance with SCM policy and regulations which leads to poor contract management	High	Coordinate the development of contracts or service level agreement to include SCM, Legal Services and Project Management. Develop contract register. Notify user department in writing prior to lapse of the contract.	MM
				, , ,	
				Approval of all variation orders by Council which is in line with legislation.	

Quarterly progress reports, based on the strategic and operational risk registers were submitted to the Risk Committee, Audit Committee and Council.

2.7 ANTI-CORRUPTION AND FRAUD

The municipality has established anti-corruption committee to strengthen and enhance the anti-corruption capacity and coordinate the implementation of anti-corruption strategy. The committee will perform the following duties,

- a) To oversee the Municipal approach to fraud prevention, detection strategies and response to fraud and corruption incidents reported by employees or external parties.
- b) Ensure that the fight against corruption is fully coordinated and integrated, with synergies between the elements of prevention, detection, investigation, prosecution, and monitoring in all municipal departments.
- c) Advice the municipality in all fraud and corruption related matters.
- d) Establish a system for information collection, coordination, dissemination including management.
- e) Make recommendations to the Council as per National anti-corruption strategy.

During 2021/22 GTM implemented an anti-corruption hotline, whereby all fraud and corruption related activities can be reported. The table below presents the cases of fraud and corruption addressed during the 2021/22 financial year:

Type of offence	Date reported	Investigation conducted (yes/no)	Intervention / Sanction	Financial loss incurred by Council	Repeated offence (yes/no)
Illegal use of municipal vehicle Malicious damage to property and gross dereliction, driving municipal vehicle under the influence of alcohol, unauthorized possession of municipal vehicle, misappropriation and misuse of municipal vehicle/property	21/07/2020 and 27 th October 2021 and 23 November 2021	Yes	Investigation report currently compiled with new allegations reported on the 27th of October 2021. Official given 48 hours' notice of intention to suspend on the 29th November 2021 in order for him to advance reasons why he should not be placed on precautionary suspension	Yes	various

Table 16: Cases of f	raud and corruption	for 2021/22			
Type of offence	Date reported	Investigation conducted (yes/no)	Intervention / Sanction	Financial loss incurred by Council	Repeated offence (yes/no)
			precautionary suspension as of the 10 ^{th of} December 2021		
			The precautionary was extended on the 4th of March 2022 with further 3 months pending finalization of the investigations.		
			Hearing scheduled for 11 April 2022 hearing could not be held due to unavailability of the parties.		
			Hearing scheduled for the 2 ^{nd of} September 2022		

Table 16: Cases of fraud and corruption for 2021/22						
Type of offence	Date reported	Investigation conducted (yes/no)	Intervention / Sanction	Financial loss incurred by Council	Repeated offence (yes/no)	
Corruption, Bribery, extortion, bringing the image of the municipality into disrepute. New allegations having emerged wherein traffic fines were not deposited into the municipal account and cancelling tickets in exchange for money	22/12/2021	yes	Under investigation Official collected money amounting to R30 000 from a member of the public in exchange for employment. Official given notice of intention to suspend on the 22nd of December 2021, employee responded to the notice on the 23rd of December 2021, employer to respond within 7 working days from the 23rd of Dec 2021. Employee placed on presuspension from the 13h January 2022	yes		

Table 16: Cases of fraud and corruption for 2021/22						
Type of offence	Date reported	Investigation conducted (yes/no)	Intervention / Sanction	Financial loss incurred by Council	Repeated offence (yes/no)	
			The matter is still under investigations with a possibility of extension of pre suspension as new allegations emerged in the course of the investigation.			
			the official's pre-suspension was extended with further three (3) months as of the 12 ^{th of} April 2022 pending the conclusion of investigation report and service of charges. employee was reinstated and utilized in another capacity at Nkowankowa testing station pending finalization of the Disciplinary enquiry.			

Table 16: Cases of fraud and corruption for 2021/22							
Type of offence	Date reported	Investigation conducted (yes/no)	Intervention / Sanction	Financial loss incurred by Council	Repeated offence (yes/no)		

2.8 SUPPLY CHAIN MANAGEMENT

The Constitution, MFMA Chapter 11, SCM Regulations 2011, PPPFA as incorporated by BBBBEEA 2011 and relevant Treasury practice notes and circulars as set out, are used by the municipality to comply with the prescripts. They all contribute to the successful procurement of goods and services and minimize the opportunities for fraud and corruption. In the financial year 2021/22 Council revised and approved the SCM Policy as required during the budget process.

2.9 BY-LAWS

During the 2021/2022 Financial Year the By-Laws mentioned below were introduced.

The Municipality introduced 15 By-Laws:

No.	Name
1.	Control Of advertising And Signage By-Law

2.	Traffic By Law
3.	Drainage By-Law
4.	Electrical By-Law
5.	Keeping Of Animals By-Law
6.	Street Trading By-Law
7.	Parking By-Law
8.	Credit Control and Debt Collection By-Law
9.	Health By –Law For Pre-School Institutions
10.	Cemetery By-Law
11.	Property Rates and Taxes By-Law
12.	Nuisance By-Law

13.	Refuse Removal- Refuse Dump Solid Waste Disposal By-Law			
14.	Liquor Trading Hours By-Law			
15.	Dog Licence By-Law			

These by-Laws have been gazetted and are now effective. Section 156(3) of the Constitution of the Republic of South Africa Act 108 of 1996 which gives the Municipality the authority to make and administer by- laws for the effective administration of matters which it has the right to administer. Further, the Municipal Systems Act (Act 32 of 2000) Sec. 11 (3) (m) provides municipal community within the terms of the legislation.

2.9 WEBSITES.

The municipal website remains one of the tools for communication with community members and key stakeholders. As of 30th June 2022, the following are some of the information published on the municipal website:

- Final Annual Report 2020/21.
 Final IDP/Budget 2021/22.
- Final/Adjusted/Quarterly SDBIP 2021/22.
- Monthly Budget Report Statements (s71);
- Senior Managers Performance Agreements.

Tenders. etc.

2.11 PUBLIC SATISFACTION ON MUNICIPAL SERVICES

Compliant books have been placed in various Municipal Offices for clients to register their service complaints or suggestions. Ward Councillors convene public meetings where service delivery matters are discussed, and feedback given. Premier and Presidential Hotlines are used by residents to raise complaints or dissatisfactions about services. The Municipality attends to such complaints and give feedback to the concerned parties.



CHAPTER 3 – SERVICE DELIVERY PERFORMANCE (PERFORMANCE REPORT PART I)

CHAPTER 3: SERVICE DELIVERY PERFORMANCE

3.1 WATER AND WASTEWATER (SANITATION) PROVISION

Mopani District Municipality is the Water Service Authority whilst the local municipality is the Water Service Provider as per agreement signed between the two entities. It is the responsibility of the district municipality to implement all major infrastructure projects related to sanitation provisioning. GTM is responsible for operation and maintenance of Tzaneen Wastewater Treatment Plant and the associated network. The municipality is also responsible for the maintenance of sewer reticulation network in Nkowankowa, Lenyenye and Haenertzburg. Letsitele does not have water-borne sewer reticulation systems and are therefore serviced through septic tanks, which are drained using the municipality's honey suckers.

Level of access		2020/21		2021/22		
	No of Households	% of Total	No of Households	% of Total		
Flush toilet (connected to sewerage)	14 504	13.3	14 504	13.3		
Flush toilet (with septic tank)	284	0.3	284	0.3		
Chemical Toilet	0	0	0	0		
Ventilated Pit Toilet	92 302	84.7	92 302	84.7		
Other Toilet below minimum level	0	0	0	0		
No toilet provision	1 836	1.7	1 836	1.7		
Total Households	108 926	100%	108 926	100%		

3.2 ELECTRICITY

Basic Service	2020/21 backlogs	2021/22 planned interventions	Actual Performance	Comment
Electricity	914	1503	589	The completion of the projects was delayed by the temporal ceasing of the procurement process by national treasury. Shortage of approved electricity meters from suppliers across the country. Late approval of Electrical Network Single line diagram by Eskom. The appointment of contractors has since been finalized project have moved to construction stage (New Rita, New Phepheni & Senakwe). Also busy with booking of outages to energize (Winnie Mandela & Mavele)

3.3 WASTE MANAGEMENT

Basic Service	2020/21 backlogs	2021/22 planned interventions	Actual Performance	Comment
Waste	0	8 695	8 695	None

3.4 HOUSING

Basic Service	2020/21 backlogs	2021/22 planned interventions	Actual Performance	Comment
Housing		165 RDP houses	32 Units completed. 30 Roof & Finishes	Coghsta has enrolled the outstanding units and the project has been resumed.

Housing is the competency of the Department of Cooperative Governance, Human Settlement and Traditional Affairs (COGHSTA)

3.5 FREE BASIC SERVICES AND INDIGENT SUPPORT

Basic Service	2019/20backlogs	2020/21 planned interventions	Actual Performance	Comment
Free Basic Electricity		26 141	24 134.67	New applications listed, awaiting validation of new applications 2020/2021 and 2021/2022

COMPONENT E: ROAD AND TRANSPORT

3.6 ROADS, STORM WATER DRAINNAGE AND TRANSPORT

Greater Tzaneen Municipality Road network consist of 3 091 km of which 269 km is paved (asphalt and single seals) and 2 822 km is unpaved (gravel, earth) as indicated in the Roads Master Plan. GTM is responsible for providing and maintaining local roads as stated in Schedule 5B of the Constitution of the Republic of South Africa while there are roads assigned to the District, Province and National spheres of government. Roads maintenance services includes maintenance of gravel roads, tarred roads patching and maintenance of storm water drainage systems. During 2021/22 financial year, the municipality was able to construct 11.6km length of tarred/paved roads which some were implemented in multiple financial years.

Detailed report is presented in Chapter 4 under the SDBIP performance report.

Service	2020/21 backlogs	2021/22 planned interventions		Actual Performance	Comment
Roads	2822km	13.3km	Seven (7) of the roads projects that were under construction during the financial year 2021/22, majority of them will be being implemented on multi-year basis (will continue in the financial year 2022/23)	11.6 km	Only Matapa to Leseka and Nelson Ramodike Roads were completed

COMPONENT D: PLANNING AND DEVELOPMENT

3.7 PLANNING

The GTM through Planning and Economic Development (PED) is responsible for overall planning and land use management within the municipal jurisdiction.

3.8 LOCAL ECONOMIC DEVELOPMENT

Promoting local economic development is a material function and object of the GTM according to the directive from the provisions of s152 (c) of the Constitution (RSA, 1996)

KEY PERFORMANCE AREA	DISCRIPTION OF PROJECTS	NO. OF TARGETS	ACHIEVED	NOT ACHIEVED	EVALUATION PER KPA
LED	Agri Expo	1	1	0	None

COMPONENT E: COMMUNITY & SOCIAL SERVICES

No planned intervention for the period reporting

3.9 LIBRARIES, ARCHIVES, MJSEUMS, GALLARIES, COMMUNITY FACILITIES AND OTHER

SERVICE	2020/21 backlogs	2021/22 planned interventions	Actual Performance	Comments
Libraries	1	1	0	The Department of Sport, Arts and Culture is building a new library for the GTM in Runnymede.
Community halls	0	0	0	None

3.11. CHILD CARE, AGED CARE & SOCIAL PROGRAMMES

The Municipality implemented the following Special Programmes / initiatives in the 2021/22 financial year:

Indicator	Planned 2021/22 interventions	Actual Progress
No. of HIV/AIDS initiatives	8	8
No. of Youth development initiatives	12	12
No. of Children initiatives	6	6
No. Disable people initiatives	10	10
No. of Elderly Programmes	6	6
No. Gender Support Programmes	7	7

COMPONENT F: ENVIRONMENTAL PROTECTION

3.12. POLLUTION CONTROL

The municipality conducts environmental monitoring and compliance enforcement. A certain portion of the municipality forms part of the K2C biosphere, we have environmental management planning tools.

COMPONENT G: HEALTH

3.13. CLINICS AND AMBULANCE SERVICES

There are clinics 35 and 3 hospitals in the municipality. All focus groups are either affected or infected by the pandemic of HIV/AIDS. The youth, children, disabled, and women are more vulnerable to HIV/AIDS. Many families are headed by children orphaned due to HIV/AIDS. The elderly are bound to fend for the orphans left by their parents due to HIV/AIDS. High rape cases targeting women and disabled women is a serious concern. The Emergency Medical Services function remains with the Mopani District Municipality.

3.14 HEALTH INSPECTION

Greater Tzaneen Municipality discharges its mandate with regard to environmental management through the monitoring of air quality, biodiversity and heritage resources management, handling of human remains, environmental impact management and compliance monitoring. We continue to render some aspects of Municipal Health Service pending the finalisation of the transfer agreement of the function to Mopani District Municipality.

COMPONENT H: SAFETY AND SECURITY

3.15. SAFETY AND SECURITY

The GTM Safety and Security section provides safety measures for Councillors, Employees, Customers and Communities in the jurisdiction of the Greater Tzaneen Municipality. This is done by providing Physical Security, Cash In Transit (CIT) services, Access Control, Surveillance Cameras and Alarm Systems. The Safety and Security section also serves as liaison between communities and the South African Police Services (SAPS) in social crime prevention initiatives. The division also assists with the Victim Empowerment Programme together with the Justice and Crime Prevention Cluster departments.

63

COMPONENT I: SPORTS AND RECREATION

3.16. SPORTS AND RECREATION

COMPONENT J: CORPORATE POLICY OFFICES AND OTHER SERVICES

3.17. FINANCIAL SERVICES

The Budget and Treasury Department is responsible for the financials of the municipality.

3.18. HUMAN RESOURCES SERVICES

GTM functioned with seven (07) main departments, namely; Budget and Treasury Office, Corporate Services, Community Services, Engineering Services, Electrical Engineering Services and Planning and Economic Development. The Office of the Municipal Manager provided the overall monitoring and strategic support to all these departments. All the senior Manager positions are filled. The GTM had an approved organogram of 1446 posts. Of these 627/1446 (i.e. 43%) were filled as at 30th June 2022.

3.19. INFORMATION AND COMMUNICATION TECHNOLOGY (ICT)

The Information Technology (IT) Division is responsible for the management of ICT Services in the Greater Tzaneen Municipality under the Corporate Services Department. Major roles of IT Division are to:

- Align IT with Services with the GTM's Business Objectives.
- Foster compliance with IT Standards, Frameworks, best practices and other related legislations and requirements.
- Manage Enterprise-wide IT Risks and deliver services in accordance with Council's business requirements.

COMPONENT K: CUMULATIVE 2021/22 FOURTH QUARTER PERFORMANCE REPORT

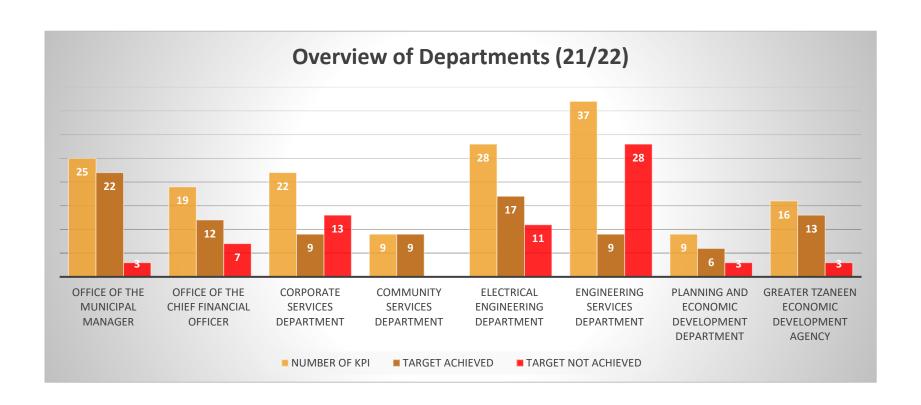
The table serves as an executive Summary of the Performance Report of the non- financial information has contained in the Service Delivery and Budget Implementation Plan (SDBIP) in line with the MFMA Circular 63 of the National Treasury (2012)

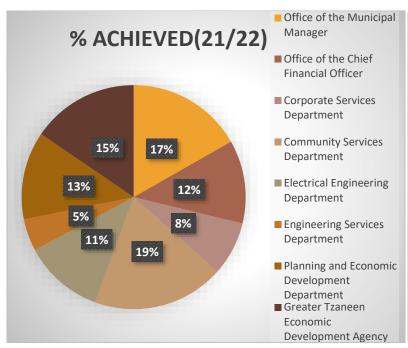
CHAPTER 4 - ORGANISATIONAL DEVELOPMENT & PERFORMANCE MANAGEMENT

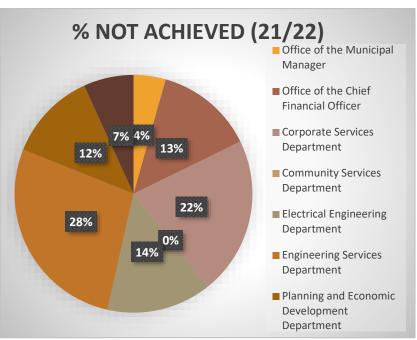
The organizational development function aims to develop and review organizational structure annually, in terms of section 66 of Municipal System Act 2000, coordinate the development of job descriptions/profiles, and conduct job evaluation using a prescribed TASK software. Greater Tzaneen Municipality, jointly with SALGA is conducting job evaluation process for equal pay of equal work. And this is a multi-year process which involves other municipalities and is anticipated to be complete by 2022. The organizational structure was minimally reviewed in 2021/22. It is however acknowledged that a thorough review will have to be undertaken using the services of independent expert to arrive at an objective Organizational structure.

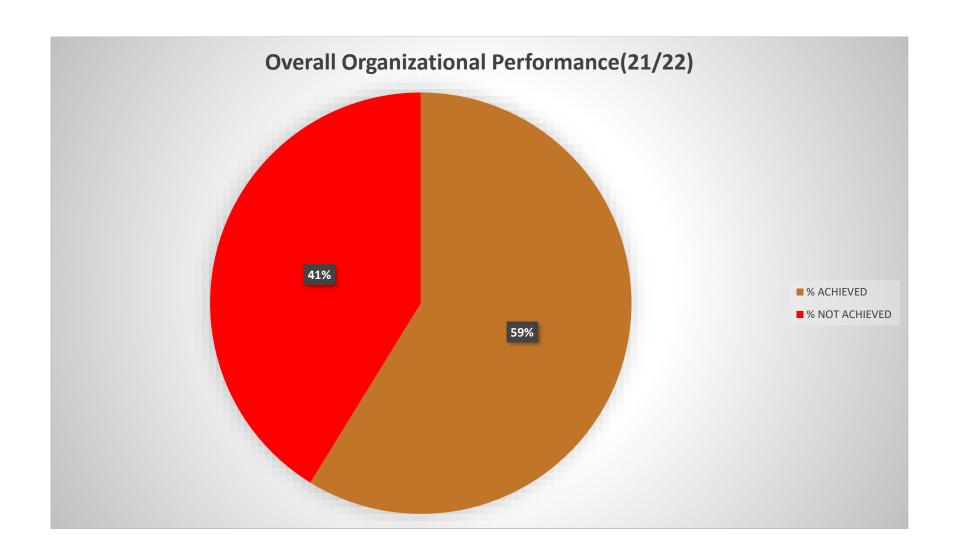
A SUMMARY OF ANNUAL PERFORMANCE 2021/22 FY

DEPARTMENTS	NUMBER OF KPI	TARGET ACHIEVED	% ACHIEVED	TARGET NOT ACHIEVED	% NOT ACHIEVED
Office of the Municipal Manager	25	22	88%	3	12%
Office of the Chief Financial Officer	19	12	63%	7	37%
Corporate Services Department	22	9	41%	13	59%
Community Services Department	9	9	100%	0	0%
Electrical Engineering Department	28	17	61%	11	39%
Engineering Services Department	37	9	24%	28	76%
Planning and Economic Development Department	9	6	67%	3	33%
Greater Tzaneen Economic Development Agency	16	13	81%	3	19%
Overall Organizational Performance	165	97	59%	68	41%



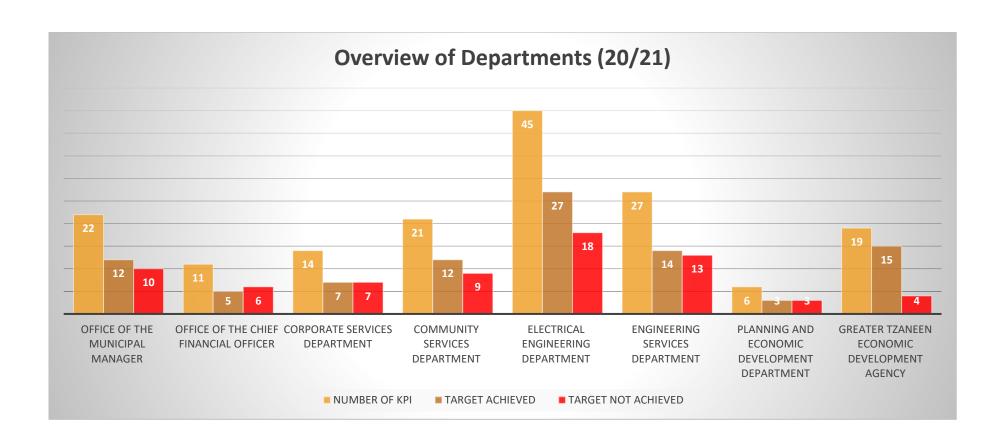




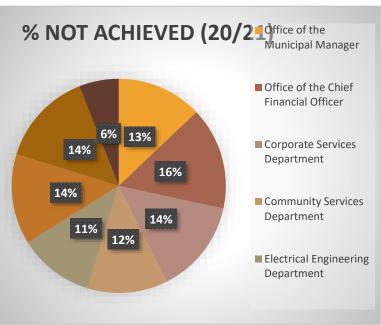


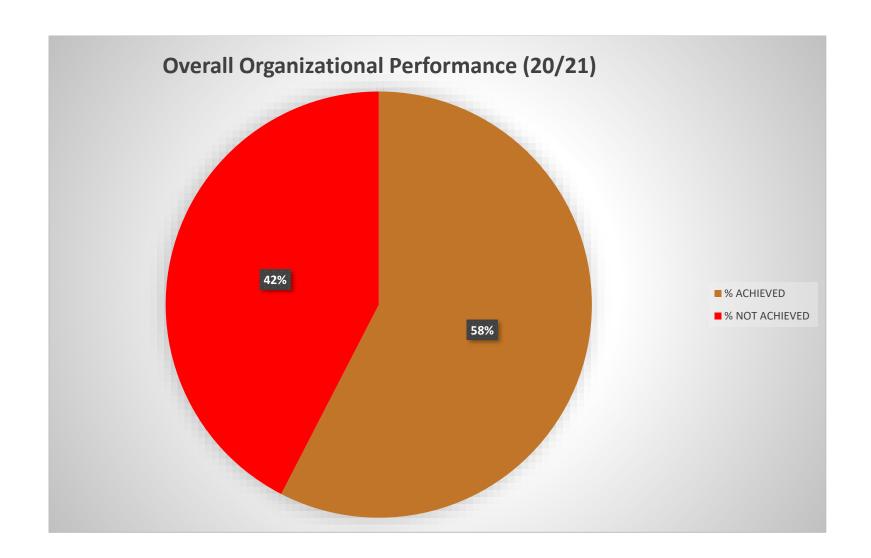
A SUMMARY OF ANNUAL PERFORMANCE 2020/21 FY

DEPARTMENTS	NUMBER OF KPI	TARGET ACHIEVED	% ACHIEVED	TARGET NOT ACHIEVED	% NOT ACHIEVED
Office of the Municipal Manager	22	12	55%	10	45%
Office of the Chief Financial Officer	11	5	45%	6	55%
Corporate Services Department	14	7	50%	7	50%
Community Services Department	21	12	57%	9	43%
Electrical Engineering Department	45	27	60%	18	40%
Engineering Services Department	27	14	52%	13	48%
Planning and Economic Development Department	6	3	50%	3	50%
Greater Tzaneen Economic Development Agency	19	15	79%	4	21%
Overall Organizational Performance	165	95	58%	70	42%









The tables above narrate a story of GTM's non-financial performance in comparative perspective. The performance for the 2021/22 Financial Year is **59%** compared to **58%** of the prior year 2020/21. The overall performance represents increase of **1%** for the year under review when compared to the prior year.



GREATER TZANEEN MUNICIPALITY

SERVICE DELIVERY AND BUDGET IMPLEMENTATION PLAN (SDBIP)

PERFORMANCE REPORT

2021/2022 FINANCIAL YEAR (30TH JUNE 2022)

STRATEGIC OVERVIEW

VISION

"A Green, Prosperous and united Municipality that Provides Quality Services to ALL"

MISSION

"Greater Tzaneen Municipality is committed to provide quality services to its community by:

- > Promoting social and economic development:
- Providing and maintaining sustainable services;
- > Ensuring efficient and effective utilization of all available resources;
- > Ensuring promoting Environmental sustain-ability;
- > Promoting effective stakeholder and community participation"

BACKGROUND AND OVERVIEW

The enactment of the Local Government: Municipal Finance Management Act (no.56 of 2003) introduced additional requirements for the municipal planning, budgeting and performance monitoring into the local government legislative framework. Chief amongst the management reforms introduced by the MFMA is the requirement that municipalities must develop "SERVICE DELIVERY AND BUDGET IMPLEMENTATION (SDBIP)". Regarding SDBIP, Section 53(c) (ii) of the MFMA (no.56 of 2003) states as follows: "the Mayor of the Municipality must take reasonable steps so that the municipality's Service Delivery and Budget Implementation Plan is approved by the Mayor within 28 days after the approval of the budget".

The SDBIP must be submitted to the Mayor by the Municipal Manager within 14 days after the adoption of the budget by the Municipal Council. The SDBIP basically operationalizes the IDP/Budget. It is developed in compliance with the MFMA read with s40 of the Local Government: Municipal Systems Act (32 of 2000). The above sums up the legislative requirements of the SDBIP. The SDBIP is also aligned to the GTM's Performance Management System Framework. The Municipal's SDBIP was also informed by the National Treasury's Framework for Managing Programme Performance Information dated May 2007. Section 54 (1) of the MFMA, Act 56 of 2003, further requires the adjustment of the SDBIP in line with the Adjusted Budget.

Performance per Key Performance Area

1.1 Spatial Rational KPA

The Spatial Rational KPA is aimed at ensuring a ssustainable human settlements and improved quality. This will be achieved through the following strategic objectives:

Objective SP 1: Enhanced Integrated Developmental Planning

Table 1 presents the progress made in achieving the performance target set for the objectives listed above during the period 1 July 2021 to 30 June 2022 compared to the previous year's performance.

	Responsi	Strateg			Descriptio				Year	to Date	Values end	ding July 20	022
Re f	ble Departme nt	intograt		KPI Name	n of Unit of Measurem ent	Baseli ne	Revised Annual Target	Revis ed Target	Actu al	Rati ng	Reason for Deviati on	Correcti ve Measur es Taken	Source of Evidence
1	Planning and Economic Developm ent Departme nt	ed Integrat ed	Housing consumer	Number Housing consumer education initiatives	Number	4	4 housing consumer education initiatives	4	4	G	None	None	Quarterly reports

Table 1: Year-end result for the Spatial Rationale KPA for 2021/22

	Responsi	Strateg			Descriptio				Year	to Date	Values end	ding July 20	022
Re f	ble Departme nt	ic Objecti ve	Program me	KPI Name	n of Unit of Measurem ent	Baseli ne	Revised Annual Target	Revis ed Target	Actu al	Rati ng	Reason for Deviati on	Correcti ve Measur es Taken	Source of Evidence
2	Planning and Economic Developm ent Departme nt	Enhanc ed Integrat ed Plannin g	SPLUMA	Number of SPLUMA Tribunals sittings	Number	5	4 SPLUMA Tribunals sittings	4	6	G2	None	None	Quarterly reports
3	Planning and Economic Developm ent Departme nt	Enhanc ed Integrat ed Plannin g	LUMS	% of proclaime d Land Use Scheme	%	-	100% adopted land use scheme status core	100%	0	R	No consult ant was appoint ed due to lack of budget	Land Use Scheme will be proclaim ed in the next financial year	Quarterly reports (Advertisem ent, letter of service provider and council resolution for the adopted status core report)

Table 1: Year-end result for the Spatial Rationale KPA for 2021/22

	Responsi	Strateg			Descriptio				Year	to Date	Values end	ding July 20)22
R _i	<u> </u>	ic Objecti ve	Program me	KPI Name	n of Unit of Measurem ent	Baseli ne	Revised Annual Target	Revis ed Target	Actu al	Rati ng	Reason for Deviati on	Correcti ve Measur es Taken	Source of Evidence
4	Planning and Economic Developm ent Departme nt	Enhanc ed Integrat ed Plannin g	GIS	Number of Geographi cal Informatio n Systems purchased	Number		5 Geographi cal Informatio n Systems purchased	0	0	R	N/A	N/A	N/A

Table 2 presents a summary of the results for the Spatial Rationale KPA, from this it can be seen that only 66.66% of the targets set were achieved

Table 2: Sp	atial Rationale KPA - Summary of Results for 2021/22			
Colour	Key to the Colour Codes	Coding	No of KPIs/Projects	% in Category
N/A	KPI Not Yet Applicable	KPIs with no targets or actuals in the selected period.	0	0%
R	KPI Not Met	0% <= Actual/Target <= 66.999%	1	33.33%
0	KPI Almost Met	67.000% <= Actual/Target <= 99.999%	0	0%
G	KPI Met	Actual meets Target (Actual/Target = 100%)	1	33.33%
G2	KPI Well Met	100.001% <= Actual/Target <= 132.999%	1	33.33%
В	KPI Extremely Well Met	133.000% <= Actual/Target	0	0%
	Total KPIs:		3	100%

The key challenges impacting on the ability of the organisation to achieve the objectives set in terms of the Spatial Rational KPA are:

• LUMS: No consultant was appointed due to lack of budget

1.2 Basic Services & Infrastructure development KPA

The Service Delivery KPA is aimed at ensuring a sustainable quality of life, which will be achieved through the strategic objectives outlined below:

- Objective BS 1: Improve access to affordable and sustainable services.
- Objective BS 2: Optimize and sustain infrastructure services.
- Objective BS 3: Enhance sustainable environment and social development.

Table 3 presents the progress made in achieving the performance target set for the objectives listed above during the period 1 July 2021 to 30 June 2022 compared to the previous year results.

Tal	Table 3: Year-end result for the Basic Service Delivery and Infrastructure Services KPA for 2021/22												
	Respo	Strategi			Descrip			Υ	ear to D	ate Val	lues ending Jun	e 2022	
R ef	nsible Depart ment	C Objectiv e	Programme	KPI Name	tion of Unit of Measur ement	Bas eline	Revised Annual Target	Revi sed Targ et	Actu al	Rat ing	Reason for Deviation	Correctiv e Measure s Taken	Sourc e of Eviden ce
5	Office of the Chief Financi al Officer	Improve access to affordabl e and sustaina ble services	Free Basic Electricity (NKPI)	Number of indigents households with access to free basic electricity	Number	24 134. 67	26141 Indigents households with access to free basic electricity	2614 1	2698 1	G	Validated indigents more than target for the year	None	indigen ts Regist er

Table 3: Year-end result for the Basic Service Delivery and Infrastructure Services KPA for 2021/22

	Respo R nsible	Strategi			Descrip			Υ	ear to D	ate Va	lues ending Jun	e 2022	
R ef		c Objectiv e	Programme	KPI Name	tion of Unit of Measur ement	Bas eline	Revised Annual Target	Revi sed Targ et	Actu al	Rat ing	Reason for Deviation	Correctiv e Measure s Taken	Sourc e of Eviden ce
6	Engine ering Service s Depart ment	Improve access to affordabl e and sustaina ble services	Nkowankowa A Codesa and Hani Street	Number of km of Nkowankowa A Codesa and Hani Street paved	Number	80	1,7 Km of Nkowankowa A Codesa and Hani Street paved	1.7 km	1.7	R	New scope of work is added on the project to due to a deep drain that is constructed on site and the project completion handover is not done to the additional scope of work on site%	Scope of work is added on the project to due to a deep drain that is construct ed on site and the project completio n handover is not done due to the additional scope of work on site and corrective	Monthl y Project Progre ss Report s, Project Compl etion Certific ate

Table 3: Year-end result for the Basic Service Delivery and Infrastructure Services KPA for 2021/22

	Respo	Strategi			Descrip			Υ	ear to D	ate Val	ues ending Jun	e 2022	
R ef	nsible Depart ment	c Objectiv e	Programme	KPI Name	tion of Unit of Measur ement	Bas eline	Revised Annual Target	Revi sed Targ et	Actu al	Rat ing	Reason for Deviation	Correctiv e Measure s Taken	Sourc e of Eviden ce
												measures was not taken to the contractor due the fact that the unrest was caused by the communit y project is not handed over and the completio n certificate is not yet signed and currently the	

Table 3: Year-end result for the Basic Service Delivery and Infrastructure Services KPA for 2021/22

	Posno	Strategi			Descrip			Υ	ear to D	ate Va	lues ending June	e 2022	
R ef	Respo nsible Depart ment	c Objectiv e	Programme	KPI Name	tion of Unit of Measur ement	Bas eline	Revised Annual Target	Revi sed Targ et	Actu al	Rat ing	Reason for Deviation	Correctiv e Measure s Taken	Sourc e of Eviden ce
												contractor is busy with the cleaning of the site	
7	Engine ering Service s Depart ment	Improve access to affordabl e and sustaina ble basic services	Marirone to Motupa Street	% of planning, designs of Marirone to Motupa Street	%	-	100% planning, designs of Marirone to Motupa Street	N/A	N/A	N/A	N/A	N/A	N/A
8	Engine ering Service s Depart ment	Improve access to affordabl e and sustaina ble services	Mulati Access road	Number of km of Mulati Access road upgraded from gravel to Paving	Number	45%	3 km of Mulati Access road upgraded from gravel to Paving	3 km	2.9 km	0	There are layers that are removed/dam aged by rain (selected layers) in January and February and the engineer is planning to submit	The recomme ndations for approval of damaged layer is waiting for approval and the	Progre ss Report s Compl etion certific ate

Table 3: Year-end result for the Basic Service Delivery and Infrastructure Services KPA for 2021/22

	Respo	Strategi			Descrip			Υ	ear to D	ate Va	lues ending June	e 2022	
R ef	nsible Depart ment	C Objectiv e	Programme	KPI Name	tion of Unit of Measur ement	Bas eline	Revised Annual Target	Revi sed Targ et	Actu al	Rat ing	Reason for Deviation	Correctiv e Measure s Taken	Sourc e of Eviden ce
											recommendati on regarding the damaged layer to the municipality on the 12/08/2022. there's no delivery of material due to late delivery of material by the supplier.	suppliers are busy with the delivery of material and the contractor is committe d to cover for the lost time.	
9	Engine ering Service s Depart ment	Improve access to affordabl e and sustaina ble services	Matapa to Leseka Access	Number of km of Matapa to Leseka Access road from gravel to tar	Number	100 %	5,8 of km of Matapa to Leseka Access road from gravel to tar	5.8 km	5.8 km	G	None	None	Compl etion Certific ate
1 0	Engine ering Service	Improve access to affordabl	Moseanoka to Cell C Pharare	Number of km of Moseanoka	Number	22%	4 km of Moseanoka to Cell C	4	3.3	R	There's Eskom Pole on the route of	Eskom quotation s are paid	Progre ss Report

Table 3: Year-end result for the Basic Service Delivery and Infrastructure Services KPA for 2021/22

	Respo	Strategi			Descrip			Υ	ear to D	ate Va	lues ending June	2022	
R ef	nsible Depart ment	c Objectiv e	Programme	KPI Name	tion of Unit of Measur ement	Bas eline	Revised Annual Target	Revi sed Targ et	Actu al	Rat ing	Reason for Deviation	Correctiv e Measure s Taken	Sourc e of Eviden ce
	s Depart ment	e and sustaina ble services	Internal streets	to Cell C Pharare Internal streets upgraded from gravel to paving			Pharare Internal streets upgraded from gravel to paving				the road and the request for quotation is paid by the engineer. The contractor is experiencing underground water on the other parts of the road and submission of remeasurement s of quantities for underground water will be submitted on the to the municipality for approval by the 11/08/2022.	and the recomme ndations for the undergrou nd water which delaying the progress is waiting for approval	

Table 3: Year-end result for the Basic Service Delivery and Infrastructure Services KPA for 2021/22

	R nsible	Strategi			Descrip			Y	ear to D	ate Va	ues ending June	2022	
		C Objectiv e	Programme	KPI Name	tion of Unit of Measur ement	Bas eline	Revised Annual Target	Revi sed Targ et	Actu al	Rat ing	Reason for Deviation	Correctiv e Measure s Taken	Sourc e of Eviden ce
1 1	Engine ering Service s Depart ment	Improve access to affordabl e and sustaina ble services	Risaba, Mnisi, Shando to Driving School Internal Street	Number of km of Risaba, Mnisi, Shando to Driving School Internal Street upgraded from gravel to paving	Number	38%	4 km of Risaba, Mnisi, Shando to Driving School Internal Street upgraded from gravel to paving	4	1.9	R	There are unidentified asbestos pipes that is leaking on site and Mopani District has been alerted. There is a 160mm pipe that is running in the middle of the road which will need to be reallocated from the road route to the far side of the road and the engineer is submitted the report on the 08/08/2022	The recomme ndation for the pipes challenge s is awaiting approval from the municipali ty and supplier is requested to deliver material on time to cover outstanding progress	Progre ss Report

Table 3: Year-end result for the Basic Service Delivery and Infrastructure Services KPA for 2021/22

	Respo	Strategi			Descrip			Y	ear to Da	ate Val	lues ending June	e 2022	
R ef	nsible Depart ment	c Objectiv e	Programme	KPI Name	tion of Unit of Measur ement	Bas eline	Revised Annual Target	Revi sed Targ et	Actu al	Rat ing	Reason for Deviation	Correctiv e Measure s Taken	Sourc e of Eviden ce
											and we are busy with the submitted recommendati ons for approval. and there's slow delivery of material by the supplier and the delay in supplying of material is delaying the paving progress on site		
1 2	Engine ering Service s Depart ment	Improve access to affordabl e and sustaina ble services	Km of Main road from Ndhuna Mandlakazi, Efrika, Zangoma, Mpenyisi to	Number of km of Main road from Ndhuna Mandlakazi, Efrika, Zangoma,	Number	100 %	4 km of Main road from Ndhuna Mandlakazi, Efrika, Zangoma, Mpenyisi to	4	4.8	G	contractor is progressing very well on site	None	Progre ss Report

Table 3: Year-end result for the Basic Service Delivery and Infrastructure Services KPA for 2021/22

	Respo	Strategi			Descrip			Υ	ear to D	ate Va	lues ending Jun	e 2022	
R ef	nsible Depart ment	c Objectiv e	Programme	KPI Name	tion of Unit of Measur ement	Bas eline	Revised Annual Target	Revi sed Targ et	Actu al	Rat ing	Reason for Deviation	Correctiv e Measure s Taken	Sourc e of Eviden ce
			Jamba Cross	Mpenyisi to			Jamba Cross						
			Internal	Jamba Cross			Internal						
			Street (in	Internal			Street (in						
			Ward 13,	Street (in			Ward 13,						
			Mandlakazi)	Ward 13,			Mandlakazi)						
			and	Mandlakazi)			and						
			Nwamitwa	and			Nwamitwa						
			Bridge via	Nwamitwa			Bridge via						
			Nhlengeleti	Bridge via			Nhlengeleti						
			School to	Nhlengeleti			School to						
			Taxi Rank,	School to			Taxi Rank,						
			Clinic via	Taxi Rank,			Clinic via						
			Lwandlamoni	Clinic via			Lwandlamoni						
			School to	Lwandlamoni			School to						
			Nwamitwa/M	School to			Nwamitwa/M						
			andlakazi	Nwamitwa/M			andlakazi						
			Road	andlakazi			Road						
			upgraded	Road			upgraded						
			from gravel	upgraded			from gravel						
			to paving	from gravel			to paving						
				to paving									
1	Engine	Improve	Nwamitwa	Number of	Number	_	4 km of	4	2.1	R	There are	The	Progre
3	ering	access to	Bridge via	km of	. 10.11001		Nwamitwa				damages that	recomme	SS
Ū	Service	affordabl	Nhlengeleti	Nwamitwa			Bridge via				the contractor	ndation	Report

Table 3: Year-end result for the Basic Service Delivery and Infrastructure Services KPA for 2021/22

	Respo	Strategi			Descrip			Y	ear to Da	ate Va	lues ending Jun	e 2022	
R ef	nsible Depart ment	c Objectiv e	Programme	KPI Name	tion of Unit of Measur ement	Bas eline	Revised Annual Target	Revi sed Targ et	Actu al	Rat ing	Reason for Deviation	Correctiv e Measure s Taken	Sourc e of Eviden ce
	s Depart ment	e and sustaina ble services	School to Taxi Rank, Clinic via Lwandlamoni School to Nwamitwa/M andlakazi Road upgraded from gravel to paving	Bridge via Nhlengeleti School to Taxi Rank, Clinic via Lwandlamoni School to Nwamitwa/M andlakazi Road upgraded from gravel to paving			Nhlengeleti School to Taxi Rank, Clinic via Lwandlamoni School to Nwamitwa/M andlakazi Road upgraded from gravel to paving				experienced during stoppage of work and the engineer is busy with the report to quantifying all damages and report not yet submitted	for the damaged layer is submitted to the municipali ty and recovery plan is submitted by the contractor to the engineer and waiting approval from the engineer.	
1 4	Engine ering Service s	Improve access to affordabl e and sustaina	Nkowakowa B streets	% of planning and designs for the upgrading of	%	-	100 % of planning and designs for the upgrading of	N/A	N/A	N/A	N/A	N/A	N/A

Table 3: Year-end result for the Basic Service Delivery and Infrastructure Services KPA for 2021/22

	Respo	Strategi			Descrip			Υ	ear to D	ate Va	lues ending Jun	e 2022	
R ef	nsible Depart ment	c Objectiv e	Programme	KPI Name	tion of Unit of Measur ement	Bas eline	Revised Annual Target	Revi sed Targ et	Actu al	Rat ing	Reason for Deviation	Correctiv e Measure s Taken	Sourc e of Eviden ce
	Depart ment	ble services		Nkowakowa B Streets (Hope of Christ Street, Bombelani School Street, Giyani Soshangani Street and Xirhombarho mba Street)			Nkowakowa B Streets (Hope of Christ Street, Bombelani School Street, Giyani Soshangani Street and Xirhombarho mba Street)						
1 5	Engine ering Service s Depart ment	Improve access to affordabl e and sustaina ble services	Topanama Access Road	% Of Planning and designs for the upgrading of Topanama Access Road	%	-	100 % of Planning and designs for the upgrading of Topanama Access Road	N/A	N/A	N/A	N/A	N/A	N/A
1 6	Engine ering Service s	Improve access to affordabl e and	Thapane Street	% Of planning and designs for the	%	-	100 % of planning and designs for the	N/A	N/A	N/A	N/A	N/A	N/A

Table 3: Year-end result for the Basic Service Delivery and Infrastructure Services KPA for 2021/22

	Respo	Strategi			Descrip			Υ	ear to D	ate Va	ues ending Jun	e 2022	
F	nsible	c Objectiv e	Programme	KPI Name	tion of Unit of Measur ement	Bas eline	Revised Annual Target	Revi sed Targ et	Actu al	Rat ing	Reason for Deviation	Correctiv e Measure s Taken	Sourc e of Eviden ce
	Depart ment	sustaina ble services		upgrading of Thapane Street			upgrading of Thapane Street						
1 7	Engine ering Service s Depart ment	Improve access to affordabl e and sustaina ble services	Tickyline to Makhwibudin g storm water drainage systems	Number of km for the construction of Tickyline to Makhwibudin g storm water drainage systems.	Number	-	3 km for the construction of Tickyline to Makhwibudin g storm water drainage systems.	N/A	N/A	N/A	N/A	N/A	N/A
1 8	Engine ering Service s Depart ment	Improve access to affordabl e and sustaina ble services	Lenyenye Streets	% of planning and designs for the upgrading of Lenyenye Streets	%	-	100 % of planning and designs for the upgrading of Lenyenye Streets	N/A	N/A	N/A	N/A	N/A	N/A

Table 3: Year-end result for the Basic Service Delivery and Infrastructure Services KPA for 2021/22

	Poons	Strategi			Descrip			Υ	ear to D	ate Va	lues ending June	e 2022	
R ef	Respo nsible Depart ment	c Objectiv e	Programme	KPI Name	tion of Unit of Measur ement	Bas eline	Revised Annual Target	Revi sed Targ et	Actu al	Rat ing	Reason for Deviation	Correctiv e Measure s Taken	Sourc e of Eviden ce
1 9	Engine ering Service s Depart ment	Improve access to affordabl e and sustaina ble services	Zangoma to Mariveni Road	% of planning and designs for the upgrading of Zangoma to Mariveni Road	%	-	100 % of planning and designs for the upgrading of Zangoma to Mariveni Road	N/A	N/A	N/A	N/A	N/A	N/A
2 0	Engine ering Service s Depart ment	Improve access to affordabl e and sustaina ble services	Nkowakowa Section D Streets	% of planning and designs for the upgrading of Nkowakowa Section D Streets (Tommy Spaza Shop via Bridge, Mashaba via Vodacom and Raymond	%	-	100 % of planning and designs for the upgrading of Nkowakowa Section D Streets (Tommy Spaza Shop via Bridge, Mashaba via Vodacom and Raymond	N/A	N/A	N/A	N/A	N/A	N/A

Table 3: Year-end result for the Basic Service Delivery and Infrastructure Services KPA for 2021/22

	Respo	Strategi			Descrip			Υ	ear to Da	ate Va	lues ending June	e 2022	
R ef	nsible Depart ment	c Objectiv e	Programme	KPI Name	tion of Unit of Measur ement	Bas eline	Revised Annual Target	Revi sed Targ et	Actu al	Rat ing	Reason for Deviation	Correctiv e Measure s Taken	Sourc e of Eviden ce
				Makelana Streets)			Makelana Streets)						
2 1	Engine ering Service s Depart ment	Improve access to affordabl e and sustaina ble services	Speed humps	Number of speed humps constructed	Number	-	30 speed humps constructed	N/A	N/A	N/A	N/A	N/A	N/A
2 2	Engine ering Service s Depart ment	Improve access to affordabl e and sustaina ble services	Walk-behind rollers x 2	Number of walk-behind rollers purchased	Number	-	2 x walk behind rollers procured and delivered	N/A	N/A	N/A	N/A	N/A	N/A

Table 3: Year-end result for the Basic Service Delivery and Infrastructure Services KPA for 2021/22

	Respo	Strategi			Descrip			Υ	ear to Da	ate Val	lues ending June	e 2022	
R ef	nsible Depart ment	C Objectiv e	Programme	KPI Name	tion of Unit of Measur ement	Bas eline	Revised Annual Target	Revi sed Targ et	Actu al	Rat ing	Reason for Deviation	Correctiv e Measure s Taken	Sourc e of Eviden ce
2 3	Engine ering Service s Depart ment	Improve access to affordabl e and sustaina ble services	TLB and Grader	Number of TLBs and Graders purchased	Number	-	1 x TLB and 1 x Grader	2	0	R	Budget was not provided	Budget was not provided	Deliver y note.
2 4	Electric al Engine ering Service s Depart ment	Improve access to affordabl e and sustaina ble services	Electricity provision	# of households electrified in current financial year	Number	847	1503 households electrified in current financial year	1503	589	R	Winnie Mandela and Mavele not yet energized New Phepheni, New Rita and Senakwe still at tendering stage affected by temporal suspension of tendering process by	Winnie Mandela and Mavele will be fast tracked and energized in the 2022/23 financial year New Phepheni, New Rita	Compl etion Certific ates

Table 3: Year-end result for the Basic Service Delivery and Infrastructure Services KPA for 2021/22

	Respo	Strategi			Descrip			Υ	ear to Da	ate Va	lues ending Jun	e 2022	
R ef	nsible Depart ment	c Objectiv e	Programme	KPI Name	tion of Unit of Measur ement	Bas eline	Revised Annual Target	Revi sed Targ et	Actu al	Rat ing	Reason for Deviation	Correctiv e Measure s Taken	Sourc e of Eviden ce
											national treasury	and Senakwe SCMU process will be finalized, and project will be complete d in the 2022/23 financial year	
2 6	Electric al Engine ering Service s Depart ment	Increase Financial viability	Cost Recovery	% of Electricity Loss	%	11.3 4	22% of Electricity Loss	22	6.11	G	None	None	-

Table 3: Year-end result for the Basic Service Delivery and Infrastructure Services KPA for 2021/22

	Respo	Strategi			Descrip			Υ	ear to Da	ate Va	lues ending June	e 2022	
R ef	nsible Depart ment	c Objectiv e	Programme	KPI Name	tion of Unit of Measur ement	Bas eline	Revised Annual Target	Revi sed Targ et	Actu al	Rat ing	Reason for Deviation	Correctiv e Measure s Taken	Sourc e of Eviden ce
2 7	Electric al Engine ering Service s Depart ment	Improve access to affordabl e and sustaina ble services	Electricity Connection	% of the new Electricity Connections (Consumer (Contribution)Funds received as services contributions spent on new connections and procurement of transformers) (100%)	%	0%	100% of the new Electricity Connections (Consumer (Contribution)Funds received as services contributions spent on new connections and procurement of transformers)	100	125 %	G	Performance is dependent on applications and payments made which GTM does not have control of	None because Performa nce is dependen t on applicatio ns and payments made which GTM does not have control of	New Conne ction registe r, Job cards
2 8	Engine ering Service s Depart ment	Improve access to affordabl e and sustaina ble services	Electricity Connection at Runnymede Sport Facility	% of Electricity Connection at Runnymede Sport Facility	%	60.6	100% Completion (91 units)	100 %	0 %	R	Electrical connection were not installed due to National Treasury stoppage of all	installatio n to be done in 2022/23 financial year	Compl etion Certific ates

Table 3: Year-end result for the Basic Service Delivery and Infrastructure Services KPA for 2021/22

	Respo	Strategi			Descrip			Υ	ear to D	ate Va	lues ending Jun	e 2022	
R ef	nsible Depart ment	c Objectiv e	Programme	KPI Name	tion of Unit of Measur ement	Bas eline	Revised Annual Target	Revi sed Targ et	Actu al	Rat ing	Reason for Deviation	Correctiv e Measure s Taken	Sourc e of Eviden ce
											project that are more than R30 000.00		
2 9	Electric al Engine ering Service s Depart ment	Improve access to affordabl e and sustaina ble services	Electrification of Mavele Phase5	% of Electrification of Mavele Phase5	%	-	100% Completion (213 Units)	100	95.5 %	R	Challenges in sourcing out materials Airdac cable	Contracto r busy sourcing out Airdac cable. The outstandi ng scope will be complete d in the 2022/23 financial year	Appoin tment letter contrac tor, progre ss report, comple tion certific ate

Table 3: Year-end result for the Basic Service Delivery and Infrastructure Services KPA for 2021/22

	Respo	Strategi			Descrip			Υ	ear to Da	ate Va	lues ending June	e 2022	
R ef	nsible Depart ment	C Objectiv e	Programme	KPI Name	tion of Unit of Measur ement	Bas eline	Revised Annual Target	Revi sed Targ et	Actu al	Rat ing	Reason for Deviation	Correctiv e Measure s Taken	Sourc e of Eviden ce
3 0	Electric al Engine ering Service s Depart ment	Improve access to affordabl e and sustaina ble services	Electrification of New Phepene	% of Electrification of New Phepene	%	-	100% Completion (29 Units)	100	8 %	R	Temporal suspension of SCMU process to appoint contractor by National Treasury.	Constructi on to start in 2022/23 financial year, once procurem ent of contractor has been complete d	Appoin tment letter consult ants, Eskom Sign off sheet, Appoin tment letter contrac tor, progre ss report, comple tion certific ate

Table 3: Year-end result for the Basic Service Delivery and Infrastructure Services KPA for 2021/22

	Respo	Strategi			Descrip			Υ	ear to Da	ate Va	lues ending June	e 2022	
R e	nsible	C Objectiv e	Programme	KPI Name	tion of Unit of Measur ement	Bas eline	Revised Annual Target	Revi sed Targ et	Actu al	Rat ing	Reason for Deviation	Correctiv e Measure s Taken	Sourc e of Eviden ce
3 1	Electric al Engine ering Service s Depart ment	Improve access to affordabl e and sustaina ble services	Electrification of New Rita	% of Electrification of New Rita	%	-	100% Completion (30 Units)	100 %	8 %	R	SCM processes to appoint contractor not finalized, due to the temporal suspension of tendering by the National treasury	Constructi on work will start in 2022/23 financial year after the completio n of the SCM process to appoint contractor	Appoin tment letter consult ants, Eskom Sign off sheet, Appoin tment letter contrac tor, progre ss report, comple tion certific ate

Table 3: Year-end result for the Basic Service Delivery and Infrastructure Services KPA for 2021/22

	Respo	Strategi			Descrip			Υ	ear to Da	ate Va	lues ending June	e 2022	
R ef	nsible Depart ment	C Objectiv e	Programme	KPI Name	tion of Unit of Measur ement	Bas eline	Revised Annual Target	Revi sed Targ et	Actu al	Rat ing	Reason for Deviation	Correctiv e Measure s Taken	Sourc e of Eviden ce
3 2	Electric al Engine ering Service s Depart ment	Improve access to affordabl e and sustaina ble basic services	Electrification of Winny Mandela	% of Electrification of Winny Mandela	%		100% completion (618 Units)	100	95.59 %	R	Difficulties in the sourcing of PLC meters from suppliers, as their scarce in the market.	Busy engaging different suppliers trying to source meters. Project will be complete d in the 2022/23 financial year	Appoin tment letter consult ants, Eskom Sign off sheet, Appoin tment letter contrac tor, progre ss report, comple tion certific ate

Table 3: Year-end result for the Basic Service Delivery and Infrastructure Services KPA for 2021/22

	Respo	Strategi			Descrip			Υ	ear to Da	ate Va	lues ending June	e 2022	
R ef	nsible Depart ment	C Objectiv e	Programme	KPI Name	tion of Unit of Measur ement	Bas eline	Revised Annual Target	Revi sed Targ et	Actu al	Rat ing	Reason for Deviation	Correctiv e Measure s Taken	Sourc e of Eviden ce
3 3	Comm unity Service s Depart ment	Enhance Sustaina ble environm ent and social develop ment	Weekly kerbside solid waste collection	Number of households with access to weekly kerbside solid waste collection (5 formal Towns)	Number	7 390. 83	8695 households with access to weekly kerbside solid waste collection (5 formal Towns)	8695	9052	В	There is an increase in the number of households with access to weekly kerbside collections due to occupation of newly built houses in the following areas: Golden acres, River side estate, Letaba river and Matome estates.	None	Quarte rly reports
3 4	Comm unity Service s	Enhance Sustaina ble environm	Rural Waste Service Areas serviced	# of Rural Waste Service Areas	Number	36.6 7	40 Rural Waste Service Areas	40	40	G	None	None	Quarte rly reports

Table 3: Year-end result for the Basic Service Delivery and Infrastructure Services KPA for 2021/22

	Respo	Strategi			Descrip			Υ	ear to D	ate Val	lues ending June	e 2022	
R ef	nsible Depart ment	C Objectiv e	Programme	KPI Name	tion of Unit of Measur ement	Bas eline	Revised Annual Target	Revi sed Targ et	Actu al	Rat ing	Reason for Deviation	Correctiv e Measure s Taken	Sourc e of Eviden ce
	Depart ment	enment and social develop ment	(Level 2 waste management)	serviced (Level 2 waste management)			serviced (Level 2 waste management						
3 5	Comm unity Service s Depart ment	Enhance Sustaina ble environm ent and social develop ment	Commercial,i nstitutional and industrial centres with access to solid waste removal services	Number of commercial,i nstitutional and industrial centres with access to solid waste removal services	Number	-	407 commercial,i nstitutional and industrial centres with access to solid waste removal services	407	938	В	Expansion of service to peri urban commercial sites and industries: 696 commercial sites 218 industries 24 schools.	None.	Quarte rly reports
3 6	Comm unity Service s Depart ment	Enhance Sustaina ble environm ent and social develop ment	Cubic meters of waste disposed at the landfilled side	Amount of Cubic meters of waste disposed at the landfilled side	Number	-	934m3 of waste disposed at the landfilled side	934	7270	В	Increase is due to improved data collection. A total of 990 billing transactions were	None	Quarte rly reports

Table 3: Year-end result for the Basic Service Delivery and Infrastructure Services KPA for 2021/22

	Respo	Strategi			Descrip			Υ	ear to Da	ate Va	lues ending June	e 2022	
R ef	nsible Depart ment	C Objectiv e	Programme	KPI Name	tion of Unit of Measur ement	Bas eline	Revised Annual Target	Revi sed Targ et	Actu al	Rat ing	Reason for Deviation	Correctiv e Measure s Taken	Sourc e of Eviden ce
											recorded. Accurate tonnage recorded since the weighbridge was repaired.		
3 7	Engine ering Service s Depart ment	Optimise and sustain infrastruc ture services	Fencing of Nkowankowa cemetery extension	Meter of Fence erected at Nkowankowa cemetery extension	Number	80%	Erection of 1350m of concrete palisade fencing completed	1350	550	R	The 550m lapsed from 2020/21 to 2021/22 FY and was finalized this FY. The remaining 800m was not implemented because of suspension of tenders by National Treasury.	Budget to be allocated to extend the fence in future.	Monthl y Project Progre ss Report s, Compl etion certific ate issued to the contrac tor

Table 3: Year-end result for the Basic Service Delivery and Infrastructure Services KPA for 2021/22

	Respo	Strategi			Descrip			Υ	ear to Da	ate Va	lues ending Jun	e 2022	
R ef	nsible Depart ment	C Objectiv e	Programme	KPI Name	tion of Unit of Measur ement	Bas eline	Revised Annual Target	Revi sed Targ et	Actu al	Rat ing	Reason for Deviation	Correctiv e Measure s Taken	Sourc e of Eviden ce
3 8	Engine ering Service s Depart ment	Optimise and sustain infrastruc ture services	Fence Lenyenye cemetery	Meters of Fence erected at Lenyenye cemetery	Number	50%	Erection of 1350m of concrete palisade fencing completed	1350	550	R	The 550m lapsed from 2020/21 to 2021/22 FY and was finalized this FY. The remaining 800m was not implemented because of suspension of tenders by National Treasury.	Budget allocation to extend the fence in future	Monthl y Project Progre ss Report s, Compl etion certific ate issued to the contrac tor
3 9	Engine ering Service s Depart ment	Improve access to affordabl e and sustaina ble services	Testing of water samples	% of water samples (Extracted at GTM water purification plants) complying	%	100 %	100 % of water samples (Extracted at GTM water purification plants) complying	100	100 %	G	None	None	Quarte rly reports

Table 3: Year-end result for the Basic Service Delivery and Infrastructure Services KPA for 2021/22

	Respo	Strategi			Descrip			Y	ear to Da	ate Va	lues ending Jun	e 2022	
R ef	nsible Depart ment	c Objectiv e	Programme	KPI Name	tion of Unit of Measur ement	Bas eline	Revised Annual Target	Revi sed Targ et	Actu al	Rat ing	Reason for Deviation	Correctiv e Measure s Taken	Sourc e of Eviden ce
				with SANS 241			with SANS 241						
4 0	Engine ering Service s Depart ment	Optimise and sustain infrastruc ture services	Maintenance of Buildings	Number of maintenance activities on municipal buildings and properties	Number	-	96 Maintenance activities on municipal buildings and properties	96	160	G2	Smaller works resulting with multiple activities	None	Quarte rly reports
4	Engine ering Service s Depart ment	Optimise and sustain infrastruc ture services	Maintenance of Vehicles	Number of municipal fleet maintained	Number	82.9 0	264 municipal fleet maintained	264	498	G2	Improvement in maintenance turnaround	None	Monthl y report
4 2	Engine ering Service s Depart ment	Optimise and sustain infrastruc ture services	Maintenance of roads	Number of square meters of tarred municipal roads patched	Number	17 090. 60	12000 square meters of tarred municipal roads patched	1200 0	1584 2.28	В	None	None	Quarte rly reports

Table 3: Year-end result for the Basic Service Delivery and Infrastructure Services KPA for 2021/22

	Respo	Strategi			Descrip			Υ	ear to Da	ate Va	lues ending Jun	e 2022	
R ef	nsible Depart ment	c Objectiv e	Programme	KPI Name	tion of Unit of Measur ement	Bas eline	Revised Annual Target	Revi sed Targ et	Actu al	Rat ing	Reason for Deviation	Correctiv e Measure s Taken	Sourc e of Eviden ce
4 3	Engine ering Service s Depart ment	Optimise and sustain infrastruc ture services	Contraventio n notices	# of contraventio n notices issued to decrease non- compliance to building regulations	Number	21	48 contraventio n notices issued to decrease non- compliance to building regulations	48	33	G	Increase in the level of compliance	Enforce complianc e	Copies of notices issued
4 4	Engine ering Service s Depart ment	Optimise and sustain infrastruc ture services	Maintenance of roads	Number Kilometres of municipal roads graded	Number	2 912. 08	2400 kilometres of municipal roads graded	2400	2904. 35	G	None	None	Monthl y reports
4 5	Comm unity Service s Depart ment	Optimise and sustain infrastruc ture services	Parks & gardens	Number of municipal parks and gardens maintained	Number	18	18 municipal parks and gardens maintained	18	18	G	None	None	Weekly mainte nance place and checkli st

Table 3: Year-end result for the Basic Service Delivery and Infrastructure Services KPA for 2021/22

	Respo	Strategi			Descrip			Υ	ear to Da	ate Va	lues ending June	e 2022	
R ef	nsible Depart ment	C Objectiv e	Programme	KPI Name	tion of Unit of Measur ement	Bas eline	Revised Annual Target	Revi sed Targ et	Actu al	Rat ing	Reason for Deviation	Correctiv e Measure s Taken	Sourc e of Eviden ce
4 6	Electric al Engine ering Service s Depart ment	Optimise and sustain infrastruc ture services	Electricity infrastructure maintenance	Replacement of traffic lights control boxes	%	-	100% Replacement of traffic lights control boxes	100 %	0 %	R	Appointment could not go ahead because of NT moratorium on appointments. Tenders have been called and quotes received but could not be evaluated.	No expenditu re because Service Provider not appointed	Quarte rly reports
7	Electric al Engine ering Service s Depart ment	Optimise and sustain infrastruc ture services	Electricity network maintenance and refurbishmen t	R-value spent on maintenance of the electricity infrastructure	Number	8 173 396	R19 661 733.00 spent on maintenance of the electricity infrastructure	1966 1733	1856 1237	R	The electrical distribution area had a problem with 2 MVA transformers blowing, unfortunately the availability of these transformers	Stores needs to plan better lead- times on the replacing of transform ers as	Quarte rly reports

Table 3: Year-end result for the Basic Service Delivery and Infrastructure Services KPA for 2021/22

	Respo	Strategi			Descrip			Υ	ear to D	ate Va	lues ending June	e 2022	
R ef	nsible Depart ment	c Objectiv e	Programme	KPI Name	tion of Unit of Measur ement	Bas eline	Revised Annual Target	Revi sed Targ et	Actu al	Rat ing	Reason for Deviation	Correctiv e Measure s Taken	Sourc e of Eviden ce
											at the stores stopped us from drawing new transformers for replacement and we had to make extensive usage of our rings to accommodate this. There is a total of 6 outstanding transformers that need to be drawn from the stores and was not available due to delivery times, if transformers	stock items or increase their minimum stock on the 2 MVA transform ers.	

Table 3: Year-end result for the Basic Service Delivery and Infrastructure Services KPA for 2021/22

	Respo	Strategi			Descrip			Υ	ear to Da	ate Va	lues ending June	e 2022	
R ef	nsible Depart ment	c Objectiv e	Programme	KPI Name	tion of Unit of Measur ement	Bas eline	Revised Annual Target	Revi sed Targ et	Actu al	Rat ing	Reason for Deviation	Correctiv e Measure s Taken	Sourc e of Eviden ce
											were available the spending of the variance would have been accommodate d.		
4 8	Comm unity Service s Depart ment	Enhance Sustaina ble environm ent and social develop ment	Library Services	# of Library users	Number	32 499	36000 Library users	3600 0	4115 9	G2	Library users are gaining confidence as COVID-19 subsides and are returning to the libraries.	None	Tattlet ape statisti cs (5 librarie s) Monthl y Report s (5 librarie s)
5 0	Engine ering Service	Improve access to affordabl	Tzaneen Testing Ground	% of ablution block, offices and storage	%	New	100% of ablution block, offices	N/A	N/A	N/A	N/A	N/A	N/A

Table 3: Year-end result for the Basic Service Delivery and Infrastructure Services KPA for 2021/22

	Respo	Strategi			Descrip			Υ	ear to D	ate Va	lues ending June	e 2022	
R ef	nsible Depart ment	c Objectiv e	Programme	KPI Name	tion of Unit of Measur ement	Bas eline	Revised Annual Target	Revi sed Targ et	Actu al	Rat ing	Reason for Deviation	Correctiv e Measure s Taken	Sourc e of Eviden ce
	s Depart ment	e and sustaina ble services		facilities constructed			and storage facilities constructed						
5 1	Engine ering Service s Depart ment	Improve access to affordabl e and sustaina ble services	Civic Centre roof	% of roof revamped at Civic Centre	%	New	100% of roof revamped at Civic Centre	100 %	30 %	R	Slow progress by contractor	Penalties or extension of time	Progre ss report. Compl etion certific ate.
5 2	Engine ering Service s Depart ment	Improve access to affordabl e and sustaina ble services	Supply and Installation of High Mast lights	Number of High Mast lights erected at Nkowankowa , Petanenge, Zangoma/Ma riveni, Moime/Shikw ambana, Lusaka,	Number	-	7 High Mast lights erected at Nkowankowa , Petanenge, Zangoma/Ma riveni, Moime/Shikw ambana, Lusaka, Sethong and Moleketla	N/A	N/A	N/A	N/A	N/A	N/A

Table 3: Year-end result for the Basic Service Delivery and Infrastructure Services KPA for 2021/22

	Respo	Strategi			Descrip			Y	ear to Da	ate Va	lues ending June	e 2022	
R ef	nsible Depart ment	c Objectiv e	Programme	KPI Name	tion of Unit of Measur ement	Bas eline	Revised Annual Target	Revi sed Targ et	Actu al	Rat ing	Reason for Deviation	Correctiv e Measure s Taken	Sourc e of Eviden ce
				Sethong and Moleketla									
5 3	Engine ering Service s Depart ment	Improve access to affordabl e and sustaina ble services	Power generator for Booster Pump	% of power generators supplied and installed for Aqua Park Booster Pump Station	%	-	100% of power generators supplied and installed for Aqua Park Booster Pump Station	100	100 %	G	None	None	N/A
5 4	Engine ering Service s Depart ment	Optimise and sustain infrastruc ture services	Fleet management system	% of fleet management systems procured	%	-	100% of fleet management systems procured	100	0 %	R	No re- advertisement due to letter from National Treasury	Tender to be advertise d in the next quarter	Progre ss Report. Appoin tment letter. Installa tion certific ate.

Table 3: Year-end result for the Basic Service Delivery and Infrastructure Services KPA for 2021/22

	Respo	Strategi			Descrip			Υ.	ear to Da	ate Va	lues ending June	e 2022	
R ef	nsible Depart ment	C Objectiv e	Programme	KPI Name	tion of Unit of Measur ement	Bas eline	Revised Annual Target	Revi sed Targ et	Actu al	Rat ing	Reason for Deviation	Correctiv e Measure s Taken	Sourc e of Eviden ce
5 5	Engine ering Service s Depart ment	Optimise and sustain infrastruc ture services	Waste Removal Truck	Number of Waste Removal Trucks procured	Number	-	1 x waste removal truck procured and delivered	1	0	R	National Treasury letter to suspend advertisement of new tenders	Truck to be procured in the next FY	Deliver y note.
5	Engine ering Service s Depart ment	Improve access to affordabl e and sustaina ble services	Trailer for Traffic Officers	Number of Trailers for Traffic Officers Procured	Number	-	1 x Trailer for Traffic Officers procured and delivered	1	0	R	Suspension of tenders by NT	Tender to be implemen ted in the next FY	Deliver y note.
5 7	Engine ering Service s Depart ment	Improve access to affordabl e and sustaina ble services	Vehicle for the Mayor	Number of Vehicles Procured for the Mayor	Number	-	1 * Vehicle of the Mayor procured	1	0	R	Suspension of tenders by NT	To be procured in 2022/23	Deliver y note.

Table 3: Year-end result for the Basic Service Delivery and Infrastructure Services KPA for 2021/22

	Danes	Ctuata a:			Descrip			Υ	ear to Da	ate Va	lues ending June	e 2022	
R ef	Respo nsible Depart ment	Strategi c Objectiv e	Programme	KPI Name	tion of Unit of Measur ement	Bas eline	Revised Annual Target	Revi sed Targ et	Actu al	Rat ing	Reason for Deviation	Correctiv e Measure s Taken	Sourc e of Eviden ce
5 8	Engine ering Service s Depart ment	Improve access to affordabl e and sustaina ble services	Vehicle for the Speaker	Number of Vehicles Procured for the Speaker	Number	-	1 x Vehicle of the speaker procured	1	0	R	Suspension of tenders by NT	Implemen t in the next FY	Deliver y note.
5 9	Corpor ate Service s Depart ment	Improve access to affordabl e and sustaina ble basic services	IT Equipment	Number of IT equipment purchased	Number	-	75 laptops procured	75	62	R	Not all councillors have enlisted their names yet to commit so that the allocated allowances for telephone/communication can be used to procure the laptops. 7 traditional authority representative	The outstanding councillors will be followed up.	Financi al Report and Deliver y note

Table 3: Year-end result for the Basic Service Delivery and Infrastructure Services KPA for 2021/22

	Respo	Strategi			Descrip			Υ	ear to Da	ate Va	lues ending Jun	e 2022	
R ef	nsible Depart ment	C Objectiv e	Programme	KPI Name	tion of Unit of Measur ement	Bas eline	Revised Annual Target	Revi sed Targ et	Actu al	Rat ing	Reason for Deviation	Correctiv e Measure s Taken	Sourc e of Eviden ce
											s will not be included in this arrangement because they are not recipient of the allowance.		
6 0	Office of the Chief Financi al Officer	Optimise and sustain infrastruc ture services	Office furniture	Number Office furniture purchased	Number	100 %-	20 office furniture purchased	10	84	G	Purchase of new furniture for PED offices	Request for new furniture is done through Assets office who verify if there is a need.	Order docum ents
1 5 1	Engine ering Service s	Improve access to affordabl e and sustaina	Rehabilitation of Boundary Street in Tzaneen	Rehabilitatio n of Boundary Street in Tzaneen	Number	New	Rehabilitatio n of Boundary Street in Tzaneen	1.4	1.4	G	None	None	Compl etion Certific ate

Table 3: Year-end result for the Basic Service Delivery and Infrastructure Services KPA for 2021/22

	Respo	Strategi			Descrip			Υ	ear to Da	ate Va	lues ending June	e 2022	
R ef	nsible Depart ment	c Objectiv e	Programme	KPI Name	tion of Unit of Measur ement	Bas eline	Revised Annual Target	Revi sed Targ et	Actu al	Rat ing	Reason for Deviation	Correctiv e Measure s Taken	Sourc e of Eviden ce
	Depart ment	ble services											
1 5 2	Electric al Engine ering Service s Depart ment	Improve access to affordabl e and sustaina ble services	Electrification of Senakwe	% of Electrification of Senakwe	%	32.6	100% completion (35 Units)	100	0 %	R	SCMU has not finalized the appointment of a contractor, due to the temporal suspension of tendering by the National Treasury	Appointm ent of a contractor to be finalized, once the SCM process has been finalized, and the project will be complete d 2022/23 financial year.	Appoin tment Letter Contra ctor Progre ss Report Compl etion Certific ate
1 5 3	Electric al Engine ering	Improve access to affordabl e and	Electrification of Runnymede	% of Electrification of Runnymede	%	60,6	100% completion (91 Units)	100 %	100 %	G	None	None	Progre ss Report Compl

Table 3: Year-end result for the Basic Service Delivery and Infrastructure Services KPA for 2021/22

	Respo	Strategi			Descrip			Υ	ear to Da	ate Va	ues ending June	e 2022	
R ef	nsible Depart ment	c Objectiv e	Programme	KPI Name	tion of Unit of Measur ement	Bas eline	Revised Annual Target	Revi sed Targ et	Actu al	Rat ing	Reason for Deviation	Correctiv e Measure s Taken	Sourc e of Eviden ce
	Service s Depart ment	sustaina ble services											etion Certific ate
1 5 4	Electric al Engine ering Service s Depart ment	Improve access to affordabl e and sustaina ble services	Electrification of Bokgaga phase1	% of Electrification of Bokgaga phase1	%	93,2 5	100% completion (60 Units)	100 %	100 %	G	None	None	Compl etion Certific ate
1 5 5	Electric al Engine ering Service s Depart ment	Improve access to affordabl e and sustaina ble services	Electrification of Pelana	% of Electrification of Pelana	%	87	100% completion (230 Units)	100 %	100 %	G	None	None	Compl etion Certific ate

Table 3: Year-end result for the Basic Service Delivery and Infrastructure Services KPA for 2021/22

	Respo	Strategi			Descrip			Y	ear to Da	ate Va	lues ending June	e 2022	
R ef	nsible Depart ment	c Objectiv e	Programme	KPI Name	tion of Unit of Measur ement	Bas eline	Revised Annual Target	Revi sed Targ et	Actu al	Rat ing	Reason for Deviation	Correctiv e Measure s Taken	Sourc e of Eviden ce
1 5 6	Electric al Engine ering Service s Depart ment	Improve access to affordabl e and sustaina ble services	Electrification of Musiphani	% of Electrification of Musiphani	%	93,2 5	100% completion (96 Units)	100 %	100 %	G	None	None	Compl etion Certific ate
1 5 7	Electric al Engine ering Service s Depart ment	Improve access to affordabl e and sustaina ble services	Electrification of Sonkwane	% of Electrification of Sonkwane	%	95,5	100% completion (55 Units)	100 %	100	G	None	None	Compl etion Certific ate
1 5 8	Electric al Engine ering Service s	Optimise and sustain infrastruc ture services	Km of overhead electricity lines rebuilt	Km of overhead electricity lines rebuilt	Number	0	Km of overhead electricity lines rebuilt	19.2 km	20.08 9 km	G	Measured km longer than estimated km during planning phase	None	Compl etion Certific ate

Table 3: Year-end result for the Basic Service Delivery and Infrastructure Services KPA for 2021/22

	Respo	Strategi			Descrip			Υ	ear to Da	ate Val	lues ending Jun	e 2022	
R ef	nsible Depart ment	C Objectiv e	Programme	KPI Name	tion of Unit of Measur ement	Bas eline	Revised Annual Target	Revi sed Targ et	Actu al	Rat ing	Reason for Deviation	Correctiv e Measure s Taken	Sourc e of Eviden ce
	Depart ment												
1 5 9	Electric al Engine ering Service s Depart ment	Optimise and sustain infrastruc ture services	Replacing 2x15 MVA 66/11 kv Transformers with 2x20 MVA at Tzaneen main sub in Phases 3 of 3	% of Replacing 2x15 MVA 66/11 kv Transformers with 2x20 MVA at Tzaneen main sub in Phases 3 of 3	%	70,2	Physical Construction (Emerging 100%)	100 %	100 %	G	None	None	Compl etion Certific ate
1 6 0	Electric al Engine ering Service s Depart ment	Optimise and sustain infrastruc ture services	Rebuilding of the Greenfrog to Haenertsburg 11kV Feeder(2.3k m)	% of Rebuilding of the Greenfrog to Haenertsbur g 11kV Feeder(2.3k m)	%	99,1	Rebuilding of the Greenfrog to Haenertsbur g 11kV Feeder(2.3k m) 100%	100 %	100 %	G	None	None	Progre ss Report Compl etion Certific ate

Table 3: Year-end result for the Basic Service Delivery and Infrastructure Services KPA for 2021/22

	Respo	Strategi			Descrip			Y	ear to Da	ate Va	lues ending Jun	e 2022	
R ef	nsible Depart ment	C Objectiv e	Programme	KPI Name	tion of Unit of Measur ement	Bas eline	Revised Annual Target	Revi sed Targ et	Actu al	Rat ing	Reason for Deviation	Correctiv e Measure s Taken	Sourc e of Eviden ce
1 6 1	Electric al Engine ering Service s Depart ment	Optimise and sustain infrastruc ture services	Rebuilding of Deeside 11kv line	% Rebuilding of Deeside 11kv line	%	90,5 8	Rebuilding of the Deeside 11kV Feeder(1.7k m) 100%	100 %	100 %	G	None	None	14543 0
1 6 2	Electric al Engine ering Service s Depart ment	Optimise and sustain infrastruc ture services	Rebuilding of California 11kv lines	% of Rebuilding of California 11kv lines	%	New	Rebuilding of California 11kV Feeder(4.9k m) 100%	100 %	100 %	G	None	None	Progre ss Report Compl etion Certific ate
1 6 3	Electric al Engine ering Service s	Optimise and sustain infrastruc ture services	Rebuilding of Yarmona /Shivulari 11kv line	% Rebuilding of Yarmona /Shivulari 11kv line	%	New	Rebuilding of Yarmona /Shivulari 11kv line (1.7km) 100%	100	100 %	G	None	None	Progre ss Report Compl etion

Table 3: Year-end result for the Basic Service Delivery and Infrastructure Services KPA for 2021/22

	Daana	Strategi			Descrip			Υ	ear to Da	ate Va	lues ending Jun	e 2022	
R ef	Respo nsible Depart ment	c Objectiv e	Programme	KPI Name	tion of Unit of Measur ement	Bas eline	Revised Annual Target	Revi sed Targ et	Actu al	Rat ing	Reason for Deviation	Correctiv e Measure s Taken	Sourc e of Eviden ce
	Depart ment												Certific ate
1 6 4	Electric al Engine ering Service s Depart ment	Optimise and sustain infrastruc ture services	Rebuilding of Letaba Feeder 33KV line	% of Rebuilding of Letaba Feeder 33KV line	%	New	Rebuilding of Letaba Feeder 33KV line (2.3km) 100%	100 %	100 %	G	Measured distance was longer than the estimated distance	More km were construct ed	Progre ss Report Compl etion Certific ate
1 6 5	Electric al Engine ering Service s Depart ment	Optimise and sustain infrastruc ture services	Refurbishme nt of the Ebenezer 33kV Feeder PH 3	% Refurbishme nt of the Ebenezer 33kV Feeder PH 3	%	8	Refurbishme nt of the Ebenezer 33kV Feeder (3,3km) PH 3 100%	100 %	100 %	G	None	None	Compl etion Certific ate
1 6 6	Electric al Engine ering	Optimise and sustain infrastruc	Refurbishme nt of the Ebenezer	% Refurbishme nt of the Ebenezer	%	New	Refurbishme nt of the Ebenezer 33kV Feeder	100 %	100 %	G	None	None	Compl etion Certific ate

Table 3: Year-end result for the Basic Service Delivery and Infrastructure Services KPA for 2021/22

	Respo	Strategi			Descrip			Υ	ear to Da	ate Va	ues ending June	2022	
R ef	nsible Depart ment	c Objectiv e	Programme	KPI Name	tion of Unit of Measur ement	Bas eline	Revised Annual Target	Revi sed Targ et	Actu al	Rat ing	Reason for Deviation	Correctiv e Measure s Taken	Sourc e of Eviden ce
	Service s Depart ment	ture services	33kV Feeder PH 2	33kV Feeder PH 2			(3,1km) PH 2 100%						
1 6 7	Electric al Engine ering Service s Depart ment	Optimise and sustain infrastruc ture services	Installing 33KV voltage regulator on the 33kV Haenertsburg ring (100%)	% of installing 33KV voltage regulator on the 33kV Haenertsbur g ring (100%)	%	17,8	Installing 33KV voltage regulator on the 33kV Haenertsbur g ring (100%)	100 %	0 %	R	The project cannot be implemented due to insufficient budget, caused by material price escalation due to the current economic climate. Since the voltage regulator is imported the procurement price is linked to the Rand and Dollar exchange and	Identify alternatives of strengthe ning the network and replace the voltage regulator project with.	Compl etion Certific ate

Table 3: Year-end result for the Basic Service Delivery and Infrastructure Services KPA for 2021/22

	Respo	Strategi			Descrip			Υ	ear to D	ate Va	lues ending Jun	e 2022	
R ef	nsible Depart ment	C Objectiv e	Programme	KPI Name	tion of Unit of Measur ement	Bas eline	Revised Annual Target	Revi sed Targ et	Actu al	Rat ing	Reason for Deviation	Correctiv e Measure s Taken	Sourc e of Eviden ce
											as results, the price has increased, making the project not feasibly		
1 6 8	Electric al Engine ering Service s Depart ment	Optimise and sustain infrastruc ture services	Number of 33 &11kV Auto Reclosers x 4	Number of 33 &11kV Auto Reclosers x 4	Number	New	No. of 33 &11kV Auto Reclosers Installed x 4	4	4	G	None	None	GPS Coordi nates Compl etion Certific ate
1 6 9	Electric al Engine ering Service s Depart ment	Optimise and sustain infrastruc ture services	The Provision of Electrical Tools (Operations and Maintenance)	% of the Provision of Electrical Tools (Operations and Maintenance)	%	New	Provision of Electrical Tools (Operations and Maintenance) 100%	100 %	100 %	R	None	None	List of Capital Tools Purcha se Receip t

Table 3: Year-end result for the Basic Service Delivery and Infrastructure Services KPA for 2021/22 Descrip Year to Date Values ending June 2022 Strategi Respo tion of Revised Bas nsible **Programme KPI Name** Unit of **Annual** Correctiv Revi Sourc Objectiv **Depart** eline Measur Target Rat Reason for sed Actu e of ment е ement Targ al ing **Deviation** Measure Eviden s Taken et се Electric Optimise The % the Provision of 100 0 % No request for None List of New al and Provision of Provision of Electrical tools Capital Engine sustain Electrical Electrical Capital Tools Tools Purcha infrastruc Capital Tools Capital Tools (Customer ering Service ture (Customer (Customer retail) 100% se services retail) retail) Receip Depart ment

Table 4 presents a summary of the result as reported by Departments and from this it can be seen that only 59% of the targets are achieved.

Table 4: Basic Service Delivery and Infrastructure Services KPA - Summary of Results for 2021/22												
Colour	Coding	Key to the Colour Codes	No of KPIs/Projects	% in category								
N/A	KPI Not Yet Applicable	KPIs with no targets or actuals in the selected period.	13									
R	KPI Not Met	0% <= Actual/Target <= 66.999%	23	41%								
0	KPI Almost Met	67.000% <= Actual/Target <= 99.999%	2	%								

G	KPI Met	Actual meets Target (Actual/Target = 100%)	27	44%
G2	KPI Well Met	100.001% <= Actual/Target <= 132.999%	1	1%
В	KPI Extremely Well Met	133.000% <= Actual/Target	8	11%
	Total KPIs:		74	100%

The key challenges impacting on the ability of the organisation to achieve the objectives set in terms of the Basic service and infrastructure services KPA were:

- 1. Delays in the appointment of service providers to implement capital projects during the first half of the financial year.
- 2. Project implementation delayed; most projects were only able to commence at the end of the 3rd quarter of the financial year.
- 3. Slow progress on site by the contractor
- 4. Due to the temporal suspension of tendering by the National Treasury most of the projects could not be implemented in the year under review.

2.3 Local Economic Development KPA

The Local Economic Development KPA is aimed at achieving an Increased Income for all; this will be done through the strategic objectives presented below:

- Objective LED 1: Increase Investment in GTM economy.
- Objective LED 2: Create a stable and enabling environment by attracting suitable investors.
- Objective LED 3: Enhanced Integrated Planning

Table 5 presents the progress made in achieving the performance target set for the objectives listed above during the period 1 July 2021 to 30 June 2022, compared to the performance of the previous year.

Tab	le 5: Year-er	nd results	for the Loca	l Economic	Developmen	t KPA for	2021/22						
	Respons	Strateg			Descripti			Yea	ar to Da	te Valu	es ending June	2022	
R ef	ible Departm ent	ic Objecti ve	Program me	KPI Name	on of Unit of Measure ment	Baseli ne	Revised Annual Target	Revis ed Targe t	Actu al	Rati ng	Reason for Deviation	Correct ive Measur es Taken	Source of Evidence
61	Planning and Economic Develop ment Departme nt	Increas e Investm ent in GTM Econom y	Jobs created through municipal LED initiatives and capital projects	# of jobs created through municipal LED initiatives and capital projects	Number	210	100 jobs created through municipal LED initiatives and capital projects	100	1552	G2	None	None	Quarterly reports
62	Planning and Economic Develop ment Departme nt	Increas e Investm ent in GTM Econom y	SMME's supporte d	# of SMME's supporte d	Number	56	100 SMME's supported	100	112	G2	None	None	Quarterly reports
63	Planning and Economic Develop	Increas e Investm ent in	Local reference committe e	# of Local reference committe e	Number	New	4 local reference committee meetings	4	4	G	None	None	Quarterly Report

Tab	le 5: Year-er	nd results t	for the Loca	I Economic	Developmen	t KPA for	2021/22						
	Pagnana	Strateg			Descripti			Yea	ar to Da	te Valu	es ending June	2022	
R ef	Respons ible Departm ent	ic Objecti ve	Program me	KPI Name	on of Unit of Measure ment	Baseli ne	Revised Annual Target	Revis ed Targe t	Actu al	Rati ng	Reason for Deviation	Correct ive Measur es Taken	Source of Evidence
	ment Departme nt	GTM Econom y	meetings held (CWP)	meetings held (CWP)			held (CWP)						
64	Planning and Economic Develop ment Departme nt	Increas e Investm ent in GTM Econom y	LIBRA education meeting	# of LIBRA education meeting held	Number	New	4 LIBRA education meeting held	4	10	R	None	None	Quarterly target(Notice s, attendance register and the minutes)
65	Planning and Economic Develop ment Departme nt	Increas e Investm ent in GTM Econom y	Agricultur e Expo	# Agricultur al EXPO	Number	New	1 agricultur al EXPO	1	1	G	None	None	Quarterly reports
66	Engineeri ng Services Departme nt	Increas e Investm ent in GTM Econom y	Active of jobs created through municipal EPWP projects	Number active of jobs created through municipal EPWP	Number	966.62	808 active of jobs created through municipal EPWP projects	808	808	R	None	None	EPWP Beneficiary list Capital project jobs register

Tab	le 5: Year-er	nd results t	for the Loca	I Economic	Developmen	t KPA for	2021/22						
	Pagnana	Straton			Descripti			Yea	ar to Da	te Valu	es ending June	2022	
R ef	Respons ible Departm ent	Strateg ic Objecti ve	Program me	KPI Name	on of Unit of Measure ment	Baseli ne	Revised Annual Target	Revis ed Targe t	Actu al	Rati ng	Reason for Deviation	Correct ive Measur es Taken	Source of Evidence
				projects (NKPI)(F ull time equivalen t)									
67	Greater Tzaneen Economic Develop ment Agency	Increas e Investm ent in GTM Econom y	Investme nt attraction	# of committe d investors attracted through GTEDA	Number	2	1 committed investor attracted through GTEDA	1	2	G	None	None	Quarterly reports (Singed agreements and commitment letters)
68	Greater Tzaneen Economic Develop ment Agency	Increas e Investm ent in GTM Econom y	SMME Supporte d	# of SMME developm ent and support	Number	56	9 SMME developm ent and support	9	15	В	None	None	Quarterly Reports (Seminar report. Signed attendance register.)
69	Greater Tzaneen Economic Develop	Increas e Investm ent in GTM	Agricultur al Business Incubator	# of LED projects implemen ted through	Number	-	15(Trainin g, business developm ent)	15	54	В	None	None	Quarterly reports

	Respons	Strateg			Descripti			Yea	ar to Da	te Valu	es ending June	2022	
R ef	ible Departm ent	ic Objecti ve	Program me	KPI Name	on of Unit of Measure ment	Baseli ne	Revised Annual Target	Revis ed Targe t	Actu al	Rati ng	Reason for Deviation	Correct ive Measur es Taken	Source of Evidence
	ment Agency	Econom y		Agricultur al Business Incubator									
70	Greater Tzaneen Economic Develop ment Agency	Increas e Investm ent in GTM Econom y	Promotio nal Events	# Promotio nal events attended and exhibited	Number	2	promotion al events attended and exhibited	2	8	В	None	None	Quarterly Reports (Signed attendance register. Exhibition report)
71	Greater Tzaneen Economic Develop ment Agency	Increas e Investm ent in GTM Econom y	Workplac e Skills Develop ment Plan	Number Workplac e Skills Develop ment Plan (WSP) submitted to LG Seta by 30 April	Number	196%	workplace Skills Developm ent Plan (WSP) submitted to LG Seta by 30 April	1	1	G	None	None	Quarterly Report ("WSP Proof of submission" Registration)

	Respons	Strateg			Descripti			Yea	ar to Da	te Value	es ending June	2022	
R ef	ible Departm ent	ic Objecti ve	Program me	KPI Name	on of Unit of Measure ment	Baseli ne	Revised Annual Target	Revis ed Targe t	Actu al	Rati ng	Reason for Deviation	Correct ive Measur es Taken	Source of Evidence
72	Greater Tzaneen Economic Develop ment Agency	Increas e Investm ent in GTM Econom y	Annual Report	Number of Annual Report submitted to the municipal ity by 15 January	Number	1	1 Annual Report submitted to the municipali ty by 15 January	1	1	G	None	None	Quarterly Report (Annual Report)
73	Greater Tzaneen Economic Develop ment Agency	Increas e Investm ent in GTM Econom y	GTEDA business plan	# of Submissi on of the GTEDA business plan to GTM	Number	-	Submissio n of the GTEDA business plan to GTM	1	1	G	None	None	Quarterly Report
74	Greater Tzaneen Economic Develop ment Agency	Increas e Investm ent in GTM Econom y	Strategic Risk mitigated	Number of Strategic Risk mitigated	Number	2	5 strategic Risk mitigated	5	2	R	Variance was due to those risks that have the financial implications pending Going Concern	Board has accepte d the risk as is and will be mitigate d	Quarterly Report (Risk Monitoring Report)

	Respons	Strateg			Descripti			Yea	ar to Da	te Valu	es ending June	2022	
R ef	ible Departm ent	ic Objecti ve	Program me	KPI Name	on of Unit of Measure ment	Baseli ne	Revised Annual Target	Revis ed Targe t	Actu al	Rati ng	Reason for Deviation	Correct ive Measur es Taken	Source of Evidence
											issues ie Risk no 1(Going Concern, Risk no 7(Inability to secure inducive and Risk no 6(Insufficient human capital and lack of staff retention policy.	pending Going concern once is resolve d	
75	Greater Tzaneen Economic Develop ment Agency	Increas e Investm ent in GTM Econom y	Audited Financial Statemen t	Number of Audited Financial Statemen t submitted to AGSA by 31 August	Number	0	1 Audited Financial Statement submitted to AGSA by 31 August	1	1	G	None	None	Quarterly Report (AFS submitted to AGSA)

	Respons	Strateg			Descripti			Yea	ar to Da	te Valu	es ending June	2022	
R ef	ible Departm ent	ic Objecti ve	Program me	KPI Name	on of Unit of Measure ment	Baseli ne	Revised Annual Target	Revis ed Targe t	Actu al	Rati ng	Reason for Deviation	Correct ive Measur es Taken	Source of Evidence
76	Greater Tzaneen Economic Develop ment Agency	Increas e Investm ent in GTM Econom y	Annual Budget	#Annual Budget Approved by May	Number	New	1 Annual Budget Approved by May	1	1	G	None	None	Quarterly Report (Annual Budget Approved)
77	Greater Tzaneen Economic Develop ment Agency	Increas e Investm ent in GTM Econom y	Waste Manage ment for SMME	# LED projects implemen ted Waste Manage ment for SMMEs	Number	7	4 LED projects implement ed Waste Managem ent for SMMEs	4	4	G	None	None	Quarterly Reports (Training reports. Signed attendance register)
78	Greater Tzaneen Economic Develop ment Agency	Increas e Investm ent in GTM Econom y	Budget Spent	% Budget Spent	%	New	100% Budget Spent	100	94 %	R	The variance was due to under spending on board travel and Accommodat ions, members	re adjustm ent of the budget and excess Funds will be	Quarterly Reports(Fina ncial Report)

Tab	le 5: Year-er	nd results	for the Loca	I Economic	Developmen	KPA for	2021/22						
	Respons	Strateg			Descripti			Yea	ar to Da	te Valu	es ending June	2022	
R ef	ible Departm ent	ic Objecti ve	Program me	KPI Name	on of Unit of Measure ment	Baseli ne	Revised Annual Target	Revis ed Targe t	Actu al	Rati ng	Reason for Deviation	Correct ive Measur es Taken	Source of Evidence
											were attending meetings virtual	used for core busines s	
79	Greater Tzaneen Economic Develop ment Agency	Increas e Investm ent in GTM Econom y	SMME's assisted with registratio n	# of SMME's assisted with registratio n	Number	New	40 SMME's assisted with registratio n	40	77	G	None	None	Quarterly Report (CIPC registration report)
80	Greater Tzaneen Economic Develop ment Agency	Increas e Investm ent in GTM Econom y	Internal Audits Conducte d	# Internal Audits Conducte d	Number	4	4 Internal Audits Conducte d	4	4	R	None	None	Quarterly Report
81	Greater Tzaneen Economic Develop ment Agency	Increas e Investm ent in GTM	Tzaneen Farmer Supporte d	# LED projects implemen ted Tzaneen Farmer	Number	-	20(trainin g farmers on governan ce and complianc	20	50	В	None	None	Quarterly reports (Signed attendance register.

	Deenene	Ctrotor			Descripti			Yea	ar to Da	te Value	es ending June	2022	
R ef	Respons ible Departm ent	Strateg ic Objecti ve	Program me	KPI Name	on of Unit of Measure ment	Baseli ne	Revised Annual Target	Revis ed Targe t	Actu al	Rati ng	Reason for Deviation	Correct ive Measur es Taken	Source of Evidence
		Econom		Support			e,						Training
		У		Facility			technical						reports)
							training						
							on productio						
							n and						
							financial						
							managem						
							ent)						

Table 2 presents a summary of the results for the Local Economic Development KPA, from this it can be seen that only 76.1% of the targets set were achieved,

Table 2: L	ocal Economic Development KPA - Summary of	Results for 2021/22		
Colour	Key to the Colour Codes	Coding	No of KPIs/Projects	% in Category
N/A	KPI Not Yet Applicable	KPIs with no targets or actuals in the selected period.	0	0%
R	KPI Not Met	0% <= Actual/Target <= 66.999%	5	23.8%
0	KPI Almost Met	67.000% <= Actual/Target <= 99.999%	0	0
G	KPI Met	Actual meets Target (Actual/Target = 100%)	10	47.6%
G2	KPI Well Met	100.001% <= Actual/Target <= 132.999%	2	9.5%

В	KPI Extremely Well Met	133.000% <= Actual/Target	4	19%
	Total KPIs:		21	100%

The key challenges impacting on the ability of the organisation to achieve the objectives set in terms of the Local Economic Development KPA are:

- 1. **GTEDA:** strategic Risk mitigated-Q4: Variance was due to those risks that have the financial implications pending Going Concern issues ie Risk no 1 (Going Concern, Risk no 7 (Inability to secure inducive and Risk no 6 (Insufficient human capital and lack of staff retention policy.
- 2. GTEDA: Budget Spent- under spending on board travel and Accommodations, members were attending meetings virtual
- 3. **GTEDA:** Internal Audits Conducted-Internal Audit is in the process of finalizing audit of financial performance
- 4. **EPWP** target not reached due to poor planning in the last quarter and proper planning to be done on the next financial year

2.4 Financial Viability KPA

The Local Economic Development KPA is aimed at achieving an Increased Financial Viability; this will be done through the strategic objectives presented below:

- Objective FV 1: Increase Financial Viability
- Objective FV 2: Optimize and sustain infrastructure investment and services

Table 5 presents the progress made in achieving the performance target set for the objectives listed above during the period 1 July 2021 to 30 June 2022, compared to the performance of the previous year.

Table 3: Year-end result for the Financial Viability KPA for 2021/22

	Responsi	Strategi			Descriptio		Revised	Y	ear to D	ate Valu	es ending Jun	e 2022	
Re f	ble Departme nt	c Objecti ve	Program me	KPI Name	n of Unit of Measurem ent	Baseli ne	Annual Target	Revise d Target	Actu al	Ratin g	Reason for Deviation	Corrective Measures Taken	Source of Evidence
82	Office of the Chief Financial Officer	Increas e Financia I viability	Budget Managem ent	Number Annual Budget submitted to Council by 31 May	N/A	1	1 Annual Budget submitted to Council by 31 May	1	1	G	None	None	Quarterly reports
83	Office of the Chief Financial Officer	Increas e Financia I viability	Revenue Managem ent	# of properties on Valuation roll billed for assessme nt rates	N/A	•	15165 properties on Valuation roll billed for assessme nt rates	15165	1802 6	В	New developmen ts and subdivisions	None	Monthly Billing report Valuation Roll Summary
84	Office of the Chief Financial Officer	Increas e Financia I viability	Asset and inventory managem ent	Number of assets update schedules	Number	New	Updated schedule of assets changes and 1 final assets register	12	12	R	None	None	Assests management monthly report

Table 3: Year-end result for the Financial Viability KPA for 2021/22

_	Responsi	Strategi			Descriptio		Revised	Y	ear to D	ate Valu	es ending Jun	e 2022	
Re f	ble Departme nt	c Objecti ve	Program me	KPI Name	n of Unit of Measurem ent	Baseli ne	Annual Target	Revise d Target	Actu al	Ratin g	Reason for Deviation	Corrective Measures Taken	Source of Evidence
85	Office of the Chief Financial Officer	Increas e Financia I viability	Annual Asset Verificatio n report concluded	Number of Annual Asset Verificatio n report concluded by 31 Aug	Number	New	1 Annual Asset Verificatio n report concluded by 31 Aug	1	0	R	Challenges with new system (Sebata System) which is MSCOA compliant. See attached request for extension letter.	Assets verification will be submitted in September as the AFS will also be submitted in September	Asset Verification Report Acknowledgem ent of receipt by AG
86	Office of the Chief Financial Officer	Increas e Financia I viability	SCM	% of appointed service providers since advertising of goods and services	Percentage	100%-	100% of adjudicate d bids over closed bids that has been advertised	100	100	G	None	None	SCM Calculation: Total number of bids adjudicated divided by total number of bids advertised

Table 3: Year-end result for the Financial Viability KPA for 2021/22

	Responsi	Strategi			Descriptio		Revised	Y	ear to D	ate Valu	es ending Jun	e 2022	
Re f	ble Departme nt	c Objecti ve	Program me	KPI Name	n of Unit of Measurem ent	Baseli ne	Annual Target	Revise d Target	Actu al	Ratin g	Reason for Deviation	Corrective Measures Taken	Source of Evidence
87	Office of the Chief Financial Officer	Increas e Financia I viability	Compliant in-year SCM reports submitted on time to Council and Treasury	Number of compliant in-year SCM reports submitted on time to Council and Treasury	N/A	New	12 SCM reports	12	12	R	None	None	SCM Monthly Report
88	Office of the Chief Financial Officer	Increas e Financia I viability	Cost coverage	Cost coverage	N/A	-	1,5 Cost Coverage	1.5	1.57	G	None	None	Bi Annual - income and expenditure reports Ratio calculation
89	Office of the Chief Financial Officer	Increas e Financia I viability	Revenue collection	% of revenue collected (revenue billed over revenue collected)	N/A	-	80% revenue collected (revenue billed over revenue collected)	80	93	В	Payment of Eskom account R42m	None	Financial reports

Table 3: Year-end result for the Financial Viability KPA for 2021/22

	Responsi	Strategi			Descriptio		Revised	Y	ear to D	ate Valu	es ending Jun	e 2022	
Re f	ble Departme nt	c Objecti ve	Program me	KPI Name	n of Unit of Measurem ent	Baseli ne	Annual Target	Revise d Target	Actu al	Ratin g	Reason for Deviation	Corrective Measures Taken	Source of Evidence
90	Office of the Chief Financial Officer	Increas e Financia I viability	Debt coverage ratio	Debt coverage ratio (operating income divided by debts service owing	Ratio	-	18,8 debt coverage ratio (operating income divided by debts service owing	18.8	34.99	G	None	None	Bi Annual - income and expenditure reports Ratio calculation
91	Office of the Chief Financial Officer	Increas e Financia I viability	MFMA reports	Number of S71 reports submitted to the mayor and provincial treasury within 10 working days of start of the month	Number	New	12 S71 reports submitted to the mayor and provincial treasury	12	12	R	None	None	Monthly Section 71 Reports

Table 3: Year-end result for the Financial Viability KPA for 2021/22

	Responsi	Strategi			Descriptio		Revised	Y	ear to D	ate Valu	es ending Jun	e 2022	
Re f	ble Departme nt	c Objecti ve	Program me	KPI Name	n of Unit of Measurem ent	Baseli ne	Annual Target	Revise d Target	Actu al	Ratin g	Reason for Deviation	Corrective Measures Taken	Source of Evidence
92	Office of the Chief Financial Officer	Increas e Financia I viability	S52 reports submitted to Council	Number of S52 reports submitted to Council within 30 days of the end of each quarter	Number	New	4 S52 reports submitted to Council within 30 days of the end of each quarter	4	4	G	None	None	Sec 52 Quarterly reports
93	Office of the Municipal Manager	Increas e Financia I viability	S72 reports submitted to Council and provincial treasury	Number of S72 reports submitted to Council and provincial treasury after assessme nt by the accounting officer by	Number	1	1 S72 reports submitted to Council and provincial treasury after assessme nt by the accounting officer by 25 January	1	1	G	None	None	Mid-year report

Table 3: Year-end result for the Financial Viability KPA for 2021/22

	Responsi	Strategi			Descriptio		Revised	Y	ear to D	ate Valu	es ending Jun	e 2022	
Re f	ble Departme nt	c Objecti ve	Program me	KPI Name	n of Unit of Measurem ent	Baseli ne	Annual Target	Revise d Target	Actu al	Ratin g	Reason for Deviation	Corrective Measures Taken	Source of Evidence
				25 January									
94	Office of the Chief Financial Officer	Increas e Financia I viability	Adjustmen t Budget reports submitted to Council in terms of S28	Number of Adjustmen t Budget reports submitted to Council in terms of S28	Number	New	Adjustmen t Budget reports submitted to Council in terms of \$28	1	1	G	None	None	Council Resolution
95	Office of the Chief Financial Officer	Increas e Financia I viability	Annual financial statements submitted to the A-G within the prescribed timeframe s	Number of annual financial statement s submitted to the A-G within the prescribed timeframe s	Number	1	AFS submitted to A-G 31/08/21	1	0	R	Challenges experienced with the finalization of the 2020 /2021 AFS due to the implementati on of MSCOA and identification of incorrect	Proof of submission AFS submission and letters sent to Treasury, COGHSTA and AG	AFS

Table 3: Year-end result for the Financial Viability KPA for 2021/22

	Responsi	Strategi			Descriptio		Revised	Y	ear to D	ate Valu	es ending Jun	e 2022	
Re f	ble Departme nt	c Objecti ve	Program me	KPI Name	n of Unit of Measurem ent	Baseli ne	Annual Target	Revise d Target	Actu al	Ratin g	Reason for Deviation	Corrective Measures Taken	Source of Evidence
											allocations of transactions		
96	Office of the Municipal Manager	Increas e Financia I viability	Draft Annual Performan ce report submitted within regulated time	Number of Draft Annual Performan ce report submitted within regulated time	Number	New	Draft Annual Performan ce report to AG by 31/08/21	1	0	R	Challenges experienced with the finalization of the 2020 /2021 AFS due to the implementati on of MSCOA and identification of incorrect allocations of transactions	APR will be submitted on the 13th September 2021 to the relevant stakeholder s, the letters of extension were communicat ed to Treasury, COGHSTA and AGSA	APR

Table 3: Year-end result for the Financial Viability KPA for 2021/22

	Responsi	Strategi			Descriptio		Davisad	Y	ear to D	ate Valu	es ending Jun	e 2022	
Re f	ble Departme nt	c Objecti ve	Program me	KPI Name	n of Unit of Measurem ent	Baseli ne	Revised Annual Target	Revise d Target	Actu al	Ratin g	Reason for Deviation	Corrective Measures Taken	Source of Evidence
97	Office of the Chief Financial Officer	Increas e Financia I viability	Personnel Expenditur e	% of personnel budget spent	Percentage	-	100% of personnel budget spent	100	104	R	Reduction in Overtime Spending	None	Financial report
98	Office of the Chief Financial Officer	Increas e Financia I viability	MIG Expenditur e	% of MIG Expenditur e	Percentage	100%	100% of MIG Expenditur e	100	118	G	Increased spending on MIG in the 4th Quarter	None	Grant Expenditure Reports
99	Office of the Chief Financial Officer	Increas e Financia I viability	Maintenan ce Expenditur e	% of maintenan ce budget spent	Percentage	100%	100% of maintenan ce budget spent	100	99	G	Increased spending in maintenanc e of gravel & tarred roads	Increase spending in Council owned vehicles & buildings	Monthly financial report
10	Office of the Chief Financial Officer	Increas e Financia I viability	Capital Expenditur e	% of capital budget spent	Percentage	97.33	100% of capital budget spent	100	71	R	Moratorium on procurement of projects has been lifted and service providers	Interdict on the procuremen t of projects has been lifted and service providers	Financial report

Table 3: Year-end result for the Financial Viability KPA for 2021/22

	Responsi	Strategi		Descriptio		Revised	Y	ear to D	ate Valu	es ending Jun	e 2022	
Re f	ble Departme nt	c Objecti ve	Objecti me KPI Name Measurem r	Baseli ne	Annual Target	Revise d Target	Actu al	Ratin g	Reason for Deviation	Corrective Measures Taken	Source of Evidence	
										appointed late, but less expenditure incurred due to late appointment s made	have been appointed	

Table 2 presents a summary of the results for the Financial Viability KPA, from this it can be seen that only 68% of the targets set were achieved,

Table 2: Financial Viability KPA - Summary of Results for 2021/22							
Colour	Key to the Colour Codes	Coding	No of KPIs/Projects	% in Category			
N/A	KPI Not Yet Applicable	KPIs with no targets or actuals in the selected period.	0	0%			

R	KPI Not Met	0% <= Actual/Target <= 66.999%	5	26%
O	KPI Almost Met	67.000% <= Actual/Target <= 99.999%	1	6%
G	KPI Met	Actual meets Target (Actual/Target = 100%)	11	58%
G2	KPI Well Met	100.001% <= Actual/Target <= 132.999%	0	0%
В	KPI Extremely Well Met	133.000% <= Actual/Target	2	10%
	Total KPIs:		19	100%

The key challenges impacting on the ability of the organisation to achieve the objectives set in terms of the Financial Viability KPA are:

- % of personnel budget spent Reduction in Overtime Spending
- 2. % of maintenance budget spent- Increased spending in maintenance of gravel & tarred roads
- 3. **% of capital budget spent-** Moratorium on procurement of projects has been lifted and service providers appointed late, but less expenditure incurred due to late appointments made
- **4. Number of annual financial statements submitted to the A-G within the prescribed timeframes -** Challenges experienced with the finalization of the 2020 /2021 AFS due to the implementation of MSCOA and identification of incorrect allocations of transactions.
- 5. Number of Draft Annual Performance report submitted within regulated time- Challenges experienced with the finalization of the 2020 /2021 AFS due to the implementation of MSCOA and identification of incorrect allocations of transactions.

2.5 Good Governance and Public Participation KPA

The Good Governance and Public Participation KPA is aimed at achieving a Clean Audit; this will be done through the strategic objectives presented below:

- Objective GG 1: Effective & Efficient Administration
- Objective GG 2: Improved Stakeholder Relations

Table 5 presents the progress made in achieving the performance target set for the objectives listed above during the period 1 July 2021 to 30 June 2022, compared to the performance of the previous year.

R	Respon sible	Strategic	Program		Descripti on of	Baselin	Revised	Yea	r to Dat	e Value	es ending Ju	ne 2022	Source of Evidence
ef	Departm ent	Objectiv e	me	KPI Name	Unit of Measure ment	e e	Annual Target	Revis ed Targ et	Act ual	Rati ng	Reason for Deviation	Correcti ve Measure s Taken	
10 1	Office of the Municipa I Manager	Effective and Efficient administr ation	External Auditing	Number of Improved audit opinion obtained from AG	Number	1 (Unqual ified audit opinion)	1(Unqualifi ed audit opinion)	1	1	G	None	None	A-G Audit report
10 2	Office of the Municipa I Manager	Effective and Efficient administr ation	AG Action Plan	Number of AG Action Plan submitted to Council by 31 January	Number	-	Submit AG Action Plan to Council by 31 January	1	1	G	None	None	A-G Auditing Action Plan
10	Office of the Municipa I Manager	Effective and Efficient administr ation	Audit findings from the Auditor General	Number of audit findings from the Auditor General	Number	-	40 audit findings from the Auditor General	40	42	R	Target not met due to system challenges with the implement ation of Mcsoa	Frequent engagem ents with the service provider to	A-G Report

R	Respon sible	Strategic	Program		Descripti on of	Baselin	Revised	Yea	r to Dat	e Value	es ending Ju	ne 2022	Source of Evidence
ef	Departm ent	Objectiv e	me	KPI Name	Unit of Measure ment	е	Annual Target	Revis ed Targ et	Act ual	Rati ng	Reason for Deviation	Correcti ve Measure s Taken	
												resolve issues	
10 4	Office of the Municipa I Manager	Effective and Efficient administr ation	A-G queries resolved	% of A-G queries resolved	%	-	100% of A-G queries resolved	100	26 %	R	Delays in updating progress	Action plan progress discusse d in manage ment meetings	AGSA Action Plan
10 5	Office of the Municipa I Manager	Effective and Efficient administr ation	Risk Based Internal Audit Plan approved	Number of Risk Based Internal Audit Plan approved	Number	-	1 Risk Based Internal Audit Plan approved	1	1	G	None	None	Council Resolution
10 6	Office of the Municipa I Manager	Effective and Efficient administr ation	PMS report submitted to Audit Committee	Number of PMS report submitted to Audit Committee	Number	-	4 PMS reports submitted to Audit Committee	4	4	G	None	None	SDBIP Quarterly reports

R	Respon sible	Strategic	Program		Descripti on of	Baselin	Revised	Yea	r to Dat	te Value	es ending Ju	ne 2022	Source of Evidence
ef	Departm ent	Objectiv e	me	KPI Name	Unit of Measure ment	е	Annual Target	Revis ed Targ et	Act ual	Rati ng	Reason for Deviation	Correcti ve Measure s Taken	
10 7	Corporat e Services Departm ent	Effective and Efficient administr ation	Developm ent of HR strategy	% of developm ent of HR strategy	%	-	100% of developm ent of HR strategy	100	0 %	R	The HR Strategy could not be developed due to the incapacity of the acting HR Manager during the period of acting.	The HR Strategy will be develope d in the 2022/23 financial year.	Council Resolution
10 8	Office of the Municipa I Manager	Effective and Efficient administr ation	Audit Committee meetings	Number of audit committee meetings held	Number	-	4 audit committee meetings held	4	7	G2	Delays in appointme nt of AC led to 3 meetings held in 1 quarter	None	Quarterly reports
10 9	Office of the Municipa	Effective and Efficient	Risk Assessme nts	Number of risk assessme	Number	-	1 Risk Assessme nt conducted	1	1	G	None	None	Risk Assessment reports

R	Respon sible	Strategic	Program		Descripti on of	Baselin	Revised	Yea	r to Dat	e Value	es ending Ju	ne 2022	Source of Evidence
ef	Departm ent	Objectiv e	me	KPI Name	Unit of Measure ment	е	Annual Target	Revis ed Targ et	Act ual	Rati ng	Reason for Deviation	Correcti ve Measure s Taken	
	l Manager	administr ation		nts conducted									
11 0	Greater Tzaneen Economi c Develop ment Agency	Effective and Efficient administr ation	Board Meeting held	Number of board meetings held	Number	4	4 board meetings held	4	4	G	None	None	Quarterly Reports(invi tation, attendance register and minutes)
11 1	Office of the Municipa I Manager	Effective and Efficient administr ation	Strategic Risk Mitigated	Number of Risk Quarterly Reports submitted to Audit Committee	Number	-	4 Risk Quarterly Reports submitted to Audit Committee	4	4	G	None	None	Risk and compliance Monitoring Report
11 2	Office of the Municipa I Manager	Effective and Efficient administr ation	Risk and complianc e Committee meetings	Number of Risk and complianc e Committee meetings held	Number	-	4 risk and complianc e Committee meetings held	4	4	G	None	None	Risk Committee reports

R	Respon sible	Strategic	Program		Descripti on of	Baselin	Revised	Yea	r to Dat	e Value	es ending Ju	ne 2022	Source of Evidence
ef	Departm ent	Objectiv e	me	KPI Name	Unit of Measure ment	е	Annual Target	Revis ed Targ et	Act ual	Rati ng	Reason for Deviation	Correcti ve Measure s Taken	
11 3	Commun ity Services Departm ent	Effective and Efficient administr ation	Safety and Security	% of cases of theft of council items reported	%	100%	100% of cases of theft of council items reported	100	100 %	G	None	None	Quarterly reports
11 4	Office of the Municipa I Manager	Effective and Efficient administr ation	MPAC quarterly reports	# of MPAC quarterly reports submitted to council	Number	-	4 MPAC quarterly reports submitted to council	4	9	G	None	None	MPAC reports, council resolution
11 5	Corporat e Services Departm ent	Effective and Efficient administr ation	MPAC meetings	Number of MPAC meetings held	Number	-	12 MPAC meetings held	12	13	G	None	None	Agenda, Minutes, and attendance register

R	Respon sible	Strategic	Program		Descripti on of	Baselin	Revised	Yea	r to Dat	e Value	es ending Ju	ne 2022	Source of Evidence
ef	Departm ent	Objectiv e	me	KPI Name	Unit of Measure ment	e	Annual Target	Revis ed Targ et	Act ual	Rati ng	Reason for Deviation	Correcti ve Measure s Taken	
11 6	Corporat e Services Departm ent	Effective and Efficient administr ation	Council sittings held	Number of councils sitting held	Number	-	6 council sittings held	6	13	В	None. Council resolved to have 7 normal meetings in a financial year.	None	Agenda (Cover page and index), Minutes and attendance register
11 7	Office of the Municipa I Manager	Effective and Efficient administr ation	GTM council resolutions implement ed	% of GTM council resolutions implement ed	%	78.31	100% of GTM council resolutions implement ed	100	100 %	G	None	None	Council resolution register
11 8	Corporat e Services Departm ent	Effective and Efficient administr ation	Schedule Executive committee meetings held	Number of schedule Executive committee meetings held	Number		schedule Executive committee meetings held	12	13	G	None	None	Agenda (Cover page and index),Minut es and attendance register

Tab	le 3: Year-e	nd result fo	r the Good G	overnance a	nd Public Pa	articipation	KPA for 202	1/22					
R	Respon sible	Strategic	Program		Descripti on of	Baselin	Revised	Yea	r to Dat	e Value	es ending Ju	ne 2022	Source of Evidence
ef	Departm ent	Objectiv e	me	KPI Name	Unit of Measure ment	e	Annual Target	Revis ed Targ et	Act ual	Rati ng	Reason for Deviation	Correcti ve Measure s Taken	
11 9	Office of the Municipa I Manager	Improved Stakehol der Relations	Public participatio n meetings (imbizos)	Number of public participatio n meetings (imbizos) held	Number	-	4 public participatio n meetings (imbizos) held	4	36	G	35 IDP/PMS AND BUDGET Public participatio n and 1 Mayoral Imbizo	None	Quarterly reports
12 0	Corporat e Services Departm ent	Improved Stakehol der Relations	Communit y feedback meetings held	Number of community feedback meetings held	Number	-	140 community feedback meetings held 4 per ward)	140	0	R	Consolidat ed ward committee establishm ent report	Ward committe e report will be reported in the 1st quarter	Monthly reports
12	Office of the Municipa I Manager	Effective and Efficient administr ation	Service Level Agreemen t	% of SLAs signed within 15 working days after Acceptanc e of the	%	100%	100% of SLAs signed within 15 working days after Acceptanc e of the	100 %	100 %	G	None	None	Acceptance Letter, Signed SLA's, SLA Register

R	Respon sible	Strategic	Program		Descripti on of	Baselin	Revised	Yea	r to Dat	te Value	es ending Ju	ne 2022	Source of Evidence
ef	Departm ent	Objectiv e	me	KPI Name	Unit of Measure ment	e e	Annual Target	Revis ed Targ et	Act ual	Rati ng	Reason for Deviation	Correcti ve Measure s Taken	
				appointme nt			appointme nt						
12 2	Office of the Municipa I Manager	Effective and Efficient administr ation	Complaint s Managem ent	% of complaints resolved	%	100%	100% of complaints resolved	100	100 %	R	None	None	Complaints Managemen t Register
12 3	Corporat e Services Departm ent	Effective and Efficient administr ation	Functional ward committee s	Number of functional ward committee s	Number	35	35 functional ward committee s	35	0	R	None except that the ward committee s concluded their term of office in November 2021.	None	Quarterly reports

R	Respon sible	Strategic	Program		Descripti on of	Baselin	Revised	Yea	r to Dat	e Value	es ending Ju	ne 2022	Source of Evidence
ef	Departm ent	Objectiv e	me	KPI Name	Unit of Measure ment	e	Annual Target	Revis ed Targ et	Act ual	Rati ng	Reason for Deviation	Correcti ve Measure s Taken	
12 4	Corporat e Services Departm ent	Effective and Efficient administr ation	Monthly ward committee s report	Number of monthly ward committee s' reports submitted	Number	148	420 monthly ward committee s' reports submitted	420	105	R	None	None	Quarterly reports
12 5	Corporat e Services Departm ent	Effective and Efficient administr ation	Developm ent Communic ation strategy	% of developm ent Communic ation strategy	%	-	100% of developm ent Communic ation strategy	100	50 %	R	The developm ent or the review of the Communic ation strategy could not be concluded as it was part of a package of	The Strategy will be reviewed in the first quarter of the 2022/202 3 Financial year.	Council Resolution

Tab	le 3: Year-e	nd result fo	r the Good G	overnance a	nd Public Pa	articipation	KPA for 202	1/22					
R	Respon sible	Strategic	Program		Descripti on of	Baselin	Revised		r to Dat	e Value	es ending Ju	ne 2022	Source of Evidence
ef	Departm ent	Objectiv e	me	KPI Name	Unit of Measure ment	е	Annual Target	Revis ed Targ et	Act ual	Rati ng	Reason for Deviation	Correcti ve Measure s Taken	
											strategies and policies to be reviewed but postponed		
12 6	Commun ity Services Departm ent	Effective and Efficient administr ation	Licensing and law enforceme nt	# of monthly complianc e assessme nts conducted on Licensing services (as set out in the SLA with Dpt of Transport)	Number	36	36 monthly complianc e assessme nts conducted on Licensing services (as set out in the SLA with Dpt of Transport)	36	36	G	None	None	SLA Monthly Licensing Compliance Checklists
12 7	Corporat e	Effective and	IT Strategy	% of developm	%	-	100% of developm	100	100	R	The draft IT strategy	The IT Strategy	Council Resolution

R	Respon sible	Strategic	Program		Descripti on of	Baselin	Revised	Yea	r to Dat	te Value	es ending Ju	ne 2022	Source of Evidence
ef	Departm ent	Objectiv e	me	KPI Name	Unit of Measure ment	e e	Annual Target	Revis ed Targ et	Act ual	Rati ng	Reason for Deviation	Correcti ve Measure s Taken	
	Services Departm ent	Efficient administr ation		ent of IT strategy			ent of IT strategy				presented to Managem ent and EXCO, Awaiting for Council approval. ICT Strategy Plan Approved by council.	to be approved by council 1st quarter 2022/202 3 Financial Year. ICT Plan Strategy Approve d by council.	
12 8	Commun ity Services Departm ent	Effective and Efficient administr ation	Road traffic regulation	Number of roadblocks conducted	Number	42	12 roadblocks conducted	12	12	G	none	none	Monthly roadblock report

R	Respon sible	Strategic	Program		Descripti on of	Baselin	Revised	Yea	r to Dat	e Value	es ending Ju	ne 2022	Source of Evidence
ef	Departm ent	Objectiv e	me	KPI Name	Unit of Measure ment	e	Annual Target	Revis ed Targ et	Act ual	Rati ng	Reason for Deviation	Correcti ve Measure s Taken	
12 9	Office of the Municipa I Manager	Effective and Efficient administr ation	Disaster Managem ent	% of disaster incidences responded to within 72 hours	%	100%	100% of disaster incidences responded to within 72 hours	100	100 %	G	None	None	Disaster relief form
13 0	Office of the Municipa I Manager	Effective and Efficient administr ation	Disaster Risk Managem ent awareness campaigns	Number of disaster risks managem ent awareness campaigns held	Number	9	4 disaster risks managem ent awareness campaigns held	4	5	G	None	None	Disaster awareness Quarterly reports

Table 2 presents a summary of the results for the Good Governance and Public Participation KPA, from this it can be seen that only 70% of the targets set were achieved,

Table 2: Go	ood Governance and Public Participation KPA - Summary	of Results for 2021/22		
Colour	Key to the Colour Codes	Coding	No of KPIs/Projects	% in Category
N/A	KPI Not Yet Applicable	KPIs with no targets or actuals in the selected period.	0	0
R	KPI Not Met	0% <= Actual/Target <= 66.999%	9	30%
0	KPI Almost Met	67.000% <= Actual/Target <= 99.999%	0	0
G	KPI Met	Actual meets Target (Actual/Target = 100%)	19	63.3%
G2	KPI Well Met	100.001% <= Actual/Target <= 132.999%	1	3.3%
В	KPI Extremely Well Met	133.000% <= Actual/Target	1	3.3%
	Total KPIs:		30	100%

The key challenges impacting on the ability of the organisation to achieve the objectives set in terms of the Good Governance and Public Participation KPA are:

- 1. 40 audit findings from the Auditor General Target not met due to system challenges with the implementation of Mcsoa
- 2. 100% of A-G queries resolved Delays in updating progress.
- 3. **100% of development of HR strategy-** The HR Strategy could not be developed due to the incapacity of the acting HR Manager during the period of acting.
- 4. 140 community feedback meetings held 4 per ward- Consolidated ward committee establishment report.
- 5. Consolidated ward committee establishment report- Consolidated ward committee establishment report

- 6. 35 functional ward committees- The Ward committee establishment were concluded by the end of May 2022.
- 7. 420 monthly ward committees' reports submitted-
- 8. **100% of development Communication strategy** The development or the review of the Communication strategy could not be concluded as it was part of a package of strategies and policies to be reviewed but postponed.

2.6 Municipal Transformation and Organizational Development KPA

The Municipal Transformation and Organizational Development KPA is aimed at achieving a Transformed Municipality; this will be done through the strategic objectives presented below:

- Objective MT 1: Develop a high skilled and knowledgeable workforce.
- Objective MT 2: Attract and retain best Human Capital to become an employer of choice.

Table 5 presents the progress made in achieving the performance target set for the objectives listed above during the period 1 July 2021 to 30 June 2022, compared to the performance of the previous year.

R	Respon sible Depart	Strategic Objective	r the Municipal Programme	Transformation KPI Name	Descripti on of Unit of	Basel ine	Revised Annual				s ending Ju	une 2022	Source of Eviden ce
GI	ment	Objective			Measure ment	ille	Target	Revi sed Targ et	Actu al	Rati ng	Reason for Deviatio n	Correctiv e Measure s Taken	
1 3 1	Office of the Municip	Develop a high Skilled	IDP Review	Number of IDP/Budget adopted by	Number	-	Adopted by Council by May 2022	1	1	G	None	None	Council resolutio

Tab	le 3: Year-e	end result fo	r the Municipal	Transformation	n and Orgar	nizationa	I Development	KPA for	2021/22				
R ef	Respon sible Depart	Strategic Objective	Programme	KPI Name	Descripti on of Unit of	Basel ine	Revised Annual	Yea	r to Date	Value:	s ending Jւ	une 2022	Source of Eviden ce
5	ment	Objective			Measure ment	ille	Target	Revi sed Targ et	Actu al	Rati ng	Reason for Deviatio n	Correctiv e Measure s Taken	
	al Manager	and Knowledg eable workforce		Council by May									
1 3 2	Office of the Municip al Manager	Develop a high Skilled and Knowledg eable workforce	IDP Representati ve Forum	Number of IDP Representati ve Forum meetings held	Number	3	4 IDP Representati ve Forum meetings held	4	4	G	None	None	Minutes, Attenda nce register
1 3 3	Office of the Municip al Manager	Develop a high Skilled and Knowledg eable workforce	IDP/PMS strategic planning session	Number of strategic planning session held	Number	1	1 Session	1	1	G	None	None	Strategi c Session Report
1 3 4	Office of the Municip	Develop a high Skilled and	Section 54 and S56 with signed	Number of senior managers (section 54	Number	7	7 Senior managers (section 54 and S56)	7	7	G	None	None	Signed Perform ance

R ef	Respon sible Depart	Strategic Objective	Programme	KPI Name	Descripti on of Unit of	Basel ine	Revised Annual	Yea	r to Date	· Value:	s ending Ju	ıne 2022	Source of Eviden ce
GI	ment	Objective			Measure ment	ille	Target	Revi sed Targ et	Actu al	Rati ng	Reason for Deviatio n	Correctiv e Measure s Taken	
	al Manager	Knowledg eable workforce	performance agreements	and S56) with signed performance agreements within prescribed timeframe			with signed performance agreements within prescribed timeframe						Agreem ents
1 3 5	Office of the Municip al Manager	Develop a high Skilled and Knowledg eable workforce	Formal assessments conducted (S54 & 56)	Number of formal assessments conducted (S54 & 56)	Number	0	2 formal assessments conducted (S54 & 56)	2	2	G	None	None	Assess ment reports
1 3 6	Corporat e Services Departm ent	Develop a high Skilled and Knowledg eable workforce	Officials other than S 56 managers with Performance Plans	Number of other officials other than S 56 managers with Performance Plans	Number	-	30 other officials other than S 56 managers with Performance Plans	30	30	G	None	None	Perform ance Plans

R ef	Respon sible Depart	Strategic Objective	Programme	KPI Name	Descripti on of Unit of	Basel ine	Revised Annual	Yea	r to Date	· Value:	s ending Ju	ıne 2022	Source of Eviden ce
Ci	ment	Objective			Measure ment	ine	Target	Revi sed Targ et	Actu al	Rati ng	Reason for Deviatio n	Correctiv e Measure s Taken	
1 3 9	Office of the Municip al Manager	Effective and Efficient administr ation	Draft Annual Report	Number of Draft Annual Report	Number	1	1(Draft Annual Report)	1	1	G	None	None	Quarterl y reports
1 4 0	Corporat e Services Departm ent	Effective and Efficient administr ation	Final Annual and oversight reports adopted	Number of Final Annual and oversight reports adopted within stipulated timeframes	Number	-	1(Oversight report on the Annual report approved by Council by March)	1	1	G	None	None	Council Resoluti on
1 4 1	Corporat e Services Departm ent	Develop a high Skilled and Knowledg eable workforce	Skills Development	Number of employees and councillors capacitated in terms of Workplace Skills plan	Number	78	75 employees and councillors capacitated in terms of Workplace Skills plan	75	174	R	Budget constrai nts.	Training interventi ons not met in the 2021/22 financial year will be	Training reports

R ef	Respon sible Depart	Strategic Objective	r the Municipal Programme	KPI Name	Descripti on of Unit of	Basel ine	Revised Annual				s ending Ju	ine 2022	Source of Eviden ce
6	ment	Objective			Measure ment	ine	Target	Revi sed Targ et	Actu al	Rati ng	Reason for Deviatio n	Correctiv e Measure s Taken	
												accommo dated in the 2022/23 financial year.	
1 4 2	Corporat e Services Departm ent	Develop a high Skilled and Knowledg eable workforce	Workplace skills plan (Technical skills)	Number of municipal personnel with technical skills/capacit y (engineer & technicians (EED & ESD)	Number	-	26 municipal personnel with technical skills/capacit y (engineer & technicians (EED & ESD)	26	58	В	The variance need to be adjusted during mid-year when possible to align with baseline as per request on the previous year	None	Quarterl y reports

Tab	le 3: Year-	end result fo	r the Municipal	Transformatio	n and Orgar	nizationa	l Development	KPA for	2021/22				
R ef	Respon sible Depart	Strategic Objective	Programme	KPI Name	Descripti on of Unit of	Basel ine	Revised Annual	Yea	r to Date	e Value:	s ending Ju	une 2022	Source of Eviden ce
ei —	ment	Objective			Measure ment	ille	Target	Revi sed Targ et	Actu al	Rati ng	Reason for Deviatio n	Correctiv e Measure s Taken	
1 4 3	Corporat e Services Departm ent	Develop a high Skilled and Knowledg eable workforce	Employment Equity Plan (NKPI)	Number of people from employment equity target group employed in the three highest levels of the municipality (National indicator)	Number	-	32 People from employment equity target group employed in the three highest levels of the municipality (National indicator)	32	30	R	Contract lapsed of Electrica I Director and Corporat e Services Resigna tion of manage r Town Planning	The position for both directors and manager planning are in the process of being filled through recruitme nt process.	EE reports
1 4 4	Corporat e Services Departm ent	Develop a high Skilled and Knowledg eable workforce	Workplace skills plan	Amount actual spent (1 % of the salary budget of municipality) on implementin	Number	-	R1100000 actual spent (1 % of the salary budget of municipality) on implementin	1100 000	1568 710	R	The over expendit ure on the budgete d amount	The over expenditu re on the budget allocation will be adjusted during the	Financia I report

R ef	Respon sible Depart	Strategic Objective	Programme	KPI Name	Descripti on of Unit of	Basel ine	Revised Annual	Yea	r to Date	e Value	s ending Ju	ine 2022	Source of Eviden ce
GI	ment	Objective			Measure ment	IIIC	Target	Revi sed Targ et	Actu al	Rati ng	Reason for Deviatio n	Correctiv e Measure s Taken	
				g workplace skills plan (National Indicator)			g workplace skills plan (National Indicator)				was due to training price increase in the market.	Budget adjustme nt in the 2022/23 financial year.	
1 4 5 5	Corporat e Services Departm ent	Develop a high Skilled and Knowledg eable workforce	Local Labour Forum	Number of Local Labour Forum Meetings held	Number	-	4 local Forum meetings held	4	5	G	The request was from both manage ment an labour union to handle issues of leave and other related work matters.	None as the request is in line with main collective agreemen t.	Agenda and attenda nce register

R	Respon sible Depart	Strategic Objective	r the Municipal	Transformation KPI Name	Descripti on of Unit of	Basel ine	Revised Annual				s ending Ju	une 2022	Source of Eviden ce
GI	ment	Objective			Measure ment	ille	Target	Revi sed Targ et	Actu al	Rati ng	Reason for Deviatio n	Correctiv e Measure s Taken	
1 4 6	Corporat e Services Departm ent	Develop a high Skilled and Knowledg eable workforce	Workstations inspected for OHS contraventio ns	Number of workstations inspected for OHS contraventio ns	Number	67	36 workstations inspected for OHS contraventio ns	36	54	G2	The need for inspecti on on some areas come due to request.	None	Quarterl y reports
1 4 7	Corporat e Services Departm ent	Develop a high Skilled and Knowledg eable workforce	In-year compliance reports on OHS generated	Number of in-year compliance reports on OHS generated	Number	-	4 In-year compliance reports on OHS generated	4	4	G	None	None	Quarterl y reports
1 4 8	Corporat e Services Departm ent	Develop a high Skilled and Knowledg	Policy development , by-laws and reviews	Number of by-laws developed/ reviewed	Number	-	5 by-laws developed/ reviewed	5	0	R	No By- laws were reviewe d in the 2021/22	17 IT Policies and 7 Risk Policies were	Policy and by- law register

Tab	le 3: Year-e	end result fo	r the Municipal	Transformation	n and Orgar	nizationa	l Development	KPA for	2021/22	2			
R ef	Respon sible Depart	Strategic Objective	Programme	KPI Name	Descripti on of Unit of	Basel ine	Revised Annual	Yea	r to Date	e Value	s ending Jւ	une 2022	Source of Eviden ce
GI	ment	-			Measure ment	ille	Target	Revi sed Targ et	Actu al	Rati ng	Reason for Deviatio n	Correctiv e Measure s Taken	
		eable workforce									financial year since there were no changes in relevant legislatio ns to inform the review.	reviewed and adopted by Council on 29 July 2022.	
1 4 9	Corporat e Services Departm ent	Develop a high Skilled and Knowledg eable workforce	Policy workshop	Number of policy workshops held	Number	-	1 Policy workshops held	1	0	R	No Policy worksho p was held during the 2021/22 financial year due to the	The IT and Risk and Complian ce Policy workshop was held with councillor s on 28 July 2022	Invitatio ns & attenda nce register

R ef	Respon sible Depart	Strategic Objective	Programme	KPI Name	Descripti on of Unit of	Basel ine	Revised Annual	Year	r to Date	e Value:	s ending Ju	ıne 2022	Source of Eviden ce
Ci	ment	Objective			Measure ment	inc	Target	Revi sed Targ et	Actu al	Rati ng	Reason for Deviatio n	Correctiv e Measure s Taken	
											ongoing process of IT Policies review.	before submissio n to Council on 29 July 2022.	
1 5 0	Corporat e Services Departm ent	Develop a high Skilled and Knowledg eable workforce	policies developed/re viewed	Number of policies developed/re viewed	Number	-	57 policies developed/re viewed	57	24	R	There is poor coordina tion of the review and develop ment of Policies. The function should be assigne d to Legal Office	Other municipal policies are considere d for review in the 2022/23 financial year.	Policy and by- law register

R ef	Respon sible Depart	Strategic Objective Programme KPI Name	KPI Name	Descripti on of Unit of	Basel ine	Revised Annual	Yea	r to Date	Value:	s ending Ju	ine 2022	Sourc of Evide ce	
CI	ment	Objective			Measure ment	IIIC	Target	Revi sed Targ et	Actu al	Rati ng	Reason for Deviatio n	Correctiv e Measure s Taken	
											for correct record keeping with accurate register and correct figure.		

Table 2 presents a summary of the results for the Municipal Transformation and Organizational Development KPA, from this it can be seen that only **67%** of the targets set were achieved,

Table 2: Mi	Table 2: Municipal Transformation and Organizational Development KPA - Summary of Results for 2021/22						
Colour	Key to the Colour Codes	Coding	No of KPIs/Projects	% in Category			
N/A	KPI Not Yet Applicable	KPIs with no targets or actuals in the selected period.	0	0%			
R	KPI Not Met	0% <= Actual/Target <= 66.999%	6	33%			
0	KPI Almost Met	67.000% <= Actual/Target <= 99.999%	0	0%			
G	KPI Met	Actual meets Target (Actual/Target = 100%)	10	56%			
G2	KPI Well Met	100.001% <= Actual/Target <= 132.999%	1	5,5%			
В	KPI Extremely Well Met	133.000% <= Actual/Target	1	5,5%			
	Total KPIs:		18	100%			

The key challenges impacting on the ability of the organisation to achieve the objectives set in terms of the Municipal Transformation and Organizational Development KPA are:

- 1. **32 People from employment equity target group employed in the three highest levels of the municipality (National indicator):** Contract lapsed of Electrical Director and Corporate Services Resignation of manager Town Planning
- 2. **5 by-laws developed/ reviewed:** No By-laws were reviewed in the 2021/22 financial year since there were no changes in relevant legislations to inform the review.
- 3. 1 Policy workshops held: No Policy workshop was held during the 2021/22 financial year due to the ongoing process of IT Policies review.
- 4. **57 policies developed/reviewed Performance Management:** There is poor coordination of the review and development of Policies. The function should be assigned to Legal Office for correct record keeping with accurate register and correct figure.

2.5 Summary of Departmental Performance for 2021/22

This section will provide a summary of performance per Department as well as for the entire organisation for the 2021/22 financial year on a departmental basis.

2.5.1 Office of the Municipal Manager

The Office of the Municipal Manager consists of 5 subsections which include Strategic Support, Risk Management, Disaster Management, Internal Audit, Legal Services and the Office of the Mayor. The performance of the Department in 2021/22 is reflecting an overall achievement level of **88%**, which is a marked an improvement from the **54.54%** achieved in 2020/21. Of the **25** KPIs allocated to the Department only **22** were achieved fully.

2.5.2 Office of the Chief Financial Officer

The Office of the Chief Financial Officer is comprised of Asset Management, Expenditure, Financial Services & Reporting, Revenue and Supply chain divisions and the performance for the Department during 2021/22 is reflecting an overall achievement level of **63**%, which is a marked an improvement from the **45.45**%, achieved in 2020/21. Of the **19** KPIs allocated to the Department, **12** targets were achieved.

2.5.3 Corporate Services Department

The Corporate Services Department comprise of Admin & Records, Communications & Marketing, Human Resource, Information Technology, Legal Services, and Public Participation divisions. The performance for the Department during 2021/22, reflecting an overall achievement level of **41%** which is a decline from the **50%** achieved in 2020/21. Of the **22** KPIs allocated to the Department, **9** targets were achieved.

2.5.4 Community Services Department

The Community Services Department comprise of Environmental Health, Library services, Licensing and Testing, Law Enforcement, Solid Waste Management, Parks and the Safety & Security divisions. The performance for the Department during 2021/22 reflecting an overall achievement level of **100**% which is an improvement from the **57**% achieved in 2020/21. Of the **21** KPIs allocated to the Department, **12** targets were achieved.

2.5.5 Electrical Engineering Department

The Electrical Engineering Department comprise of sections for Electrical Projects, Operations & Maintenance for Rural and Urban areas. The performance for the Department during 2021/22 is reflecting an overall achievement level of **61%**, which is an improvement from the **60%** achieved in 2020/21. Of the **28** KPIs allocated to the Department, for the targets set only **17** were met.

2.5.6 Engineering Services Department

The Engineering Services Department comprise of sections for Electrical Projects, Operations & Maintenance for Rural and Urban areas. The performance for the Department during 2021/22 reflecting an overall achievement level of **40**%, which is a marked decline from the **51.84**% achieved in 2020/21, Of the 25 KPIs allocated to the Department, for the targets set only 10 were met.

2.5.7 Planning and Economic Development Department

The Planning and Economic Department comprise of sections for Socio - Economic Development, Land & Human Settlements and Town Planning. The performance for the Department during 2021/22, reflecting an overall achievement level of **67%** which is an improvement from the **50%** achieved in 2020/21. Of the 9 KPIs allocated to the department only 6 targets met.

2.5.8 Greater Tzaneen Economic Development Agency

The performance of GTEDA is reflecting an overall achievement level of **81%** which is a marked an improvement from the **78.94%** achieved in 2020/21. Of the **16** KPIs allocated to the department only **13** targets met.

COMPONENT A: INTRODUCTION TO THE MUNICIPAL PERSONNEL

GTM functioned with seven (07) main departments, namely, Chief Financial Officer, Department of Corporate Services, Department of Community Services, Department of Engineering services, Department of Planning and Economic Development and Department of Electrical Engineering. The Office of the Municipal Manager provided the overall monitoring and strategic support to all these departments. All the Senior Manger positions have been filled. The GTM had an approved organogram of 1446 posts. Of these 627/1446 (i.e., 43%) were filled as of 30th June 2022.

COMPONENT B: MANAGING THE MUNICIPAL WORKFORCE

Workforce management still has a great room for improvement in the organisation. Efficiency and productivity are matters which require great attention. Issues of workload and required staff, and management of working times are matters amongst others requiring intervention.

4.2 POLICIES

GTM reviews its policies regularly to ensure alignment with relevant legislation and the organisational environment.

Table 123 reflects the status of corporate service-related policies.

Table	Table 123: Corporate Services Policies and Plans (2021/22)				
	Name of Policy	%	Date adopted by Council (or comment on failure to adopt)		
	<u> </u>	Completed			
1	Career Management and Retention	100%	29 May 2012 (under review)		
2	Code of Conduct for Employees	100%	No policy, we use Code of conduct found in the Disciplinary procedure collective agreement of SALGBC		
3	Delegations, Authorisation and Responsibility	100%	Approved on 27 June 2019		
4	Disciplinary Code and Procedures	100%	No policy, we use Disciplinary procedure collective agreement of SALGBC		
5	Essential Services	40%	On hold		
6	Employee Assistance/ Wellness	100%	28 June 2013 (Under review)		
7	Employment Equity	100%	31 March 2015 Employment Equity plan		
8	Exit management	0%	No policy, it is guided by employment equity act and basic conditions of employment		

Table 123: Corporate Services Policies and Plans (2021/22)					
	Name of Policy	%	Date adopted by Council (or comment on failure to adopt)		
		Completed			
9	HIV/AIDS for Employees	50%	Policy still being drafted		
10	Human Resources Development	100%	Refer to Training and development Policy		
11	Information Technology	50%	Policies developed awaiting approval in 21/22		
			I. Antivirus Policy		
			II. ICT Equipment Usage Policy		
			III. ICT Account Management Policy		
			IV. Email Acceptable Use Policy		
			V. ICT Password Policy		
			VI. Internet Acceptable Use Policy		
			VII. ICT Incident Management Policy VIII. Mobile Access Device Policy		
			IX. ICT Change Management Policy X. ICT Security Policy		
			XI. ICT Patch Management Policy		
12	Job Evaluation	100%	SALGA Policy		
13	Leave	100%	31 March 2015 (under review)		
14	Occupational Health and Safety	100%	28 June 2013 (under review)		
15	Official Housing	100%	Guided by SALGA		
16	Official Journeys	100%	May 2019		
17	Bereavement Policy	100%	28 June 2013 (under review)		
18	Official Working Hours and overtime	100%	31 March 2015 (under review)		
19	Organisational Rights	100%	Main Collective Agreement.		
20	Payroll deductions	0%	No policy, guided by Bargaining Council		
21	Performance Management and	100%	June 2020		
	Development				
22	Personnel Provisioning	100%	EC 2013 06 28: C 2013 06 28- Reviewed policy awaiting LLF consideration		
23	Remuneration Scales and	100%	Guided by SALGA		
	Allowances				
24	Sexual Harassment	100%	31 March 2015 (under review)		

Table	Table 123: Corporate Services Policies and Plans (2021/22)					
	Name of Policy	%	Date adopted by Council (or comment on failure to adopt)			
		Completed				
25	Training and Development	100%	31 March 2015 (under review)			
26	Smoking	100%	31 March 2015 (under review)			
27	Special skills	0%	No policy			
28	Work organisation	0%	No policy			
29	Uniforms and Protective Clothing	100%	Part of OHS Policy			
30	Policy on Granting of Bursaries to Employees	100%	Council Resolution A42 of 2018/04/25			
31	Policy on Temporary Employment of Students	100%	31 March 2015 (under review)			
32	Anti-Corruption Policy	100%	A30 of 18 June 2013			
33	Policy for Labour Relations	100%	SALGBC document			
34	Language Policy	0%	No policy			
35	Risk Management Policy	100%	A30 of 18 June 2013			
36	COIDA	100%	Part of OHS Policy			
37	Integrated Performance Monitoring and Evaluation Framework	100%	A3 of 25 Jan 2018			
38	Records Management Policy	100%	Revised Policy adopted as A42 on 24 April 2018			

4.3 INJURIES, SICKNESS AND SUSPENSIONS

The number of injuries on duty during 2021/22 is presented in **Table 124**, reflecting a total of 43 days' sick leave occurred due to injury-on-duty cases which are less than the 75 days of the previous year. This constitutes a decrease of 32% of employees who were involved in such incidences.

Table 124: Number and cost of injuries on duty (2021/22)					
Type of Injury	Days Injury leave taken	No of employees	% of Employees using sick leave		
Required basic medical attention only	9	9	1.26		
Temporary total disablement	73	3	0.42		
Permanent Disablement	1	1	0.1		
Fatal	0	0	0		
Total	83	13	1.81		

The OHS Section is continuously conducting awareness campaigns regarding safe working conditions and the role that each and every individual can play in limiting the occurrence of injuries-on-duty. The OHS Committees are also used as a platform to propagate a safe working environment. Inspections of workplaces are being conducted throughout the year and where necessary, follow-ups are being done to monitor compliance. During the induction program of new entrants, time is being spent on OHS and EWP matters.

Table 125 represents only normal sick leave taken by employees and not leave necessitated by injury on duty. Only the basic salary was used in the analysis and does not include total cost to council.

Table 125: Number of days and cost of sick leave (excluding injuries on duty) for 2021/22						
Designation	Total sick leave (days)	% of sick leave without medical certification	Employees using sick leave*	Estimated cost@ basic salary	Average per job category	
Unskilled and defined decision making (level 17-15)	1766	3.05%	148	R1 199 114-	11.93 days	
Semi-skilled - discretionary decision making (level 10-14)	468	3.84%	54	R426 348-	8.66 days	
Skilled, technical and academically qualified workers (7-9)	1144	6.46%	98	R1 367 080-	11.67 days	
Professionally qualified and experienced specialists (middle management) level 4-6	898	5.56%	84	R1 944 170	10.69 days	
Management (level 3)	160	7.5%	19	R653 280-	8.42 days	
Senior Management (level 0-2)	22	13.63%	4	R81 880-	5.5 days	
Total	4458		407	R5 671 872-		

Notes for Table 125

The 2021/22 spending is R1,4 million more than the 2020/2021 year. Covid had a significant influence on this figure. Senior Management are the employees who took the most leave without a sick note submitted. For the 2021/22-year 1460 more sick leave days were used than the previous year which is a 32% increase.

Two employees have been suspended in the 2020/2021 financial year

4.4 **PERFORMANCE REWARDS**

2020/21 financial year assessments were conducted after the audit report. Only one director qualifies to be paid performance bonus.

4.5 SKILLS DEVELOPMENT AND TRAINING

Below is the training report for the 2021/22 financial year ended 30th June 2022

The Municipality has spent R1 568 710 on capacity building and skills development for municipal employees as follows:

4.5. (1) Officials:

COURSE	No. OF BENEFICIARIES	TRAINING INSTITUTION
Communication and presentation skills	01	Imsimbi Training
POPI Act Training	06	CBM Training
OHS Training	01	NOSA
Monitoring and Evaluation Training	01	Imsimbi Training
Recognition of Prior Learning	05	Gumela Projects
Telephonic Etiquette Training	05	DTM Consulting

COURSE	No. OF BENEFICIARIES	TRAINING INSTITUTION
Supply Chain Management Training	20	DTM Consulting
Data analysis for Internal auditors	01	Institute of Internal Auditors South Africa
Pump Operation and Maintenance	11	Majoncar Projects and Training Academy Pty (Ltd)
Library Outreach Training	13	Paseka Business Enterprise
Water Sampling and analysis	16	Majoncar Projects and Training Academy Pty (Ltd)
Model and Design Business Process and Workflow	01	Intelligence Transfer Centre
Managing Virtual Teams	03	Leading Edge Business Solutions
Conflict Management and customer	23	Nyankwavi Investment
Payday System Administration	06	PAYDAY Pty Ltd
Local Content	01	Tender Pty

COURSE	No. OF BENEFICIARIES	TRAINING INSTITUTION
MFMA	10	Gumela Projects
ORHVS	09	Paseka Business Enterprise
First Aid Training	44	Nyankwavi Investment
Deploying and Managing Office 365	01	Torque IT

4.6 EMPLOYEE EXPENDITURE

Workforce expenditure for the period under review is categorized into section 54 & 56 managers and other employee costs.

Table 134: below illustrates the expenses per category.					
Category of employees	Total expenditure R	% of expenditure			
S 54 & 56 Managers	9 557 228	3%			
Other Employees	324 413 893	97%			
Total employees 'expenditure	333 971 121	100%			

SALARY DISCLOSURES

Designation	Annual Remuneration	Travel Allowance & other allowances	Performance Bonuses	Contribution to UIF, medical aid & pension fund	Total Package
	R	R	R	R	R
Municipal Manager	634 856	74 000	•	88 791	797 647
Chief Finance Officer	1 026 519	271 000	•	330 369	1 627 888
Director: Engineering Services	1 080 000	348 000	•	35 360	1 463 360
Director: Electrical Engineering	933 383	153 000	•	311 971	1 398 354
Director: Community Services	1 284 615	96 000	•	199 077	1 579 692
Director: Corporate Services	998 815	187 000	•	133 948	1 319 763
Director: Planning & Economic Development	1 034 583	120 000	•	215 941	1 370 524

COUNCILLORS

Designation	Annual Remuneration(R)
Mayor	955 982
Speaker	779 430
Executive Committee Members	2 131 827
Councillors (part time)	20 315 783
Councillors (full time)	3 531 976
Total	27 714 998

Table 135 Represent the Financial Declaration Disclosure for councillors

Table 13	Table 135: Financial Interests declared 2021/2022					
	Position	Name	Description of Financial Interest			
	COUNCILLORS					
			•			
001661	Councillor / Ward	NR Rikhotso	Shares MTN, Zakhele			
001674	Councillor PR	MA Makwela	Shares at Sasol, Sole Director # Inactive			
001074			Kamo Omo PTY (LTD)			
001710	Councillor	MJ Maake	GEPF (Pension Fund)			
001710			Old Mutual			
001664	COUNCILLOR/ MOP REP/ WARD	NH Zandamela	Phu Thuma Nathi (Shares and Securities Company)			
001705	Councillor	PW Cronjé	Directorship (Owner) (Fast Body Healing (FBH) Making Herbal			
001705			Medicine.			
001667	Council Rep Mopani Public and	SC Makwala	Membership closed Corporation (Hgowa Trading 50%)			
001007	Transport					

Table 13	35: Financial Interests declare	d 2021/2022	
001699	Councillor	GE Ntimbane	 Farming Taxi, Tarven, Butchery Restaurant, Old Mutual
001748	Speaker Full Time	MS Tiba	GEPF (Pension Fund)Other Avon - Justine
001715	WHIP Full Time	GM Malatji	 Membership – Sekgatho Trading Enterprise Directorship – Malajti Optometrist
001661	Councillor Ward	TH Mushwana	 Shares and Securities: Sanlam Sky Avbob SA-African Old Mutual Employment with Department of Education Matimu High school. GEPF (Pension)
001729	Councillor PR	SN Mohonone	 Manager of Malemela Liquer & Retuarant (Business Undertaking) with a monthly Income. Director of Woof Woof Sports Expo a sport project with no Income.
001749	Councillor	PP Machethe	Directorship – Thuto KE Lesedi Day Care Centre
001645	Councillor Ward	TL Matita	 Shares and Securities Matita Biznet and Great Power Investment Close Corporation – Matita Investment – Great Power Investment L& L Properties Directorship Matita Biznet Investment L& L Properties Power Investment. Partnership Matita Transport Logestics. Interest L& L Properties

Table 13	35: Financial Interests declared 202	1/2022	
001648	Transport Safety and Security	N Nkhwashu	 Employment and Remuneration – Matita Bizznet Investment. MCPF (Pension Fund) Other (Investment Facilitation) Employment and remuneration Traditional Leader (Stipent) Part Time Welder
001723	Councillor FULLTIME/ MPAC	NG Maunatlala	 Financial Interest Old Mutual Avbob, 1x Hectra Land 1x Homestead Tjima Construction Member of Maunatlala Cooperative Manafrisol Group Mantswa Trust Account Tjima Construction
001730	PR Councillor (MOPANI)	MC Morwatshela	GEPF (Pension Fund)
001719	Councillor	NP Mathebula	Old Mutual
001673	Councillor / EXO	MM Letsoalo	 Directorship – NGO (NPO) Golang Kulani ELC NGD Employment/remuneration – Golang , Stipend Kulani ELC
001676	Councillor EXO	RE Pohl	Old MutualAnnuity Fund FNBMomentum
001697	Councillor / Infrastructure	MC Nkhwashu	Interest Property – 43 Heide Street Flora Park Tzaneen
001717	Councillor	D Malamela	Business Undertaking –Driving School
001722	Councillor EXCO	TT Maunatlala	Pension/Provident Fund – Old Mutual
001725	Councilor	TJ Mc Clintock	Tom Mc Mclintock Trust (Trustee)
001718	Councillor	SM Mapitja	 Practitioner and Facilitator, Educator Kutullo Creche. Kutullo Creche and Saltig TC

Table 135: Financial Interests declared 2021/2022				
001670	Councillor Budget and Treasuary	NA Masila	Interest in Porpery	
	On an all an	I/I Day ata a	Old Mutual	
001742	Councillor	KI Rapatsa	Old Mutual	
001706	Councillor	DF Kgafane	 Member Close Corporation – Batlhabine BEE Farming Co- Operative. 	
001549	Speaker	DJ Mmetle	Department of Health	
001040			Old Mutual	
001691	EXO Councillor	MM Makwela	 Employement & Remuneration (Allience Motion Global – Distributor (Network Marketing) 	
004007	EXO Councillor	ML Hlangwane	 Shares Securities – Small Business Selling Chicken and cleaning Tools. 	
001687			Other Financial Interest – Shares Securities – Small Business selling Chicken and cleaning Tools.	
001738	Councillor	M Prinsloo	 Close Corporation: BEC Konstruksie BEC Management Services BEC Ontwikkelings Laagwater Beleggings Private Company: BEC Ontwikkelings Cross Atlantic Properties 0018 Erf 1824 Phalaborwa Beleggings HENTIQ 2587 Kindom Air Prince's Grant Erf 103 TZANAIR Tzaneen Staal Industriee Non Profit Company: 	

Table 135: Financial Interests declared 2021/2022			
001758	Ward Councillor	FC Mabitsele	Social Development
001792	PR Councillor	C Stoltz	 Directorship Madonki Trading PTY LTD Department of Health
001751	PR Councillor	C Bredenkamp	 Do have a Family Trust, but is dormant Own Plot in Randfontein (Interest Property)
001752	Ward Councillor	C Dreyer	 Shares and Securities Directorship 51% in Real Media Group Retirement Annuity with Momentum
001799	PR Councillor	SM Makgoba	 Mamphoku Makgoba (Community Trust) Land Holding Entity) For Makgoba Community Tsogang Water& Sanitation Nkuzi Development Association
001691	EXO Councillor	MM Makwala	Home Owner
001765	Ward Councillor	PG Mametja	 Director of Khabaldi Trading and Projects Enterpreneurs Farming Poultry Farm & General Dealer (Shop)
001770	Ward Councillor	C Mathevula	 MTN Zakhece Share Mavodze Holdings. BTSA
001772	Ward Councillor	SM Matiane	Membership of Close CorporationDirectorship
001726	PR Councillor Mopani	DG Mkhabela	Liberty
001780	PR Councillor	A Moss	Tzaneng Shuttle Services
001735	Ward Councillor	SE Ngobeni	Old Mutual
001782	PR Councillor	T Ngobeni	Tennyson Holdings PTY LTD
001783	Ward Councillor	MR Ngomani	Cattles (Business Interest)
001787	Ward Councillor	ME Ralepelle	 Batihabine Communal Property Association Chairperson Director of D&G BCPA ext Graigwood Farm Stipend and Allowances at Double Flash Farming Company House Lenyenye
001788	PR Councillor Mopani	ML Ramalepe	Old Mutual

Table 13	Table 135: Financial Interests declared 2021/2022					
001789	PR Councillor Mopani	CM Ramathoka	Clem R Directorship			
001750	EXCO Councillor Full Time	MC Ramothwala	Mobile Toilets			
001791	Ward Councillor	F Risiva	 House Nr 7 Hardus Lombard street, Ext 52 Aquapark Tzaneen ST. Boo35 House, hut, single Room GEPF 			
001701	Councillor	MR Shingange	100% Hilmark TRD (Shares/ Directorship)100% Xingz TRD (Shares / Directorship)			
001775	Ward Councillor	MM Mmola	Department of Education Teacher			

Declarations of Interest forms are printed and circulated to each department and completed annually.

CHAPTER 5: FINANCIAL PERFORMANCE.

COMPONENT A: Statement of Financial Performance.

5.1 Statement of Financial Performance

The Statement of Financial Performance is exhibited in the draft 2021/22 Annual Financial Statements (AFS) submitted to AGSA as an adjunct (additional part) to this Annual Performance Report.

5.2 ASSET MANAGEMENT.

GTM's Asset Register for the 2021/22 is also submitted together with the AFS to AGSA for auditing.

5.3 FINANCIAL RATIOS BASED ON KEY PERFORMANCE INDICATORS

The ratios will be calculated upon finalization of the audited Annual Financial Statements. **COMPONENT B: SPENDING AGAINST CAPITAL BUDGET.**

5.4CAPITAL EXPENDITURE

	Original Budget	Budget Adjustments	Final Budget Adjustments	Actual Outcome	Variance	Actual outcome as % of final budget	Actual outcome as % of original budget
		R	R	R		%	%
	R				R		
Total capital expenditure	130 598 950	73 220 670	203 819 620	167 252 976	33 238 399	82%	128%

5.5 SOURCES OF FINANCE (capital budget)

Sources of capital funds	Original Budget	Budget Adjustments R	Final Budget Adjustments R	Actual Outcome R	Variance R	Actual outcome as % of final budget	Actual outcome as % of original budget
Municipal Infrastructure Grant	94 753 950	62 000 000	156 753 950	128 487 070	-28 266 880	135.60%	81.97%
Internally generated funds(own funding)	35 845 000	-2 800 000	33 045 000	34 416 607	1 371 607	104.15%	96.02%
Borrowing	0	14 020 670	14 020 670	5 893 794	-8 126 876	42.04%	0.00%

5.6 Summary of audited revenue and expenditure

	Note(s)	2022 (R)	2021 Restated (R)
REVENUE	•		, ,
Revenue from exchange transactions	;		
Service charges	22	657 448 029	499 551 898
Rendering of services			
Rental of facilities and equipment		1 174 610	222 530
Agency fees	53	13 009 774	10 763 364
Licenses and permits	54	528 124	210 997
Interest income	55	44 677 340	29 667 610
Other revenue	23	28 577 301	63 090 218
Total revenue from exchange transactions		745 415 178	603 506 617

	Note(s)		2022 (R)	2021 Restated (R)
REVENUE				
Revenue from non-exchange transactions				
Taxation revenue				
Property rates		24	138 708 215	129 625 627
Fines, Penalities and Forfeits		56	19 082 690	25 063 224
Gains from fair valuing assets				
Transfer revenue				
Government grants and subsidies received- operating		25	476 577 850	542 439 435
Government grants and subsidies received- capital		25	128 487 070	83 051 321
Public contributions and donations		26	5 463 478	13 508 391
Total revenue from non-exchange				
transactions				
Total Revenue		27	1 513 734 481	1 397 194 615
EXPENDITURE	_			
	Note(s)		2022 (R)	2021 Restated (R)
Employee rated cost		28	333 971 121	352 143 973
Remuneration of councilors		29	27 714 998	27 036 544
Debts impairment		59	176 252 493	2 587 061
Depreciation and amortization expense		58	112 171 090	106 654 230
Impairment loss		30	1 852 027	2 905 950
Finance cost		31	23 491 981	19 962 159
Inventory Consumed		32	21 307 951	14 957 702
Bulk purchases		33	504 752 779	407 786 362

Transfers and subsidies	35	37 660 367	34 977 217
General expenses	36	107 665 082	91 063 394
Contracted services	34	104 691 082	106 316 224
Loss on fair valuing of assets			
Loss on disposal of assets			
TOTAL		1 451 530 971	1 166 390 818
Operating Surplus/(deficit)		62 203 510	230 803 797
Fair value adjustment			
Actuarial Gains/Losses	57	681 083	-416 540
Discontinued Operations			
NET SURPLUS /(DEFICIT) FOR THE YEAR		62 884 593	230 387 257

5.7 CAPITAL SPENDING ON 5 LARGEST PROJECTS

Project Name	Original Budget (Vat Inc.) R	Awarded Amount (Vat Inc.)R	Adjusted Budget R	Actual Expenditure R	Original Variance (%)	Adjusted Variance (%)
Upgrading of Mulati Access Road	R64 209 502.43	R64 209 502.43	R0.00	R46 716 746,33		0%
Matapa to Leseka Access Road	R 46 559 706,39	R43 280 709,56	R0.00	R43 280 709,56		0%
Paving of Moseanoka to Cell C Pharare Internal Streets in Ward 28	R62 945 165,15	R62 945 165,15	R0.00	R27 928 003,69		0%
Paving of Risaba, Mnisi, Shando, to Driving School in ward 5	R48 511 014,31	R48 511 014,31	R0.00	R24 193 598,67		0%
Paving of Main road from Nduna, Mandlakazi, Efrika, Zangoma, Mpemyisi to Jamba Cross Internal Street (in ward 13) and Nwamitwa Bridge via Nhlengeleti School to Taxi Rank, Clinic via Lwandlamoni School to Nwamitwa/Mandlakazi Road (in Ward 12)	R88 346 953,02	R88 346 953,02	R0.00	R48 622 758,40		0%
Nelson Ramodike High School Access Road	R 39 954 239,98	R 39 954 239,98	R0.00	R39 724 364,72		0%

Upgrading of CODESA to Hani Street Paving	R 16 763 374,71	R 16 763 374,71	R0.00	R16 245 113,67	0%
TOTAL	R 303 080 453,56	R 303 080 453,56		R246 711 295,04	

5.8 BASIC SERVICE AND INFRASTRUCTURE BACKLOGS – OVERVIEW

Table 147: Service Backlogs as at 30 June 2022											
	Service level above m	inimum standard	Service level I	pelow minimum standard							
	No. HHs	% HHs	No. HHs	% HHs							
Water	17 723	16%	26 373	25.1%							
Sanitation	14 480	13.29%	1 836	1.7%							
Electricity	108 390	99,5%	536	0.5%							
Waste management	8 695	8%	52 170	48%							

^{*} GTM does not supply Electricity Below minimum standard, these signify no access

COMPONENT C: CASH FLOW MANAGEMENT AND INVESTMENT.

5.9 CASH FLOW STATEMENTS

The Cash Flow Statement is exhibited in the 2021/22 Annual Financial Statements. The municipality closed with a positive cash and cash equivalent of R147 461 260 as of 30 June 2022.

5.10 BORROWING AND INVESTMENT

Section 18 of the MFMA determines, inter alia, that a Municipality may make use of borrowed funds, but only to finance capital expenditure. External borrowing represents capital funding. It must, however, be emphasised that although external borrowing represents capital funding, it has a negative effect on the operational budget in the form of interest and depreciation. The result of this is less funds available for maintenance and general administrative costs.

The current outstanding external loans of Greater Tzaneen Municipality amounts to R127 million. This amount includes R30 million loan stock and R97 million annuity loans.

Investments

Details of the investments of Greater Tzaneen Municipality are disclosed in note 5 of the annual financial statement. The valuation of unlisted investments are as follows:

 Standard Bank
 R22 352 185

 ABSA
 R17 592967

Loan stock: Standard Bank

An investment of R11 350 000 has been made with Standard bank to repay a loan R30 million on maturity date. The loan bears interest at a rate of 12.09% per annual, and the value of the investment amounts to R22 352 185. The investment has been ceded to standard Bank as security to repay the loan on 16 October 2025.

5.11 SUPPLY CHAIN MANAGEMENT.

The Bid Committees (Bid Specification, Bid Evaluation and Bid Adjudication Committees) have been established. Advertised tenders are being evaluated, adjudicated and awarded in terms of the Supply Chain Management Policy. Quarterly reports on tenders are tabled to Council.

5.12 GRAP COMPLIANCE

GRAP is the acronym for **G**enerally **R**ecognized **A**ccounting **P**ractice and it provides the rules by which municipalities are required to maintain their financial accounts. Successful GRAP compliance will ensure that municipal accounts are comparable and more informative for the municipality. It will also ensure that the municipality is more accountable to its citizens and other stakeholders. Information on GRAP compliance is needed to enable National Treasury to assess the pace of progress and consider the implications.

GLOSSARY

Accessibility	Explore whether the intended beneficiaries are able to access services or outputs.
indicators	
Accountability	Documents used by executive authorities to give "full and regular" reports on the matters under their
documents	control to Parliament and provincial legislatures as prescribed by the Constitution. This includes plans,
	budgets, in-year and Annual Reports.
Activities	The processes or actions that use a range of inputs to produce the desired outputs and ultimately
	outcomes. In essence, activities describe "what we do".
Adequacy	The quantity of input or output relative to the need or demand.
indicators	
Annual Report	A report to be prepared and submitted annually based on the regulations set out in Section 121 of the
	Municipal Finance Management Act. Such a report must include annual financial statements as
	submitted to and approved by the Auditor-General.
Approved	The annual budget of a Municipality as audited by the Auditor General and approved by Council or a
Budget	provincial or national executive.
Baseline	Current level of performance that a Municipality aims to improve when setting performance targets.
	The baseline relates to the level of performance recorded in a year prior to the planning period.
Basic municipal	A municipal service that is necessary to ensure an acceptable and reasonable quality of life to citizens
service	within that particular area. If not provided it may endanger the public health and safety or the
	environment.
Budget year	The financial year for which an annual budget is to be approved – means a year ending on 30 June.
Cost indicators	The overall cost or expenditure of producing a specified quantity of outputs.
Distribution	The distribution of capacity to deliver services.
indicators	
Financial	Includes at least a statement of financial position, statement of financial performance, cash-flow
Statements	statement, notes to these statements and any other statements that may be prescribed.
General Key	After consultation with MECs for local government, the Minister may prescribe general key
performance	performance indicators that are appropriate and applicable to local government generally.
indicators	
Impact	The results of achieving specific outcomes, such as reducing poverty and creating jobs.
Inputs	All the resources that contribute to the production and delivery of outputs. Inputs are "what we use to
	do the work". They include finances, personnel, equipment and buildings.
Integrated	Set out municipal goals and development plans.
Development	
Plan (IDP)	
National Key	Service delivery & infrastructure
performance	Economic development
areas	Municipal transformation and institutional development
	Financial viability and management

	Good governance and community participation
Outcomes	The medium-term results for specific beneficiaries that are the consequence of achieving specific
	outputs. Outcomes should relate clearly to an institution's strategic goals and objectives set out in its
	plans. Outcomes are "what we wish to achieve".
Outputs	The final products, or goods and services produced for delivery. Outputs may be defined as "what we
	produce or deliver". An output is a concrete achievement (i.e. a product such as a passport, an action
	such as a presentation or immunization, or a service such as processing an application) that
	contributes to the achievement of a Key Result Area.
Performance	Indicators should be specified to measure performance in relation to input, activities, outputs,
Indicator	outcomes and impacts. An indicator is a type of information used to gauge the extent to
	which an output has been achieved (policy developed, presentation delivered, service rendered)
Performance	Generic term for non-financial information about municipal services and activities. Can also be used
Information	interchangeably with performance measure.
Performance	The minimum acceptable level of performance or the level of performance that is generally accepted.
Standards:	Standards are informed by legislative requirements and service-level agreements. Performance
	standards are mutually agreed criteria to describe how well work must be done in terms of quantity
	and/or quality and timeliness, to clarify the outputs and related activities of a job by describing what
	the required result should be. In this EPMDS performance standards are divided into indicators and
	the time factor.
Performance	The level of performance that municipalities and its employees strive to achieve. Performance Targets
Targets:	relate to current baselines and express a specific level of performance that a Municipality aims to
	achieve within a given time period.
Service Delivery	Detailed plan approved by the Mayor for implementing the Municipality's delivery of services;
Budget	including projections of the revenue collected and operational and capital expenditure by vote for each
Implementation	month. Service delivery targets and performance indicators must also be included.
Plan	
Vote:	One of the main segments into which a budget of a Municipality is divided for appropriation of money
	for the different departments or functional areas of the Municipality. The Vote specifies the total
	amount that is appropriated for the purpose of a specific department or functional area.

ANNEXTURE F- PERFORMANCE OF SERVICE PROVIDERS

Municipal Systems Act, No.32 of 2000 Section 46 (1) (a) stipulates that a municipality must prepare for each financial year a performance reflecting the performance of the municipality and of each service provider during the financial year. Below is the performance of external service providers during the year under review:

Table 1	165: Evaluation of Service	Provider Performa	nce for 2021/2	2								
Dept	Project name	Name of Service provider	Source of funding	Contract Start date	Contract End date	Challenges with service provider performance and/or interventions	service 1 - Po	Assessment SCORE given to service provider (Scale 1-5) 1 - Poor 2 - Fair 3 - Average 4 - Good 5 - Excellent			Assessment comments (reason for assessment score provided)	Expenditure (Year to date)
MM	Legal services	Mahumani Inc. Attorneys	Own funds	2017/10/01	Three Year Contract	The Service Provider was appointed to liquidate the Phadima Phadima Group Holding Company which was unable to pay a debt owed to the Municipality and to review development contracts.	4	4	4	4	The Service Provider is discharging the services as instructed by the Municipality and doing exceptionally well.	R528 560.40
MM	Legal services	Talane & Associates	Own funds	2017/10/01	Three Year Contract	The Service Provider was appointed to defend the cases of Siphiwe Engineering case, Nkuna Traditional Authority Case, Letaba Pakkers, Malunga Tax Consultants and the Disciplinary Hearing of an employee.	5	5	5	5	The Service Provider is doing exceptionally well and have 100% record of all the disputes referred to them.	R4 167 348.23

Dept	Project name	Name of Service provider	Source of funding	Contract Start date	Contract End date	Challenges with service provider performance and/or interventions	service 1 - Po	ment SCC e provider or 2 - ge 4 - Go Excelle	· (Scale · Fair ood		Assessment comments (reason for assessment score provided)	Expenditure (Year to date)
MM	Legal services	Mohale Inc. Attorneys	Own funds	2017/10/01	Three Year Contract	The Service Provider was appointed to defend the case of Hlimbyi Trading Enterprise against the Municipality.	4	4	4	4	The Service Provider is doing exceptionally well and have 100% record of all the disputes referred to them.	R654 765.30
MM	Legal services	Machaba Inc Attorney	Own funds	2017/10/01	Three Year Contract	The Service Provider was appointed to defend the Municipality in the case of Greater Tzaneen Municipality and its Managers, and to do the Transfers of Properties, to be the Peosecutor in Disciplinary Hearings.	3	4	4	4	The Service Provider is discharging his services slowly as instructed.	R3 689 678.90
ММ	Legal services	TJ Machete Attorneys	Own funds	2017/10/01	Three Year Contract	The Service Provider was appointed to defend the case of Mapheto Business Enterprise and to Chair Disciplinary Hearings.	5	4	4	4	The Service Provider has done 100% excellently well and the cases were completed succesfully with ease in record time.	R1 925 213.80

Dept	Project name	Name of Service provider	Source of funding	Contract Start date	Contract End date	Challenges with service provider performance	Assessi service 1 - Po	nent SCC provider	RE giv (Scale	ven to 2 1-5) 3 -	Assessment comments (reason for	Expenditure (Year to date)
						and/or interventions		je 4 - Go Excelle	ood	5 -	assessment score provided)	
MM	Strategic Support	IGS	Own Funding	November 2021	October 2024	None	-	4	4	4	Performance satisfactory	R828 000
CFO	General Valuation Roll	Uniqueco	Own funding	July 2017	June 2023	None	4	4	4	4	Service Provider deliver on requirements as per Service Level Agreement	R 442 616.54
CFO	Meter Reading Services	Baatshuma (PTY) Ltd	Own Funding	October 2018	August 2022	Engagement of Electrical team for reading assistance, challenges with system integration Inzalo, still unresolved	3	3	3	3	We still experiencing readings not able to import, challenges with Inzalo on data completeness and system integration.	R 6 962 914.5
CFO	Disconnection and reconnection of services	Baatshuma (PTY) Ltd	Own funding	October 2018	July 2022	Daily disconnection of electrical and water meters as per extracts from system, managing disconnection and	3	3	3	3	Given the challenges on farms for disconnection the overall performance in town is satisfactory	

Dept	Project name	Name of Service	Source of funding	Contract Start date	Contract End date	Challenges with service provider		nent SCC provider			Assessment comments	Expenditure (Year to date)
		provider				performance and/or interventions	1 - Po Averag	or 2 - le 4 - Go Excelle		3 - 5 -	(reason for assessment score provided)	
						reconnection of services.						
CFO	Debt Collection	Transactional Capital Recoveries	Own funding	October 2019	September 2022	Challenges with accurate system balance files, payment files thus however debt collection process are efficient.	3	3	3	3	Performance satisfactory	R13 583 483.32
CFO	Provision of value added Tax Services	PK Consulting	Own funding	January 2021	December 2022	None	4	4	4	4	Transfer of skills continuous	R 4 764 496
CFO	Consultants for Assets Management	ARMS	Own funding	March 2020	November 2022	None	4	4	4	4	Credible Assets register	R 4 792 382.20
CFO	Mscoa project	Inzalo	Own funding	July 2017	June 2022	Various challenges, but addressed with implementation	4	4	4	4	Very complex, processes with many stakeholders	R 13 525 860.24
CFO	Insurance	Kunene Makopo Brokers	Own funding	January 2022	December 2022	Turn around time on claims reported	3	3	4	4	Turnaround time on claims reported	R185 000
CORP	Microsoft products	CHMVuwani	GTM/ IT	2017/11/28	2020/10/28	None	5	5	5	5	Exceptional Performance	1562101,49
CORP	Printing Services	Limpopo Nashua	GTM/IT	2018/08/01	7/31/2021	Delays on the replacement of damaged parts.	4	4	3	3	Average Performance	R 2 110 794

GTM | GLOSSARY 200

Dept	Project name	Name of Service	Source of funding	Contract Start date	Contract End date	Challenges with service provider	service	ment SCC provider	(Scale		Assessment comments		iditure (Year o date)
		provider				performance and/or interventions	1 - Po Averag	or 2 - ge 4 - Go Excelle		3 - 5 -	(reason for assessment score provided)		
CORP	Printing Services	Phinnet Communication	GTM/ IT	2018/08/01	7/31/2021	None	4	4	4	4	Exceptional Performance	R	747 500
CORP	Telephone Services	Call Save	GTM/ IT	2017/05/01	2020/04/30	None	3	3	4	4	Exceptional Performance	R	913 617
CORP	Leasing of ICT LAN Equipment	CHM Vuwani Computer Solutions	GTM/IT	1/01/2019	31/12/2022	None	5	5	5	5	Exceptional Performance	R	1 175 330
CORP	Leasing of Servers and storage equipment.	First technology (pty)	GTM/IT	1/01/2019	31/12/2022	None	5	5	5	5	Exceptional Performance	R	735 414
CORP	Grader Operator Training	Gumela Projects		2021/02/01	2021/02/28		N/A	N/A	5	N/A	Exceptional Performance		R43 475
CORP	Cherry Picker Training	Gumela Projects		2021/02/01	2021/02/28		N/A	N/A	5	N/A	Exceptional Performance		R43 475
CORP	Truck Mounted Crane Training	Gumela Projects		2021/02/01	2021/02/28		N/A	N/A	2	N/A	Perormance was fair		R43 475
CORP	Recognition of Prior Learning	Gumela Projects		17/12/2020	30/06/2021		N/A	N/A	5	5	Exceptional Performance		R366 850

Table 1	65: Evaluation of Service P	rovider Performa	nce for 2021/2	2								
Dept	Project name	Name of Service provider	Source of funding	Contract Start date	Contract End date	Challenges with service provider performance and/or interventions	service 1 - Po	Assessment SCORE given to service provider (Scale 1-5) 1 - Poor 2 - Fair 3 - Average 4 - Good 5 -			Assessment comments (reason for assessment score	Expenditure (Year to date)
								Excelle	ent		provided)	
CORP	Safety, Health and Environment Training (SHE)	Nyankwavi Investment		01/05/2021	30/05/2021		N/A	N/A	N/A	5	Exceptional Performance	R209 998
CORP	Effective Minutes taking and report writing	Paseka Business Enterprise		17/02/2021	18/02/2021		N/A	N/A	N/A	5	Exceptional Performance	R160 000
CORP	Facility Cleaning	Paseka Business Enterprise		15/02/2021	16/02/2021		N/A	N/A	N/A	4	Performance was good	R168 000
CORP	Protocol Training	DTM Consulting		01/02/2021	28/02/2021		N/A	N/A	5	N/A	Exceptional Performance	R80 011
CORP	Operating Regulations for High Voltage System (ORHVS) and Pump Operation and Maintanance	Manjocor Projects and Training Academy		01/02/2021	28/02/2021		N/A	N/A	5	N/A	Exceptional Performance	R28 750

Table 1	65: Evaluation of Service I	Provider Performa	nce for 2021/2	2								
Dept	Project name	Name of Service provider	Source of funding	Contract Start date	Contract End date	Challenges with service provider performance and/or interventions	service 1 - Po	ment SCO provider or 2 ge 4 - G Excelle	r (Scale - Fair ood		Assessment comments (reason for assessment score provided)	Expenditure (Year to date)
CORP	Advanced Excel	Nyankwavi Investment		01/05/2021	30/05/2021		N/A	N/A	N/A	5	Exceptional Performance	R197 505.06
CORP	Change Management Training	DTM Consulting		19/10/2020	22/10/2020		5	N/A	N/A	N/A		R281 750
CORP	Disaster Recovery Plan	Afrocentric IP	Own funds	1/01/2019	31/12/2019	None	5	5	5	5	Exceptional Performance	146707.34
CSD	Provision of physical security	Mapheto Business Services	GTM	01/06/2019	31/08/2021	Disregard to service level agreement. Enforcement of penalty clause to recoup money for the municipality	2				Thefts of council assets	28 800 000,00
CSD	Provision of physical security	George B Security (PTY) Ltd	GTM	01/09/2021	31/08/2024	Some Security Guards not enforcing access control. Meeting was held to resolve the matter.	4				SLA is fully implemented and deploy Security Guards accordingly.	R53 000 000,00
CSD		Diamond Jam Security (PTY) Ltd	GTM	01/04/2019	31/03/2022 On a month to month	Theft of critical infrastructure assets at Sub Stations. We	4				Due to its monitoring and patrol thefts of	R10 000 000,00

Dept	Project name	Name of Service	Source of funding	Contract Start date	Contract End date	Challenges with service provider		ment SCC provide			Assessment comments		iture (Year date)
		provider	, s			performance and/or interventions	1 - Po	or 2 ge 4-G Excelle	· Fair ood	3 - 5 -	(reason for assessment score provided)		,
	Protection of Critical Infrastructure				until new service provider appointed after SCM processes	appointed physical security to argument the New Western Sub Station due to its strategic distribution areas.					assets have been reduced substantially.		
CSD	Installation and Monitoring of Surveillance Cameras	Alcari 433 CC	GTM	01/07/2022	31/5/2025	None	New contract				New contract		
EED	Deeside 11kV line Phase 2	Calibre Consulting Engineers	DBSA LOAN	30/09/2020	30/06/2022	Designing and administer the execution of rebuilding of overhead lines	1	1	1	1	Performance was poor	R	-
EED	Rebuilding of Deeside 11kV line Phase 2	Ngwanakoko Trading Enterprise	DBSA LOAN	12/04/2021	30/06/2022	Construction replacing poles and conductors	1	1	1	1	Performance was poor	R	47 658,93
EED	Yamorna/ Shivurali 11kV line Ph2	Calibre Consulting Engineers	DBSA LOAN	30/09/2020	30/06/2022	Designing and Administer the execution of rebuilding of overhead lines	1	1	1	1	Performance was poor	R	-

Table 1	65: Evaluation of Service P	Provider Performa	nce for 2021/22	2								
Dept	Project name	Name of Service provider	Source of funding	Contract Start date	Contract End date	Challenges with service provider performance and/or interventions	service 1 - Po	ment SCO provider or 2 ge 4 - G Excelle	· (Scale · Fair ood		Assessment comments (reason for assessment score provided)	Expenditure (Year to date)
EED	Rebuilding of Yamorna/ Shivurali 11kV line Ph2	Machawana Trading Enterprise	DBSA LOAN	20/04/2021	30/06/2022	Construction replacing poles and conductors	2	2	2	2	Performance was unsatisfactory	R -
EED	Contractor for Refurbishment of the Ebenhezer 33kV Feeder-	Omphile Electrical Contractor	DBSA LOAN	01/06/2021	30/06/2022	Construction replacing poles and conductors	5	5	5	5	Performance was excellent	R 1 026 146,88
EED	Letaba 33kV line	Calibre Consulting Engineers	DBSA LOAN	30/09/2020	30/06/2022	Designing and Administer the execution of rebuilding of overhead lines	1	1	1	1	Performance was poor	R -
EED	Rebuilding of Letaba 33kV line	Manco Business Enterprise	DBSA LOAN	12/03/2021	30/06/2022	Construction replacing poles and conductors	1	3	3	3	Performance was satisfactory	R -
EED	Installation of a 33kV Voltage Regulator on the Ebenezer 33Kv feeder.	Calibre Consulting Engineers	DBSA LOAN	30/09/2020	30/06/2022	Designing and Administer the execution of rebuilding of overhead lines	1	1	1	1	Performance was poor	R -
EED	Installation of a 33kV Voltage Regulator on the Ebenezer 33Kv feeder.	Omphile Electrical	DBSA LOAN	04/06/2021	30/06/2022	Supply, Install and Commission Voltage Regulator	3	3	3	3	Performance was satisfactory	R -

Dept	Project name	Name of Service	Source of funding	Contract Start date	Contract End date	Challenges with service provider		ment SCC provider			Assessment comments		nditure (Year to date)
		provider				performance and/or interventions	1 - Po Averaç	or 2 - ge 4 - Go Excelle		3 - 5 -	(reason for assessment score provided)		
EED	Rebuilding of California 11kV line	Tshabalala Multi Purpose Workshop	DBSA LOAN	12/05/2020	30/09/2021	Construction replacing poles and conductors	5	5	5	5	Performance was excellent	R	1 311 293,47
EED	Replace 2 x 20 MVA 66/11 kV at Tzaneen main sub	Chule Projects	DBSA LOAN	11/08/2020	30/06/2022	Administer the execution of the project. Contruction phase	4	4	4	n/a	Performance was good	R	993 029,62
EED	Replace 2 x 20 MVA 66/11 kV at Tzaneen main sub	Rems Electrical	DBSA LOAN	01/07/2020	30/06/2022	Busy with installation of apparatus.	4	4	4	n/a	Performance was good	R	8 106 467,26
EED	Design and Supervision for Rebuilding of Haenertsburg_ Green Fog 11kv lines	Calibre Consulting Engineers	DBSA LOAN	01/07/2019	30/06/2022	Designing and Administer the execution of rebuilding of overhead lines	1	1	1	1	Performance was poor	R	63 076,25
EED	Rebuilding of Haenertsburg_ Green Fog 11kv lines	Omphile Electrical and Construction	DBSA LOAN	07/09/2021	30/06/2022	Construction replacing poles and conductors	3	3	3	3	Performance was satisfactory	R	495 103,54

	65: Evaluation of Service I		1		0	Ob all and 101	Α)DE :				!!t ()/
Dept	Project name	Name of Service	Source of funding	Contract Start date	Contract End date	Challenges with service provider		nent SCC provide			Assessment comments		nditure (Year to date)
		provider				performance and/or interventions	1 - Po Averag	or 2 je 4 - G Excelle		3 - 5 -	(reason for assessment score provided)		
EED	Contractor for Refurbishment of the Ebenhezer 33kV Feeder-	Rivisi Electrical Contractor	DBSA LOAN	12/03/2020	31/12/2020	Construction replacing poles and conductors	1	2	2	1	Performance was unsatisfactory	R	806 616,30
EED	Electrification of Pelana	Uranus Consulting Engineers	INEP	05/06/2020	30/04/2022	Design and Administer the construction of electrification project	4	4	n/a	n/a	Performance was good	R	593 915,00
EED	Electrification of Pelana	Manco Business Enterprise	INEP	10/06/2021	30/04/2022	Construction work to electrifiy households	4	3	n/a	n/a	Performance was good	R	3 959 732,02
EED	Electrification of Senakwe	Uranus Consulting Engineers	INEP	05/06/2020	30/06/2022	Design and Administer the construction of electrification project	n/a	3	3	3	Performance was satisfactory	R	-
EED	Electrification of Senakwe	N/A	INEP	01/06/2021	30/12/2022	Construction work to electrifiy households	n/a	n/a	n/a	n/a	Performance was poor	R	173 997,59
EED	Electrification of Bakgaga Village	Chule Projects	INEP	12/06/2020	30/06/2022	Design and Administer the construction of electrification project	4	3	4	4	Performance was good	R	_

Table 1	65: Evaluation of Service P	rovider Performa	nce for 2021/2	2								
Dept	Project name	Name of Service provider	Source of funding	Contract Start date	Contract End date	Challenges with service provider performance and/or interventions	service 1 - Po	ment SCC e provider or 2 ge 4 - G Excelle	r (Scale - Fair ood		Assessment comments (reason for assessment score provided)	Expenditure (Year to date)
EED	Electrification of Bakgaga Village	Kedibone Construction	INEP	20/01/2021	30/06/2022	Construction work to electrifiy households	4	4	4	4	Performance was good	R ·
EED	Electrification of Musiphani	Chule Projects	INEP	12/06/2020	30/06/2022	Design and Administer the construction of electrification project	3	2	3	3	Performance was satisfactory	R .
EED	Electrification of Musiphani	Maipi Civil & Electrical Construction	INEP	10/02/2021	30/06/2022	Construction work to electrify households	2	3	3	2	Performance was satisfactory	R
EED	Electrification of Runnymede	Chule Projects	INEP	12/06/2020	30/06/2022	Design and Administer the construction of electrification project	3	3	2	2	Performance was unsatisfactory	R ·
EED	Electrification of Runnymede	Rivisi Electrical	INEP	10/02/2021	30/06/2022	Construction work to electrifiy households	1	1	1	1	Performance was poor	R 597 852,59

Dept	Project name	Name of Service provider	Source of funding	Contract Start date	Contract End date	Challenges with service provider performance and/or	service 1 - Po	nent SCC provider or 2 - ge 4 - Go	(Scale		Assessment comments (reason for assessment	Expenditure (Yea
						interventions	Averaç	Excelle		5-	score provided)	
EED	Electrification of Sonkwane	Chule Projects	INEP	12/06/2020	30/06/2021	Design and administer the construction of electrification project	4	4	4	4	Performance was good	R
EED	Electrification of Sonkwane	Khakhi Electrical	INEP	17/02/2021	30/06/2022	Construction work to electrify households	4	4	4	4	Performance was good	R
EED	Electrification of Mavele Phase 5	Calibre Consulting Engineers	INEP	30/09/2020	30/06/2022	Project deferred due to reduction of budget	1	1	1	1	Performance was poor	R
EED	Electrification of Mavele Phase 5	Machwana Trading Enterprise	INEP	17/11/2021	30/06/2022	Contractor appointed, handing over to be conducted	3	3	3	3	Performance was satisfactory	R 2 924 586
EED	Electrification of 240 units at Mavele	Calibre Consulting Engineers	INEP	01/07/2019	31/03/2022	Design and Administer the construction of electrification project	1	1	1	1	Performance was poor	R 262 788

Dept	Project name	Name of Service	Source of funding	Contract Start date	Contract End date	Challenges with service provider		nent SCC provider			Assessment comments		diture (Year o date)
		provider				performance and/or interventions		or 2 - je 4 - Go Excelle	ood	3 - 5 -	(reason for assessment score provided)		
EED	Multi year contract/ Specialize Maintenance	Chule Projects	Operational	27/05/2021	26/05/2024	Specialized Maintenance within the electrical department (Metering, Protection & GMR 2.1)	3	4	3	3	Performance was satisfactory	R	1 911 263,10
EED	Maintenance and Refurbishment of Overhead power line and other related Equipment	Rivisi Electrical Contractors	GTM	21/06/2021	20/06/2024	Emergency line rebuilding and new electricity connections	3	3	3	3	Performance was satisfactory		
EED	Electricity Tarrifs & Power factor correction analysis	GLS Consulting	Operational	22/06/2021	30/09/2022	Develop cost of supply, electricty tariff structure and perform power factor correction analysis	4	3	3	2	Performance was satisfactory	R	525 564,37
EED	Electrification of 29 units at New Phephene	Phandzani Projects	INEP	01/06/2021	30/06/2022	Design and Administer the construction of electrification project	4	4	4	4	Performance was good	R	34 043,47

Dept	Project name	Name of Service	Source of funding	Contract Start date	Contract End date	Challenges with service provider		ment SCC provider			Assessment comments		nditure (Year to date)
		provider				performance and/or interventions		or 2 - je 4 - Go Excelle	ood	3 - 5 -	(reason for assessment score provided)		
EED	Electrification of 30 units at New Rita	Phandzani Projects	INEP	01/06/2021	30/06/2022	Design and Administer the construction of electrification project	4	4	4	4	Performance was good	R	35 217,38
EED	Electrification of 618 units at Winny Mandela	Superior Quality Engineering	INEP	03/06/2021	30/06/2022	Design and Administer the construction of electrification project	4	3	2	2	Performance was good	R	993 331,91
EED	Electrification of 618 units at Winny Mandela	Murangane Projects	INEP	13/01/2022	30/06/2022	Construction work to electrifiy households	4	4	4	4	Performance was good	R	7 172 881,35
EED	Electrification of Tarentaalrand	Asonke Engineering	INEP	28/04/2022	30/06/2023	Conduct preliminary designs for electrification project	n/a	n/a	n/a	3	Performance was satisfactory		R 40 000,00

Dept	Project name	Name of Service	Source of funding	Contract Start date	Contract End date	Challenges with service provider	service	ment SCC provider	(Scale	e 1-5)	Assessment comments		ture (Year date)
		provider				performance and/or interventions	1 - Po Averaç	or 2 - ge 4 - Go Excelle	Fair ood ent	3 - 5 -	(reason for assessment score provided)		
EED	Electrification of Nkomanini	Muteo Consulting	INEP	28/04/2022	30/06/2023	Conduct preliminary designs for electrification project	n/a	n/a	n/a	5	Performance was excellent		R246 785
EED	Electrification of Mokgwathi	Phandzani Projects	INEP	04/05/2022	30/06/2023	Conduct preliminary designs for electrification project	n/a	n/a	n/a	4	Performance was good	R	96 160
EED	Electrification of Ramotshinyadi	Ady EM Technical	INEP	28/04/2022	30/06/2023	Conduct preliminary designs for electrification project	n/a	n/a	n/a	4	Performance was good	R	67 320
EED													

Table 1	65: Evaluation of Service P	rovider Performa	nce for 2021/2	2									
Dept	Project name	Name of Service provider	Source of funding	Contract Start date	Contract End date	Challenges with service provider performance and/or interventions	service 1 - Po	ment SCC e provider or 2 - ge 4 - Go Excelle	· (Scale · Fair ood		Assessment comments (reason for assessment score provided)		diture (Year o date)
EED	Electrification of Maribathema	Muteo Consulting	INEP	28/04/2022	30/06/2023	Conduct preliminary designs for electrification project	n/a	n/a	n/a	5	Performance was excellent	R	40 800
EED	Electrification of Mugwazeni	Prolink Consulting Engineers	INEP	28/04/2022	30/06/2023	Conduct preliminary designs for electrification project	n/a	n/a	n/a	4	Performance was good	R	114 380
EED	Maintenance of Air Conditioners	Mpho Air Conditioning Services	Own Funding, OPEX	09/12/2021	08/12/2024	Maintenance and repair of air conditioners as and when required	n/a	n/a	4	4	Good performance that meets set standards		R860 852-63

Dept	Project name	Name of Service provider	Source of funding	Contract Start date	Contract End date	Challenges with service provider performance and/or interventions	service 1 - Po	nent SCC provider or 2 - le 4 - Go Excelle	· (Scale · Fair ood	ven to e 1-5) 3 - 5 -	Assessment comments (reason for assessment score provided)	Expenditure (Year to date)
ESD	Upgrading of Mulati Access Road	Engineer: Letsopa Consulting Engineers	MIG	12/02/21	30/08/2022	None	3	4	3	4	The project extension of time was approved	R46 716 746,33
ESD	Upgrading of Mulati Access Road	Contractor: Mmqomo Trading	MIG	12/02/21	30/08/2022	Delay due MIG financial constraints	3	4	n/a	4	The project extension of time was approved	
ESD	Matapa to Leseka Access Road	Engineer: MGM Bluhray Engineers	MIG	08/08/19	30/09/2022	Engineer did not submit the close-out report	3	2	n/a	n/a	Poor performance of the RE	R43 280 709,56

Dept	Project name	Name of Service	Source of funding	Contract Start date	Contract End date	Challenges with service provider	service	ment SCC provider			Assessment comments	Expenditure (Year to date)
		provider				performance and/or interventions	1 - Po Averag	or 2 - je 4 - Go Excelle		3 - 5 -	(reason for assessment score provided)	
ESD	Matapa to Leseka Access Road	Contractor: Zakes Contraction	MIG	08/08/19	30/09/2022	None	3	3	n/a	n/a	Extension of time was approved	R43 280 709,56
ESD	Paving of Moseanoka to Cell C Pharare Internal Streets in Ward 28	Engineer: Sky High Consulting Engineers	MIG	09/02/2021	04/02/2023	None	4	4	4	5	The contractor volunteered to implement the project while awaiting budget adjustment	R27 928 003,69
ESD	Paving of Moseanoka to Cell C Pharare Internal Streets in Ward 28	Contractor: Eternity Star Trading	MIG	09/02/2021	04/02/2023	Slow progress in the 3 rd quarter due to MIG financial constraints	4	4	3	5	The contractor volunteered to implement the project while awaiting budget adjustment	

Dept ESD	Paving of Risaba, Mnisi, Shando, to Driving School in ward 5	Name of Service provider Engineer: Botshabelo Consulting Engineers	Source of funding MIG	Contract Start date	Contract End date	Challenges with service provider performance and/or interventions Delay due MIG financial constraints	Assessment SCORE given to service provider (Scale 1-5) 1 - Poor 2 - Fair 3 - Average 4 - Good 5 - Excellent				Assessment comments (reason for assessment score provided)	Expenditure (Year to date)
							ESD	Paving of Risaba, Mnisi, Shando, to Driving School in ward 5	Contractor: Mbanga Trading	MIG	05/02/2021	30/11/2022
ESD	Paving of Main road from Nduna, Mandlakazi, Efrika, Zangoma, Mpemyisi to Jamba Cross Internal Street (in ward 13) and Nwamitwa Bridge via Nhlengeleti School to Taxi Rank, Clinic via Lwandlamoni School to Nwamitwa/Mandlakazi Road (in Ward 12)	Engineer: Makasela Consulting Engineers	MIG	08/02/2021	30/10/2022	None	4	4	4	4	Good performance	R48 622 758,40
ESD	Maintenance of tarred roads	Contractor: Moepeng Trading	MIG	08/02/2021	30/10/2022	Delay due MIG financial constraints	4	4	n/a	4	The project extension of time was approved	
ESD	Nelson Ramodike High School Access Road	Engineer: Conceptual	MIG	07/08/19	30/08/2021	None	4	n/a	n/a	n/a	Project was finished in the 1 st quarter	R39 724 364,72

Dept	Project name	Name of Service	Source of funding	Contract Start date	Contract End date	Challenges with service provider		ment SCC provide			Assessment comments	Expenditure (Year to date)
		provider				performance and/or interventions	1 - Po Averaç	or 2 ge 4 - G Excelle		3 - 5 -	(reason for assessment score provided)	
		Consulting Engineers										
ESD	Nelson Ramodike High School Access Road	Contractor: Selby Construction	MIG	07/08/19	30/08/2021	None	4	n/a	n/a	n/a	Project was finished in the 1 st quarter	
ESD	Nelson Ramodike High School Access Road	Contractor: Selby Construction	MIG	07/08/19	30/08/2021	None	4	n/a	n/a	n/a	Project was finished in the 1 st quarter	R16 245 113,67
ESD	Upgrading of CODESA to Hani Street Paving	Engineer: KMSD Consulting Engineers	MIG	27/01/2021	30/06/2022	Contractor too slow	2	2	2	2	Failed to address poor performance of the contractor	
ESD	Upgrading of CODESA to Hani Street Paving	Contractor: PGN Construction	MIG	27/01/2021	30/06/2022	Slow progress for construction	2	2	1	1	Contractor did not finish the project according to the estimated	

Dept	Project name	Name of Service provider	Source of funding	Contract Start date	Contract End date	Challenges with service provider performance and/or interventions	service 1 - Po	nent SCC provider or 2 je 4 - G Excelle	r (Scale - Fair ood		Assessment comments (reason for assessment score provided)		nditure (Year to date)
											completion date		
ESD	Maintenance of stormwater Drainage systems	Kamojoe Tradding & Projects	Own	2017/05/01	2021/06/30	None	n/a	n/a	n/a	n/a	No order issued this quarter		
ESD	Maintenance of stormwater Drainage systems	Rekhuditse	Own	2017/05/01	2021/06/30	None	n/a	n/a	n/a	n/a	No order issued this quarter		
ESD	Upgrading of Lenyenye Taxi Rank	Makasela Consulting an Projects	MIG	2019/11/06	2020/11/06	None	4	n/a	n/a	n/a	Good performance by the service provider	R	2 308 257
ESD	Upgrading of Lenyenye Taxi Rank	Mabule Rail and Infrustructure	MIG	2019/11/06	2020/11/06	None	4	n/a	n/a	n/a	Good performance by the service provider	R	9 882 609
ESD	Upgrading of Mulati Access Road	Letsopa Project Managers and Consulting Engineers	MIG	2021/02/12	2022/02/12	None	n/a	n/a	4	4	Good performance by the service provider	R	32 020 816

Dept	Project name	Name of Service	Source of funding	Contract Start date	Contract End date	Challenges with service provider		nent SCC provide			Assessment comments		enditure (Year to date)
		provider				performance and/or interventions	1 - Po Averag	or 2 - e 4 - G Excelle		3 - 5 -	(reason for assessment score provided)		
ESD	Upgrading of Mulati Access Road	Mmqomo Trading	MIG	2021/02/12	2022/02/12	Delay by Eskom to remove electrical poles	n/a	n/a	4	4	Good performance by the service provider		
ESD	Construction of Mawa Block 12 Low level bridge	AM Consulting Engineers	MIG	2019/08/13	2020/09/15	none	5	n/a	n/a	n/a	Good performance by the service provider	R	843 856
ESD	Construction of Mawa Block 12 Low level bridge	Matome wa Monareng Sercurity and Projects	MIG	2019/08/13	2020/09/15	none	5	n/a	n/a	n/a	Good performance by the service provider	R	843 856
ESD	Upgrading of Relela Access Road	Makasela Consulting an Projects	MIG	2018/09/07	2020/11/11	none	4	3	n/a	n/a	Good performance by the service provider	R	4 580 202
ESD	Upgrading of Relela Access Road	Leb P Construction	MIG	2018/09/07	2020/11/11	none	5	4	n/a	n/a	Good performance by the service provider	R	16 252 448
ESD	Mmatapa to Leseka Access Road	MGM- BLUHRAY ENGINEERS	MIG	2018/09/07	2021/04/30	None	5	4	3	4	Good performance by the service provider	R	21 666
ESD	Mmatapa to Leseka Access Road	Zacks Business Enterprise	MIG	2018/09/07	2021/04/30	The contractor is behind programme	2	3	4	3	Poor performance by the service provider		272

Dept	Project name	Name of Service	Source of funding	Contract Start date	Contract End date	Challenges with service provider		ment SCC provider			Assessment comments	Expe	enditure (Year to date)
		provider				performance and/or interventions	1 - Po Averaç	or 2 - ge 4 - Go Excelle		3 - 5 -	(reason for assessment score provided)		
ESD	Nelson Ramodike High School Access Road	Conceptual Engineers	MIG	2019/06/27	2021/06/30	None	4	4	4	4	Good performance by the service provider	R	33 568
ESD	Nelson Ramodike High School Access Road	Selby Construction	MIG	2019/06/27	2021/06/30	Delays by sub- contractors	3	4	5	4	Good performance by the service provider		174
ESD	Mopye High School Access Road	Mosomo Consulting Engineers	MIG	2019/03/19	2020/03/19	None	4	4	5	n/a	Good performance by the service provider	R	3 619 304
ESD	Mopye High School Access Road	Eternity Star Investments	MIG	2019/03/19	2020/03/19	None	3	5	4	n/a	Good performance by the service provider	R	20 411 939
ESD	Upgrading of CODESA to Hani Street Paving	KMSD Engineering Consultants	MIG	2021/01/27	2022/05/30	None	3	4	4	4	Good performance by the service provider	R	12 562
ESD	Upgrading of CODESA to Hani Street Paving	PGN Civils	MIG	2021/01/27	2022/05/30	Project delayed due to disputes by sub-contractors	n/a	3	3	5	Contractor started very slow		328

	65: Evaluation of Service P				Cambrast	Challanges with	A		NDE «		A		al:4	/V
Dept	Project name	Name of Service provider	Source of funding	Contract Start date	Contract End date	Challenges with service provider performance and/or interventions	service 1 - Po	nent SCC provider or 2 - ge 4 - Go Excelle	· (Scale · Fair ood		Assessment comments (reason for assessment score provided)		to date	e (Year e)
ESD	Paving of Moseanoka to Cell C Pharare Internal Streets in Ward 28	Sky High Consulting Engineers	MIG	2021/02/09	2022/04/09	None	n/a	4	4	3	Good performance by the service provider	R		5 207
ESD	Paving of Moseanoka to Cell C Pharare Internal Streets in Ward 28	Eternity Star Investments	MIG	2021/02/09	2022/04/09	None	n/a	2	3	4	Contractor started very slow		028	0 201
ESD	Paving of Risaba, Mnisi, Shando, to Driving School in Ward 5	BCE (Pty) Ltd	MIG	2021/02/05	2022/02/05	None	n/a	n/a	5	4	Good performance by the service provider	R	422	6 469

Table 1	65: Evaluation of Service P	rovider Performaı	nce for 2021/22	2								
Dept	Project name	Name of Service provider	Source of funding	Contract Start date	Contract End date	Challenges with service provider performance and/or interventions	service 1 - Po	nent SCC provider or 2 je 4 - Go Excelle	· (Scale · Fair ood	e 1-5)	Assessment comments (reason for assessment score provided)	Expenditure (Year to date)
ESD	Paving of Risaba, Mnisi, Shando, to Driving School in Ward 5	Mbanga Trading	MIG	2021/02/05	2022/04/05	Existing illegal water connections	n/a	n/a	5	5	Good performance by the service provider	

Dept	Project name	Name of Service	Source of funding	Contract Start date	Contract End date	Challenges with service provider		nent SCC provider			Assessment comments	Expenditure (Year to date)
		provider				performance and/or interventions		or 2 - je 4 - Go Excelle	ood	3 - 5 -	(reason for assessment score provided)	
ESD	Paving of Main road from Nduna, Mandlakazi, Efrika, Zangoma, Mpemyisi to Jamba Cross Internal Street (in ward 13) and Nwamitwa Bridge via Nhlengeleti School to Taxi Rank, Clinic via Lwandlamoni School to Nwamitwa/Mandlakazi Road (in Ward 12)	Makasela Consulting an Projects	MIG	2021/02/08	2022/04/05	None	n/a	3	4	4	Good performance by the service provider	R 13 935 241

Dept	Project name	Name of Service	Source of funding	Contract Start date	Contract End date	Challenges with service provider		nent SCC provider			Assessment comments	Expenditure (Year to date)
		provider				performance and/or interventions	1 - Po Averag	or 2 - le 4 - Go Excelle		3 - 5 -	(reason for assessment score provided)	
ESD	Paving of Main road from Nduna, Mandlakazi, Efrika, Zangoma, Mpemyisi to Jamba Cross Internal Street (in ward 13) and Nwamitwa Bridge via Nhlengeleti School to Taxi Rank, Clinic via Lwandlamoni School to Nwamitwa/Mandlakazi Road (in Ward 12)	Moepeng Construction (Ward 13) / Selby Construction (Ward 12)	MIG	2021/02/08	2022/04/05	None	n/a	n/a	4	4	The score is avarage for two (2) contractors	

Table 1	65: Evaluation of Service P	rovider Performa	nce for 2021/22	2									
Dept	Project name	Name of Service	Source of funding	Contract Start date	Contract End date	Challenges with service provider		nent SCO provide			Assessment comments		nditure (Year to date)
		provider				performance and/or interventions	1 - Po Averag	or 2 e 4 - G Excelle		3 - 5 -	(reason for assessment score provided)		
ESD	Supply and Installation of High Mast Lights in Dan Village	Rivisi Electrical	MIG	2020/06/05	2021/06/28	Eskom delayed electrical connection	5	5	5	4	Good performance by the service provider	R	1 078 645
ESD	Renovation of Civic Centre Roof	MSW project Managers and Consulting Engineers	Own	01/07/2020	30/06/2021	None	5	5	5	4	Good performance by the service provider		R -
ESD	Fencing at Nkowankowa cemetery	Erol Construction	Own	05/05/2021	30/06/2021	None	n/a	n/a	n/a	4	Good performance by the service provider	R	599 500
ESD	Fencing at Lenyenye cemetery	Mmadintsi Construction	Own	28/04/2021	30/06/2021	None	n/a	n/a	n/a	3	Good performance by the service provider	R	301 875
ESD	Purchase of diesel standby generator for the Civic Centre in Tzaneen	Miluwani Electrical	Own	01/07/2020	30/09/2020	None	5	n/a	n/a	n/a	Good performance by the service provider		R712 378.54

Dept	Project name	Name of Service	Source of	Start date	End date	Physical Progress to date - (Narrative required)	Challenges and interventions	Ass	sessmen prov		ice	Assessment comments	R-value of contract (total
	name	provider	funding	uate		uate - (<u>Ivanianve requireu)</u>	interventions	(Scale	91-5) 1 3 -Avera 5 - Exc	- Poor age 4 -	2 - Good	(reason for assessment score provided)	period) / or Exp YTD
								Qtr 1	Qtr 2	Qtr 3	Qtr 4		
MM	Electronic Performance Reporting System	ActionIT	Own funds	Expired	Month to month renewal	ActionAssist is utilised for monthly performance reporting on the SDBIP and Individual KPIs, for extracting reports and auditing performance information.	None	5	5	5	5	System is user- friendly and turnaround time on requests for assistance are quick.	R21 000 pm
MM	Review of Land Availability agreements	Mahumani Inc. Attorneys	Own funds	2017/10/01	Three Year Contract	The Municipality appointed Developers to Develop relevant portions of the land belonging to the Municipality. The Developments were not moving the institution decided to appoint the attorneys from our panel of attorneys to put the developers on terms so that the Developments can be concluded, the meetings with the attorney and the developers are currently underway.	None	3	3	4	4	The Service Provider is discharging the services as instructed by the Municipality and improving very well every quarter.	The contract is for a period of 36 Months with no fixed amount as attorneys are paid as they do their work from time to time.
MM	Legal services	Modjadji Raphesu Attorneys	Own funds	2017/10/01	Three Year Contract	The Service Provider was appointed to liquidate the Phadima Group Holding Company which was unable to pay a debt owed to the Municipality. The liquidation case is underway in the High Court.	None	2	3	3	3	The Service Provider is discharging the services as instructed by the Municipality.	The contract is for a period of 36 Months with no fixed amount as attorneys are paid as they do their work from time to time.

Table	165: Evaluat	ion of Service	ce Provide	r Performa	nce for 202	0/21							
Dept	Project name	Name of Service provider	Source of funding	Start date	End date	Physical Progress to date - (Narrative required)	Challenges and interventions	(Scale	essment provi 1-5) 1 3 -Avera 5 - Exc	der - Poor ge 4 -	2 -	Assessment comments (reason for assessment score provided)	R-value of contract (total period) / or Exp YTD
MM	Legal services	Talane & Associates	Own funds	2017/10/01	Three Year Contract	The Service Provider was appointed to defend the cases of Bravospan, Phinnet Communications, Letaba Pakkers, Malunga Tax Consultants and the Disciplinary Hearing of an employee.	None	4	4	4	4	The Service Provider is doing exceptionally well and have 100% record of all the disputes referred to them.	36 Months
MM	Legal services	Mateme Inc. Attorneys	Own funds	2017/10/01	Three Year Contract	The Service Provider was appointed to defend the case of Siphiwe Engineering and to do the Transfers of Properties for the Municipality and to chair a Disciplinary Hearing	None	4	4	4	4	The Service Provider is doing exceptionally well and have 100% record of all the disputes referred to them.	The contract is for a period of 36 Months with no fixed amount as attorneys are paid as they do their work from time to time.
MM	Legal services	Machaba Inc Attorney	Own funds	2017/10/01	Three Year Contract	The Service Provider was appointed to defend the Municipality in the case of Greater Tzaneen Municipality and its Managers, and to do the Transfers of Properties, to be the Prosecutor in Disciplinary Hearings.	None	4	4	4	4	The Service Provider is doing exceptionally well and have 100% record of all the disputes referred to them.	The contract is for a period of 36 Months with no fixed amount as attorneys are paid as they do their work from time to time.

228

Dept	Project name	Name of Service provider	Source of funding	Start date	End date	Physical Progress to date - (Narrative required)	Challenges and interventions		essment provi 1-5) 1 3 -Avera 5 - Exc	der - Poor ige 4 -	2 -	Assessment comments (reason for assessment score provided)	R-value of contract (total period) / or Exp YTD
MM	Legal services	Ntuli Attorneys	Own funds	2017/10/01	Three Year Contract	The Service Provider was appointed to defend the case of Mapheto Business Enterprise and to Chair Disciplinary Hearings.	None	5	5	5	5	The Service Provider has done 100% excellently well and the cases were completed successfully with ease in record time.	The contract is for a period of 36 Months with no fixed amount as attorneys are paid as they do their work from time to time.
ММ	Legal services	Adv Mohlamonya ne	Own funds	2017/10/01	Three Year Contract	The Service Provider is an Advocate assisting MC Rathelele Attorneys. He assisted in defending the case of PK Financials Services.	None	5	5	5	5	The Service Provider did exceptionally very well by completing the case in record time.	The contract is for a period of 36 Months with no fixed amount as attorneys are paid as they do their work from time to time.
MM	Legal services	Musa Baloyi Attorney	Own funds	Once Off	Once Off	The Service Provider was used as a correspondent attorney by our Panel Member M Ramothwala Attorneys in the case of Mapheto Enterprise which was removed from both attorneys due to extremely poor performance.	The Service Providers were extremely poor in discharging their services.	1	1	1	1	The Service Provider performed poorly and unethically to extend that the Municipality was forced by the poor performance and the unethical behaviour to withdraw all the cases from the Service Providers.	The attorney is not a member of Panel of Attorneys of the Municipality but was paid as a corresponded instructed by our Panel Member: Ramothwala M Attorneys to do work for the Municipality as it is allowed by Court Rules.

Dept	Project name	Name of Service	Source	Start date	End date	Physical Progress to date - (Narrative required)	Challenges and interventions	Ass	sessment provi		ce	Assessment comments	R-value of contract (total
		provider	funding						1-5) 1 3 -Avera 5 - Exc	ige 4-	2 - Good	(reason for assessment score provided)	period) / or Exp YTD
CFO	General Valuation Roll and maintenance	Uniqueco	Own funds	01-Jul-17	30-Jun-21	General valuation roll was submitted on time. Received supplementary and maintain valuation roll	None	5	5	4	4	Council can continue with service provider	7m
CFO	Meterreading service	Electro cuts		Expired	30-Oct-18	Reading cycle end 20 October, new company then took services over, that why dates is overlapping	N/a	3	n/a	n/a	n/a	Contract period ended	
CFO	Disconnection and reconnection of services	Physon Business solutions	Own funds	Expired		Contract- Ended new SP commences November	illegal connections continuing with no actioning	2	n/a	n/a	n/a	Contract period ended	
CFO	Meterreading service	Baatshuma (Pty)lLtd	Own funds	01-Oct-18	30-Sep-21	Physical service delivery start 21 October 2018	IT systems integration only finalised in December '18. Estimated billing done for November and December 2018	n/a	3	3	4	Service provider respond to valuation requests timeously and effectively. Adhering to service level requirements.	7m
CFO	Debt collection	Monene Business solutions Zandile Management Trifecta	Own funds	Oct-15	31-Oct-18	Request extension on month to month awaiting appointment on new tender advertised.	None	4	4	3	3	Service providers manage a 26% average recovery rate for the period since appointed.	11.36% on recovery amount

Dept	Project name	Name of Service	Source of	Start date	End date	Physical Progress to date - (Narrative required)	Challenges and interventions	Ass	essment provi		ce	Assessment comments	R-value of contract (total
		provider	funding						1-5) 1 3 -Avera 5 - Exc	ige 4-	2 - Good	(reason for assessment score provided)	period) / or Exp YTD
CFO	Electrical Pre- paid system	Contour (Pty)Ltd	Own funds		No termination date	Managing prepaid through closed vending system, compatible with current electrical infrastructure	Sec 32 appointment to be finalised and SLA signed	5	5	5	5	Service provider does comply with service standards.	5% Commission fee.
CFO	Printing of account statements	Focus Forms	Own funds		No termination date	Monthly printing of account statements for distribution.	Advert for tender postponed due to new financial system Sebata that might have built-in capacity to do printing inhouse or challenges unknown at this stage.	5	5	5	5	Service provider does comply with service standards.	Depending on number of acc's billed per month- operational expenditure under postage vote
CFO	Consultants for Assets	ARMS	Own funding	Apr-16	Nov-19	2017/18 Audit was finalised and is clean on Assets	Some of Electrical Infrastructure which were installed without proper locations were submitted to the Assets Division	5	5	5	5	Verification of Assets and preparation of AFS are in good progress.	R 7,199,291
CFO	VAT	PK Consulting	own funding	2018/03/16	19-Feb-18	VAT 201 returns for January and February 2019 were submitted on time and the return for March will be submitted in April 2019	skills transfer not yet implemented	5	4	4	4	VAT 201 for March to May 2019 were submitted on time, however mistakes were picked up on submissions, which are being addressed.	Rates
CFO	Insurance Broker	Kunene Magopo	Own funds	01-Oct-18	01-Sep-21	In contact through e-mail and visits	A challenge to get a monthly claims report	3	2	2	2	It is still a challenge to obtain a correct monthly report, the turnaround time on authorisation is really poor and the correspondences	R1 942 469

Table	165: Evaluat	tion of Servi	ce Provide	r Performa	nce for 202	20/21							
Dept	Project name	Name of Service	Source of	Start date	End date	Physical Progress to date - (Narrative required)	Challenges and interventions	Ass	sessment provi		ce	Assessment comments	R-value of contract (total
		provider	funding						1-5) 1 3 -Avera 5 - Exc	ige 4-	2 - Good	(reason for assessment score provided)	period) / or Exp YTD
												on outstanding claims and the outstanding documents.	
CFO	MSCOA	SEBATA	Own funds	06/2017	06/2020	EMS monthly reporting is being done to National and Provincial treasury ,progress delayed on training of user modules for SCM and system review of user interphase	Delayed implementation of Mscoa because of system readiness of Sebata	3	3	3	3	Project implementation plan was reviewed and updated with services provider to have a go live 1 July 2019. Challenges on Revenue modules and Internet connectivity.	Costs covered only on monthly licensing for EMS usage only
CORP	Microsoft Products	Microsoft Corporation	Own funds	2017/11/28	2020/10/28	Usage of Microsoft products ongoing.	None.	5	5	5	5	Exceptional performance	\$ 92 642 Dollars Annually
CORP	Mimecast : Unified Email Management System	Mimecast	Own funds	2018/06/30	31/05/2021	Mimecast protects the Municipal systems by blocking malwares, ransomware and other related security vulnerabilities and attacks launched through email.	None.	5	5	5	5	Exceptional Performance.	R 23 115 PM
CORP	Managed Printing Services	Phinnet Communicati ons/ Nashua Limpopo	Own funds	01-Aug-18	31-Jul-21	Managed printing services ongoing without challenges.	None.	4	4	4	3	Good. The service provider delays in terms of attending to logged calls, since the Municipality does not have onsite technician for the printers.	R 278 307 PM

Dept	Project	Name of	Source	Start	End date	Physical Progress to	Challenges and	Δοσ	sessment	of servi	CE	Assessment	R-value of
Бері	name	Service	of	date	Liid date	date - (Narrative required)	interventions	7.50	provi			comments	contract (total
		provider	funding					(Scale Fair	3 -Avera 5 - Exc	ige 4-	2 - Good	(reason for assessment score provided)	period) / or Exp YTD
CORP	Paperless Council	Telkom	Own funds			Some areas that did not have coverage are now able to receive 3G or 4G.		3	3	3	3	Fair. Poor of Communication from the Service Provider to the Municipality and Poor network coverage within the Tzaneen Area	R 46 865
CORP	Disaster Recovery Plan	Afrocentric IP	Own funds	1/01/2019	31/12/2019	A new SLA was signed for maintenance and support of the DR equipment.	None.	4	4	5	5	Exceptional Performance	R15 828.00
CORP	Unified Communicatio n System	Least Cost (Callsave)	Own funds	01-May-17	30-Apr-20	The telephone system is operating fairly well in all municipal offices except for those that have connectivity problems as a result of damages caused by power outages and storms.	None.	4	4	4	3	Good	R115 000
CORP	Internet Services	Vodacom	Own funds	30-May-18	30-Apr-18	Internet services are running fairly well.	None.	4	4	5	3	Good there is room for improvement	R9 580
CORP	Leasing of Servers and storage equipment.		GTM	1/01/2019	31/12/2022	Servers and storage devices installed, configurations on going.	None	n/a	n/a	4	4	Good.	R 1 246 884.37 total for the duration of the contract
CORP	Leasing of ICT LAN Equipment	CHM Vuwani Computer Solutions	GTM	1/01/2019	31/12/2022	Firewalls and Switches delivered, configurations and testing on going.	None.	n/a	n/a	4	3	Good. Web and application filtering not yet implemented.	R 2 503 799.73 total for the duration of the contract.
CORP	Website Services	SITA	Own funds	01-Jul-18	30-Jun-21	Website maintenance services and support are ongoing.	None.	4	4	4	4	Good. SLA meetings are held quarterly.	R5 553

Table	165: Evaluat	ion of Service	ce Provide	r Performa	nce for 202	20/21							
Dept	Project name	Name of Service provider	Source of funding	Start date	End date	Physical Progress to date - (Narrative required)	Challenges and interventions		provi provi 1-5) 1 3 -Avera	der - Poor ige 4 -	2 -	Assessment comments (reason for assessment score provided)	R-value of contract (total period) / or Exp YTD
CORP	MFMA Training	Gumela Projects	Own Funding	01/04/2018	31/03/2019	On going	None	4	5 - Exc	n/a	4	The training facilitator was effective	R 1 900 575
CORP	Comptia Security and Security	Torque IT	Own Funds	26-Nov-18	30/11/2018	Completed	None	n/a	4	n/a	n/a	The training intervention was satisfactorily implemented	R15 870
CORP	Communicati on and Presentation Skills	Umsimbi Training	Own Funds	15-Nov-18	16-Nov-18	Completed	None	n/a	4	n/a	n/a	The training intervention was satisfactorily implemented	R22 315
CORP	Powerpoint and Presentation Training	CBM Training pty Ltd	own Funds	22-Oct-18	23-Oct-18	Completed	None	n/a	4	n/a	n/a	The training intervention was satisfactorily implemented	R4 503
CORP	Advanced Archives and Records Management	UNISA	Own Funds	01-Oct-18	05-Oct-18	Completed	None	n/a	4	n/a	n/a	The training intervention was satisfactorily implemented	R23 800
CORP	Certified chief information Security Officer Training	Torque IT	Own Funds	22-Aug-18	26-Aug-18	Completed	None	n/a	4	n/a	n/a	The training intervention was satisfactorily implemented	R40 135
CORP	ITIL Foundation Training	Torque IT	Own Funds	05-Nov-18	07-Nov-18	Completed	None	n/a	4	n/a	n/a	The training intervention was satisfactorily implemented	R 8 165.00
CORP	Electronic Records Management System (Collaborator)	Business Engineering	GTM	01-Jul-17	30-Jun-20	Support Services are provided as per the SLA.	None	5	5	n/a	5	The report is submitted each month by the Service Provider on the support service	R34 300 pm

Dept	Project name	Name of Service provider	Source of funding	Start date	End date	Physical Progress to date - (Narrative required)	Challenges and interventions	(Scale	prov e 1-5) 1 3 -Avera 5 - Exc	ider - Poor age 4 -	2 -	Assessment comments (reason for assessment score provided)	R-value of contract (total period) / or Exp YTD
												provided in line with the SLA, as way of monitoring performance.	
CORP	Training Supply Chain Management	Nyankwavi Investment	Own Funding	24/07/2018	25/07/2018	Completed	None	4	4	4	4	The training intervention was satisfactorily implemented	R 197 156
CORP	Protocol and Etiquette Training	DTM Consulting cc	GTM	23-24 May 2019	27-28 May 2019	completed	None	n/a	n/a	n/a	4	Professional Facilitator. The company delivers on their mandate. Their programmes aligned to Unit Standards.	R436 425
CSD	Turnkey Red- light and speed law enforcement	Mavambo Intelligent Transport Solution	GTM	01/12/2017	31/12/2020	Daily Capturing and filling of fines. Receiving payments & notifying offenders	Not all offenders pay their fines	4	4	4	4	They are doing a great job	Determined by number of tickets proceed and or paid
CSD	Treatment & Disposal Management	Theuwedi Trading Enterprise	GTM	1/12/2017	30/11/2020	Sustainable Disposal Management service are provided @ Tzaneen Landfill- site.	Constant supervision are conducted by the Regional Waste Management Officer ensuring sustainable "compliance" with norms; standards & specifications. Penalties apply in areas of under performance.	4	4	4	4	The Tender-SLA include as part of the technical specifications a "Performance-checklist" with ratings which vary as follows viz:-	R 20 236 610.52

Dept	Project name	Name of Service	Source	Start date	End date	Physical Progress to date - (Narrative required)	Challenges and interventions	As	sessmen prov		ice	Assessment comments	R-value of contract (total
		provider	funding						e 1-5) 1 3 -Aver 5 - Exc	age 4-	2 - Good	(reason for assessment score provided)	period) / or <u>Exp</u> <u>YTD</u>
												as such to substantiate the amount of penalties	
CSD	Litterpicking Region-North	Theuwedi Trading Enterprise	GTM	1/10/2018	30/092021	Sustainable Litterpicking services are provided within the Northern Services-area in Tzaneen-suburb & Main Roads.	Constant supervision are conducted by the Regional Waste Management Officer ensuring sustainable "compliance" with norms; standards & specifications. Penalties apply in areas of under performance.	n/a	4	4	4	■ The Tender-SLA include as part of the technical specifications a "Performance-checklist" with ratings which vary as follows viz: ■ 1=Poor ■ 2=Fair ■ 3=Average ■ 4=Good ■ 5=Excellent ■ Checklist is being done on a monthly basis & submitted with payment advice as such to substantiate the amount of penalties	R 21 613 616.00
CSD	Litterpicking Region-North	Molebogeng Trading Enterprise C.C.	GTM	1/07/2015	30/09/2018 (New MSP on site on 01 Oct.`18)	Sustainable Litterpicking services are provided within the Northern Services-area in Tzaneen-suburb & Main Roads.	●Constant supervision are conducted by the operational Regional Waste Management Officer ensuring sustainable "compliance" with norms; standards & specifications. Penalties apply in areas of under performance.	4	n/a	n/a	n/a	n/a	R 21 403 417.32

Table	165: Evaluat	tion of Servi	ce Provide	r Performa	nce for 202	20/21							
Dept	Project name	Name of Service	Source of	Start date	End date	Physical Progress to date - (<i>Narrative required</i>)	Challenges and interventions	As	sessmen prov		ice	Assessment comments	R-value of contract (total
		provider	funding					(Scale Fair	e 1-5) 1 3 -Aver 5 - Exc	age 4-		(reason for assessment score provided)	period) / or Exp YTD
CSD	Litterpicking Region- South	Theuwedi Trading Enterprise	GTM	1/01/2019	31/12/2021	Sustainable Litterpicking services are provided within the Southern Services-area in Nkowankowa-suburb.	◆Constant supervision are conducted by the Regional Waste Management Officer ensuring sustainable "compliance" with norms; standards & specifications. Penalties apply in areas of under performance.	n/a	n/a	4	4	●The Tender-SLA include as part of the technical specifications a "Performance-checklist" with ratings which vary as follows viz:- ▶ 1=Poor ▶ 2=Fair ▶ 3=Average ▶ 4=Good ▶ 5=Excellent ● Checklist is being done on a monthly basis & submitted with payment advice as such to substantiate the amount of penalties	R 15 024 704.00
CSD	Litterpicking Region-South	Selema Planthire Construction C.C.	GTM	1/07/2015	31/07/2018 (BAC extended Jan.`19)	Sustainable Litterpicking services are provided within the Southern Services-area in Nkowankowa-suburb.	Constant supervision are conducted by the operational Regional Waste Management Officer ensuring sustainable "compliance" with norms; standards & specifications. Penalties apply in areas of under performance.	4	4	n/a	n/a	n/a	R 9 876 527.28

Table	165: Evaluat	ion of Service	ce Provide	r Performa	nce for 202	20/21							
Dept	Project name	Name of Service provider	Source of funding	Start date	End date	Physical Progress to date - (Narrative required)	Challenges and interventions	(Scale	sessment provi e 1-5) 1 3 -Avera 5 - Exc	ider - Poor age 4 -	2 -	Assessment comments (reason for assessment score provided)	R-value of contract (total period) / or Exp YTD
CSD	Collection & Transportation Lenyenye	Molebogen g Trading Enterprise	GTM	1/01/2019	31/12/2021	Sustainable waste removal- services are provided within the Southern Services-area in Lenyenye-suburb.	Constant supervision are conducted by the Regional Waste Management Officer ensuring sustainable "compliance" with norms; standards & specifications. Penalties apply in areas of under performance.	n/a	n/a	4	4	The Tender-SLA include as part of the technical specifications a "Performance-checklist" with ratings which vary as follows viz:	R 12 988 091.00
CSD	Collection & Transportation Lenyenye	Selema Planthire Construction C.C.	GTM	1/08/2015	31/07/2018 (BAC extended Jan.`19)	Sustainable waste removal- services are provided within the Southern Services-area in Lenyenye-suburb.	Constant supervision are conducted by the operational Regional Waste Management Officer ensuring sustainable "compliance" with norms; standards & specifications	4	4	n/a	n/a	n/a	R 13 824 380.16

Table	165: Evaluat	ion of Servi	ce Provide	r Performa	nce for 202	20/21							
Dept	Project name	Name of Service provider	Source of funding	Start date	End date	Physical Progress to date - (Narrative required)	Challenges and interventions	(Scale	sessmen prov e 1-5) 1 3 -Avera 5 - Exc	ider - Poor age 4 -	2 -	Assessment comments (reason for assessment score provided)	R-value of contract (total period) / or <u>Exp</u> <u>YTD</u>
CSD	Collection & Transportation Nkowankowa & Rural Bulkwaste	Molebogeng Trading Enterprise C.C.	GTM	01/03/2018	28/02/2021	Sustainable waste removal- services are provided within the Southern Services-area in Nkowankowa-suburb & Region-South (Rural)	Constant supervision are conducted by the Regional Waste Management Officer ensuring sustainable "compliance" with norms; standards & specifications. Penalties apply in areas of under performance.	4	4	4	4	•The Tender-SLA include as part of the technical specifications a "Performance-checklist" with ratings which vary as follows viz:- ▶ 1=Poor ▶ 2=Fair ▶ 3=Average ▶ 4=Good ▶ 5=Excellent • Checklist is being done on a monthly basis & submitted with payment advice as such to substantiate the amount of penalties	R 16 053 512.40
CSD	Physical security	George B Security (PTY) LTD	GTM	01/04/2018	31/06/2019	Provision of Physical Security to protect Municipal Assets and Employees	The contract is on a month to month basis pending finalisation of litigation.	4	5	5	n/a	Contract expired	1014300 pm
CSD	Physical security	Mapheto Business Services CC	GTM	01/06/2019	1930/06/21	Provision of Physical Security to protect Municipal Assets and Employees	the Contract was reinstated after GTM reached settlement with the Service Provider for a 24 month Contract	n/a	n/a	n/a	3	Theft of Assets at the Road & Strom Water wherein seven (7) Truck Batteries were on 25 June 2019 stolen, although recovered. Theft of Automated Motor Gate machine at	R1 158 050 pm

Table	165: Evaluat	ion of Servi	ce Provide	r Performa	nce for 202	20/21							
Dept	Project name	Name of Service	Source of	Start date	End date	Physical Progress to date - (Narrative required)	Challenges and interventions	Ass	sessment prov		ice	Assessment comments	R-value of contract (total
		provider	funding					(Scale Fair	1-5) 1 3 -Avera 5 - Exc	age 4-	2 - Good	(reason for assessment score provided)	period) / or Exp YTD
												Plumbing on 12 July 2019.	
CSD	Cash In Transit (CIT)	Fidelity Cash Solutions	GTM	01/03/2017	31/03/2020	Collect and Bank Municipal Cash	They collect as per SLA, unfortunately the Cash is not deposited daily at the bank and against the Municipal Policy.	5	5	4	3	Sometimes they do not collect citing vehicle challenges.	R665 750,88 Contract value for 36 Months.
CSD	Access Control	Pro Satellite Systems	GTM	01/07/2013	to date	Provision of Access Control using Morpho (Finger Prints) for Employees and Visitors (Cards) at Civic Centre and Tzaneen Municipal Stores.	There is no signed Repair and Maintenance Plan, we use Call Up which is sometimes very expensive.	5	5	5	3	System was locked due to licence expiry of Softcon which we have no authority. Could not register or deregister finger prints or Reset Systems which left them vulnerable.	Pay as and when services done
EED	Replace 2 x 20 MVA 66/11 kV at Tzaneen main sub	Chule Projects	LOAN	01/07/2018	30/06/2019	Designs completed and supported by GTM. Material ordered. Awaiting delivery of material to replace transformers	Delays with Approval of DBSA loan. Project implemented in phases	4	4	4	4	Performance was good. Project is a multi-year project	R 3 494 865
EED	Replace 2 x 20 MVA 66/11 kV at Tzaneen main sub	Rems Electrical	LOAN	01/07/2018	30/06/2019	Designs completed and supported by GTM. Material ordered. Awaiting delivery of material to replace transformers	Delays with Approval of DBSA loan. Project implemented in phases	n/a	n/a	4	4	Performance was good. Project is a multi-year project	R3 055 135

GTM | GLOSSARY

Dept	Project name	Name of Service	Source	Start date	End date	Physical Progress to date - (Narrative required)	Challenges and interventions	Ass	sessment provi		се	Assessment comments	R-value of contract (total
	namo	provider	funding	duito		(<u>rvandaro roganos)</u>	mico vontiono		3 -Avera 5 - Exc	- Poor ige 4 -		(reason for assessment score provided)	period) / or Exp YTD
EED	Design and Supervision for Replacing of old SS1 electrical substation circuit breakers with compact switchgear	Chule Projects	LOAN	01/07/2018	30/06/2019	Designs completed and supported by GTM. Material ordered. Awaiting delivery of material to replace C/B with compact switchgear	Delays with Approval of DBSA loan	4	4	4	4	Performance was good. Project was completed successfully and in time	R 1 211 519
EED	Replacing of old SS1 electrical substation circuit breakers with compact switchgear	Rivisi Electrical	LOAN	01/07/2018	30/06/2019	Designs completed and supported by GTM. Material ordered. Awaiting delivery of material to replace C/B with switchgear	Delays with Approval of DBSA loan	n/a	n/a		4	Performance good. Project was completed successfully and in time	R8 695 652
EED	Design and supervision for Upgrading of Waterbok 33/11 Substation	Chule Projects	LOAN	01/07/2018	30/06/2019	Designs completed and supported by GTM. Material ordered. Awaiting delivery of material to upgrade the substation	Delays with Approval of DBSA loan	4	4	n/a	3	Performance satisfactory. Project delays	R 224 973
EED	Upgrading of Waterbok 33/11 Substation	Khakhi Electrical	LOAN	01/07/2018	30/06/2019	Designs completed and supported by GTM. Material ordered. Awaiting delivery of material to upgrade the substation	Delays with Approval of DBSA loan	n/a	n/a	n/a	2	Performance not satisfactory. Project delays and poor executed	R 1739130
EED	Design and supervision for Upgrading of Blacknoll 33/11	Chule Projects	LOAN	01/07/2018	30/06/2019	Designs completed and supported by GTM. Material ordered. Awaiting delivery of material to upgrade the substation	Delays with Approval of DBSA loan	4	4	n/a	3	Performance satisfactory. Project delays	R 224 973

Dept	Project name	Name of Service	Source	Start date	End date	Physical Progress to date - (Narrative required)	Challenges and interventions	Ass	sessment provi		ce	Assessment comments	R-value of contract (total
		provider	funding						1-5) 1 3 -Avera 5 - Exc	age 4-	2 - Good	(reason for assessment score provided)	period) / or Exp YTD
EED	Upgrading of Blacknoll 33/11	Khakhi Electrical	LOAN	01/07/2018	30/06/2019	Designs completed and supported by GTM. Material ordered. Awaiting delivery of material to upgrade the substation	Delays with Approval of DBSA loan	n/a	n/a	n/a	2	Performance not satisfactory. Project delays and poor executed	R1 739 130
EED	Design and Supervision for Replacing of 11kv cables	Chule Projects	LOAN	N/A	N/A	Designs completed and supported by GTM. Awaiting appointment of contractor	Delays with Approval of DBSA loan	4	4	n/a	3	Performance satisfactory. Bill of quantity not correct	R 156 522
EED	Substation Tripping Batteries (Item B53 6/14)	Chule Projects	LOAN	N/A	N/A	Designs completed and supported by GTM. Awaiting appointment of contractor	Delays with Approval of DBSA loan	4	4	n/a	4	Performance good	R 52 174
EED	Design and Supervision of New entrance streetlights at R36	Calibre Consulting Engineers	LOAN	N/A	N/A	Designs completed and approved by GTM. Material ordered. Awaiting delivery to commence with construction	Delays with Approval of DBSA loan	4	4	4	3	Performance satisfactory. Specification not correct	R 126 709
EED	New entrance streetlights at R36	Madz Electrical	LOAN	N/A	N/A	Designs completed and approved by GTM. Material ordered. Awaiting delivery to commence with Installation of streetlights	Delays with Approval of DBSA loan	n/a	n/a	4	3	Performance satisfactory. Project delayed	R956 522
EED	Design and Supervision of Area lighting at Tarentaalrand Crossing	Calibre Consulting Engineers	LOAN	N/A	N/A	Installation of highmast in progress	Delays with Approval of DBSA loan	5	5	5	5	Performance was excellent	R 39 130

Dept	Project name	Name of Service	Source of	Start date	End date	Physical Progress to date - (Narrative required)	Challenges and interventions	Ass	sessment provi		ce	Assessment comments	R-value of contract (total
		provider	funding						1-5) 1 - 3 -Avera 5 - Exc	ige 4-	2 - Good	(reason for assessment score provided)	period) / or Exp YTD
EED	Area lighting at Tarentaalrand Crossing	Madz Electrical	LOAN	N/A	N/A	Installation of highmast in progress	Delays with Approval of DBSA loan	n/a	n/a	5	5	Performance excellent	R 347 826
EED	Design and Supervision for Rebuilding of lines – Letsitele Valley substation – Bosbou and all T offs	Calibre Consulting Engineers	LOAN	N/A	N/A	Designs completed and supported by GTM. Material ordered. Awaiting for delivery of material to commence with Rebuilding of line	Delays with Approval of DBSA loan	5	5	4	4	Performance was good. Project was managed correctly	R 70 773
EED	Rebuilding of lines – Letsitele Valley substation – Bosbou and all T offs	Madz Electrical	LOAN	N/A	N/A	Designs completed and supported by GTM. Material ordered. Awaiting for delivery of material to commence with Rebuilding of line	Delays with Approval of DBSA loan	n/a	n/a	4	5	Performance was excellent. Completed on time	R 434 783
EED	Design and Supervision for Rebuilding of Valencia 11kv lines	Calibre Consulting Engineers	LOAN	N/A	N/A	Rebuilding of line in progress	Delays with Approval of DBSA loan	5	5	5	4	Performance was good. Project was managed correctly	R 141 545
EED	Rebuilding of Valencia 11kv lines	Manco Business Enterprise.	LOAN	N/A	N/A	Rebuilding of line in progress	Delays with Approval of DBSA loan	n/a	n/a	5	3	Performance satisfactory. No adherence to specifications	R 869 565
EED	Design and Supervision for Rebuilding of Lushof South 11kv lines	Calibre Consulting Engineers	LOAN	N/A	N/A	Designs completed and supported by GTM. Material ordered. Awaiting for delivery of material to commence with Rebuilding of line	Delays with Approval of DBSA loan	5	5	4	3	Performance satisfactory. No sufficient supervision of project	R 61 542

Dept	Project name	Name of Service	Source of	Start date	End date	Physical Progress to date - (Narrative required)	Challenges and interventions	As	sessmen prov		ice	Assessment comments	R-value of contract (total
		provider	funding					(Scal	e 1-5) 1 3 -Avera 5 - Exc	age 4-	2 - Good	(reason for assessment score provided)	period) / or Exp YTD
EED	Rebuilding of Lushof South 11kv lines	Maduruduru Trading & Projects	LOAN	N/A	N/A	Designs completed and supported by GTM. Material ordered. Awaiting for delivery of material to commence with Rebuilding of line	Delays with Approval of DBSA loan	4	4	4	3	Performance satisfactory. Poor management of outages	R 434 783
EED	Design and Supervision for Rebuilding of Rooikoppies 11kv lines	Calibre Consulting Engineers	LOAN	N/A	N/A	Designs completed and supported by GTM. Delayed ordering of material	Delays with Approval of DBSA loan	5	5	4	4	Performance was good. Project was managed correctly	R 141 545
EED	Rebuilding of Rooikoppies 11kv lines	Xiverengi Electrical	LOAN	N/A	N/A	Designs completed and supported by GTM. Delayed ordering of material	Delays with Approval of DBSA loan	3	3	3	3	Performance satisfactory. Project execution was started late	R 869 565
EED	Design and Supervision for Rebuilding of Mabiet 11kv lines	Calibre Consulting Engineers	LOAN	N/A	N/A	Designs completed and supported by GTM. Material ordered. Awaiting for delivery of material to commence with Rebuilding of line	Delays with Approval of DBSA loan	5	5	4	3	Performance satisfactory. No sufficient supervision of project	R 118 577
EED	Rebuilding of Mabiet 11kv lines	Phomelelo Industrial Power Supply	LOAN	N/A	N/A	Designs completed and supported by GTM. Material ordered. Awaiting for delivery of material to commence with Rebuilding of line	Delays with Approval of DBSA loan	3	3	4	3	Performance satisfactory. Project execution was started late	R 869 565
EED	Design and Supervision for Rebuilding of Haenertsburg 11kv lines	Calibre Consulting Engineers	LOAN	N/A	N/A	Designs completed and supported by GTM. Material ordered. Awaiting for delivery of material to commence with Rebuilding of line	Delays with Approval of DBSA loan	5	5	4	4	Performance was good. Sufficient supervision	R 141 565
EED	Rebuilding of Haenertsburg 11kv lines	Rishile Electrical	LOAN	N/A	N/A	Designs completed and supported by GTM. Material ordered. Awaiting for delivery	Delays with Approval of DBSA loan	4	4	4	4	Performance was good. Completed on time	R 869 565

Dept	Project name	Name of Service	Source of	Start date	End date	Physical Progress to date - (Narrative required)	Challenges and interventions	Ass	sessment provi		ice	Assessment comments	R-value of contract (total
		provider	funding					(Scale Fair	1-5) 1 3 -Avera 5 - Exc	age 4-	2 - Good	(reason for assessment score provided)	period) / or <u>Exp</u> <u>YTD</u>
						of material to commence with Rebuilding of line							
EED	Design and Supervision for Rebuilding of Campsies Glen 11kv lines	Calibre Consulting Engineers	LOAN	N/A	N/A	Designs completed and supported by GTM. Material ordered. Awaiting for delivery of material to commence with Rebuilding of line	Delays with Approval of DBSA loan	5	5	4	4	Performance was good. Sufficient supervision	R 141 545
EED	Rebuilding of Campsies Glen 11kv lines	Kingki Electrical	LOAN	N/A	N/A	Designs completed and supported by GTM. Material ordered. Awaiting for delivery of material to commence with Rebuilding of line	Delays with Approval of DBSA loan	4	4	4	4	Performance good. Completed on time	R 869 565
EED	Design and Supervision for Rebuilding of Politsi Valley 11kv lines	Calibre Consulting Engineers	LOAN	N/A	N/A	Designs completed and supported by GTM. Material ordered. Awaiting for delivery of material to commence with Rebuilding of line	Delays with Approval of DBSA loan	5	5	4	4	Performance was good	R 141 545
EED	Rebuilding of Politsi Valley 11kv lines	Moagi Electrical	LOAN	N/A	N/A	Designs completed and supported by GTM. Material ordered. Awaiting for delivery of material to commence with Rebuilding of line	Delays with Approval of DBSA loan	n/a	n/a	4	3	Performance satisfactory. Project delays	R 869 565
EED	Design and Supervision for Rebuilding of CP Minaar 11kv line	Calibre Consulting Engineers	LOAN	N/A	N/A	Designs completed and supported by GTM. Material ordered. Awaiting for delivery of material to commence with Rebuilding of line	Delays with Approval of DBSA loan	5	5	4	4	Performance was good	R 47 182
EED	Rebuilding of CP Minaar 11kv lines	Moagi Electrical	LOAN	N/A	N/A	Designs completed and supported by GTM. Material ordered. Awaiting for delivery of material to commence with Rebuilding of line	Delays with Approval of DBSA loan	n/a	n/a	4	3	Performance satisfactory. Not adhering to specifications	R 347 826

Dept	Project name	Name of Service	Source of	Start date	End date	Physical Progress to date - (Narrative required)	Challenges and interventions	As	sessment provi		ce	Assessment comments	R-value of contract (total
		provider	funding					(Scale Fair	e 1-5) 1 3 -Avera 5 - Exc	nge 4-	2 - Good	(reason for assessment score provided)	period) / or <u>Exp</u> <u>YTD</u>
EED	Design and Supervision for Rebuilding of Mieliekloof / Deerpark 11kv lines	Calibre Consulting Engineers	LOAN	N/A	N/A	Designs completed and supported by GTM. Material ordered. Awaiting for delivery of material to commence with Rebuilding of line	Delays with Approval of DBSA loan	5	5	4	3	Performance satisfactory. Poor level of supervision	R 70 773
EED	Rebuilding of Mieliekloof / Deerpark 11kv lines	Phomelelo Industrial Power Supply	LOAN	N/A	N/A	Designs completed and supported by GTM. Material ordered. Awaiting for delivery of material to commence with Rebuilding of line	Delays with Approval of DBSA loan	3	3	3	3	Performance satisfactory. Project execution started late	R 434 783
EED	Design and Supervision of Houtbosdorp 11kv new ring	Calibre Consulting Engineers	LOAN	N/A	N/A	Designs completed and supported by GTM. Material ordered. Awaiting for delivery of material to commence with building of new 11kv ring.	Delays with Approval of DBSA loan	5	5	4	4	Performance was good	R 195 652
EED	Houtbosdorp 11kv new ring	Tshabalala Munti Purpose Workshop	LOAN	N/A	N/A	Designs completed and supported by GTM. Material ordered. Awaiting for delivery of material to commence with building of new 11kv ring.	Delays with Approval of DBSA loan	n/a	n/a	4	3	Performance satisfactory. Delays in completing project and management of outages	R 1 304 348
EED	Rebuilding of Letaba Feeder 33KV line	No appointment	LOAN	N/A	N/A	Project not started as the approval of the loan was delayed	Delays with Approval of DBSA loan	n/a	n/a	n/a	n/a	n/a	R 750 000
EED	Design and Supervision for Substation Fencing	Chule Projects	LOAN	N/A	N/A	Project not started as the approval of the loan was delayed	Delays with Approval of DBSA loan	5	5	n/a	5	Performance was excellent	R 130 435
EED	Substation Fencing	Rems Electrical	LOAN	N/A	N/A	Project not started as the approval of the loan was delayed	Delays with Approval of DBSA loan	n/a	n/a	n/a	5	Performance was excellent	R 869 565

Table	165: Evaluat	ion of Servi	ce Provide	r Performa	nce for 202	20/21							
Dept	Project name	Name of Service provider	Source of funding	Start date	End date	Physical Progress to date - (Narrative required)	Challenges and interventions		sessment provi	ider	ce 2 -	Assessment comments (reason for	R-value of contract (total period) / or Exp
									3 -Avera 5 - Exc	nge 4-		assessment score provided)	<u>YTD</u>
EED	Replace 11 kV and 33 kV Auto reclosers per annum (Item B53 6/14)	Rivisi Electrical	LOAN	N/A	N/A	Installation of autoreclosers in progress	Delays with Approval of DBSA loan	n/a	n/a	4	3	Performance satisfactory. Delays in completing project on time	R 497 260
EED	Design and Supervision for Refurbishment of the Ebenezer 33kV Feeder-	Calibre Consulting Engineers	LOAN	N/A	N/A	Designs completed and supported by GTM. Material ordered. Awaiting for delivery of material to commence with rebuilding of line.	Delays with Approval of DBSA loan	5	5	4	4	Performance was good	R 130 435
EED	Refurbishment of the Ebenezer 33kV Feeder	Rivisi Electrical	LOAN	N/A	N/A	Designs completed and supported by GTM. Material ordered. Awaiting for delivery of material to commence with rebuilding of line.	Delays with Approval of DBSA loan	4	4	4	4	Performance was good. Completed on time	R 869 565
EED	Design and Supervision for Replacement of Minisubs	Chule Projects	LOAN	N/A	N/A	Project not started as the approval of the loan was delayed	Delays with Approval of DBSA loan	5	5	4	n/a	n/a	R 500 000
EED	Replacement of Existing Air Conditioners	Jay Water Service	Own funds	2018/01/07	30/06/2019	Three Existing Air Conditioners were Replaced	None	4	n/a	n/a	4	Performance was good	R 150 000
EED	Replacement of Existing Air Conditioners	Mohasiphola Projects	Own funds	2018/01/07	30/06/2019	One Existing Air Conditioners were Replaced	None	4	n/a	n/a	4	Performance was good	R 150 000

Dept	Project name	Name of Service	Source of	Start date	End date	Physical Progress to date - (Narrative required)	Challenges and interventions	Ass	sessment provi		ce	Assessment comments	R-value of contract (total
		provider	funding					(Scale Fair	1-5) 1 3 -Avera 5 - Exc	ige 4-	2 - Good	(reason for assessment score provided)	period) / or <u>Exp</u> <u>YTD</u>
EED	Electrification of 95 units at Mariveni	Uranus Consulting Engineers	INEP	2018/01/07	30/06/2019	Project at Construction Phase (67%)	None	5	4	4	3	Performance satisfactory. Insufficient management of project	R 194 477
EED	Electrification of 95 units at Mariveni (Design and Supervision)	Madz Electrical	INEP	2018/01/07	30/06/2019	Project at Construction Phase (67%)	None	n/a	n/a	5	3	Performance satisfactory. Delays in the ordering of meters	R 1 296 512
EED	Electrification of 23 units at Zangoma	Uranus Consulting Engineers	INEP	2018/01/07	30/06/2019	Project at Construction Phase (67%)	None	5	5	4	3	Performance satisfactory. Insufficient management of project	R 47 084
EED	Electrification of 23 units at Zangoma(Design and Supervision)	Madz Electrical	INEP	2018/01/07	30/06/2019	Project at Construction Phase (67%)	None	n/a	n/a	5	3	Performance was good. Delays in completing project on time due to Eskom	R 313 892
EED	Electrification of 238 units at Mandlakazi(M arikana)- Design and Supervision	Uranus Consulting Engineers	INEP	2018/01/07	30/06/2019	Project at Construction Phase (30%)	Construction behind Schedule. Contractor to increase manpower	5	5	3	3	Performance satisfactory. Insufficient management of project	R 490 697
EED	Electrification of 238 units at Mandlakazi(M arikana)	Phomelelo Industrial Power Supply	INEP	2018/01/07	30/06/2019	Project at Construction Phase (30%)	Construction behind Schedule. Contractor to increase manpower	n/a	n/a	3	3	Performance satisfactory. Project not completed on time	R 3 271 310

Table	165: Evaluat	ion of Service	e Provide	r Performa	nce for 202	0/21							
Dept	Project name	Name of Service provider	Source of funding	Start date	End date	Physical Progress to date - (Narrative required)	Challenges and interventions		sessment provi	der		Assessment comments (reason for	R-value of contract (total period) / or Exp
		provider	runung					(Scale	e 1-5) 1 3 -Avera 5 - Exc	ige 4-	2 - Good	assessment score provided)	YTD
EED	Electrification of 85 units at Lenyenye	Calibre Consulting Engineers	INEP	2018/01/07	30/06/2019	Project moved to 2019/20 financial year	Delays with approval of designs due to the line to be upgraded before the village can be connected	4	4	n/a	4	Performance was good.	R 1 402 500
EED	Electrification of 250 units at Motseteng	Calibre Consulting Engineers	INEP	2018/01/07	30/06/2019	Project moved to 2019/20 financial year	Delays with approval of designs due to the line to be upgraded before the village can be connected	4	4	n/a	4	Performance was good	R 4 125 000
EED	Electrification of 90 units at Mbhekwana (Design and Supervision)	Uranus Consulting Engineers	INEP	2018/01/07	30/06/2019	Designs completed and supported by Eskom	Appointment of Contractor delayed by increased scope after designs	5	4	4	4	Performance was good	R185 625
EED	Electrification of 90 units at Mbhekwana	Tshabalala Munti Purpose Workshop	INEP	2018/01/07	30/06/2019	To be Appointed	Appointment of Contractor delayed by increased scope after designs	n/a	n/a	n/a	4	Performance was good. Project at execution phase	R 1 250 000
EED	Electrification of 24 units at Relela (Design and Supervision)	Uranus Consulting Engineers	INEP	2018/01/07	30/06/2019	Designs completed and supported by Eskom	Construction delayed by appointment of CLO and Local Labours	5	5	3	2	Performance not satisfactory. Poor level project management	R 49 482
EED	Electrification of 24 units at Relela	Phomelelo Industrial Power Supply	INEP	2018/01/07	30/06/2019	Designs completed and supported by Eskom	Construction delayed by appointment of CLO and Local Labours	n/a	n/a	3	2	Performance not satisfactory. Project execution started late	R 329 880

Dept	Project name	Name of Service	Source of	Start date	End date	Physical Progress to date - (Narrative required)	Challenges and interventions	Ass	sessment provi		се	Assessment comments	R-value of contract (total
		provider	funding					(Scale Fair	1-5) 1 - 3 -Avera 5 - Exc	ge 4-	2 - Good	(reason for assessment score provided)	period) / or <u>Exp</u> <u>YTD</u>
EED	Electrification of 32 Units at Setheeni	Uranus Consulting Engineers	INEP	2018/01/07	30/06/2019	Designs not approved by Eskom	Eskom recommended that project be implemented by Eskom as post connections	4	4	n/a	n/a	n/a	R 528
EED	Electrification of 100 units at Nabanea (Design and Supervision)	Calibre Consulting Engineers	INEP	2018/01/07	30/06/2019	Designs completed and supported by Eskom	Delay with approval of designs	4	4	4	4	Performance was good	R 206 250
EED	Electrification o 100 units at Nabane	To be appointed	INEP	2018/01/07	30/06/2019	Designs completed and supported by Eskom	Delay with approval of designs	n/a	n/a	n/a	5	Performance was excellent	R 1 375 000
EED	Electrification of 22 units at Marumofase	Calibre Consulting Engineers	INEP	2018/01/07	30/06/2019	Designs not approved by Eskom	Eskom recommended that project be implemented by Eskom as post connections	4	4	n/a	n/a	n/a	R 363 000
EED	Electrification of 29 units at New Phepene	Calibre Consulting Engineers	INEP	2018/01/07	30/06/2019	Project Moved to 2019/20 financial year	Delays with approval of designs due to the line to be upgraded before the village can be connected	4	4	n/a	4	Performance was good	R 478 500
EED	Electrification of 78 units at Madawa	Calibre Consulting Engineers	INEP	2018/01/07	30/06/2019	Busy with designs	Delays at Eskom with approval of designs due to feeder split project to be completed before the village can be connected	4	4	4	4	Performance was good	R1 287 000

Dept	Project name	Name of Service	Source of	Start date	End date	Physical Progress to date - (Narrative required)	Challenges and interventions	Ass	sessment provi		ce	Assessment comments	R-value of contract (total
		provider	funding					(Scale Fair	1-5) 1 3 -Avera 5 - Exc	ige 4-	2 - Good	(reason for assessment score provided)	period) / or Exp YTD
EED	Electrification of 16 units at Gabaza	Calibre Consulting Engineers	INEP	2018/01/07	30/06/2019	Busy with designs	Delays at Eskom with approval of designs due to feeder split project to be completed before the village can be connected	4	4	4	4	Performance was good	R 264 000
EED	Electrification of 88 units at Mackery(Design and Supervision)	Uranus Consulting Engineers	INEP	2018/01/07	30/06/2019	Project at Construction Phase (35%)	Construction behind Schedule. contractor to increase manpower	5	4	3	3	Performance satisfactory. Insufficient management of project	R 181 434
EED	Electrification of 88 units at Mackery	Phomelelo Industrial Power Supply	INEP	2018/01/07	30/06/2019	Project at Construction Phase (35%)	Construction behind Schedule. contractor to increase manpower	5	4	3	3	Performance satisfactory. Projects not completed on time.	R1 209 560
ESD	Supply and delivery of water treatment chemicals	Zamangwane	own funds	2016/03/01	2019/03/01	Supply and delivery of water treatment chemicals	none	5	n/a	5	5	Satisfied with the service rendered	R 297 374.63
ESD	Supply and delivery of water treatment chemicals	Zamandlabili	own funds	2016/03/01	2019/03/01	Supply and delivery of water treatment chemicals	none	5	n/a	5	5	Satisfied with the service rendered	R 13 282
ESD	Repair and maintenance of all equipment on all water pumps and pump stations	BMK Electronics	own funds	2017/09/17	2020/09/01	Repair and maintenance of pumps	none	2	2	5	5	Satisfied with the service rendered	R 80 863

Dept	Project name	Name of Service	Source of	Start date	End date	Physical Progress to date - (Narrative required)	Challenges and interventions	Ass	sessment provi		се	Assessment comments	R-value of contract (total
		provider	funding					(Scale Fair	1-5) 1 3 -Avera 5 - Exc	ge 4-	2 - Good	(reason for assessment score provided)	period) / or Exp YTD
ESD	Repair and maintenance of all equipment on all water pumps and pump stations	Wanga Power Projects	own funds	2017/09/17	2020/09/01	Repair and maintenance of pumps	none	n/a	n/a	5	5	Satisfied with the service rendered	R 308 886.67
ESD	Repair and maintenance of all equipment on all water pumps and pumpstations	MANCO Business Ent.	own funds	2017/10/17	2020/10/01	Repair and maintenance of pumps	None	4	4	5	5	Satisfied with the service rendered	R 46 986.70
ESD	Hiring of water tankers to deliver water in Greater Tzaneen Municipality Area	Mathothoka trading	own funds	2017/04/01	2020/04/01	Delivery of water through water tankers	none	5	5	5	5	Satisfied with the service rendered	R 331 038.36
ESD	Hiring of water tankers to deliver water in Greater Tzaneen Municipality Area	Bukuta Construction and plant hire	own funds	2017/04/01	2020/04/01	Delivery of water through water tankers	none	5	5	5	5	Satisfied with the service rendered	R 546 972.58
ESD	Hiring of water tankers to deliver water in Greater Tzaneen Municipality Area	Hulelasi construction and projects	own funds	2017/04/01	2020/04/01	Delivery of water through water tankers	none	5	5	5	5	Satisfied with the service rendered	R 436 371.10

Table	165: Evaluat	ion of Service	ce Provide	r Performa	nce for 202	0/21							
Dept	Project name	Name of Service	Source of	Start date	End date	Physical Progress to date - (Narrative required)	Challenges and interventions	Ass	sessment provi		ce	Assessment comments	R-value of contract (total
		provider	funding					(Scale Fair	5 - Excellent			(reason for assessment score provided)	period) / or <u>Exp</u> <u>YTD</u>
ESD	Hiring of water tankers to deliver water in Greater Tzaneen Municipality Area	Selby Construction	own funds	2017/04/01	2020/04/01	Delivery of water through water tankers	none	5	5	5	5	Satisfied with the service rendered	R 331 038.93
ESD	Machine and equipment hire in Greater Tzaneen Municipality	Bukuta Construction and plant hire	own funds	2017/04/01	2020/04/01	Provision of construction plant	none	5	5	5	5	Satisfied with the service rendered	R 908 992.52
ESD	Machine and equipment hire in Greater Tzaneen Municipality	Bukuta Construction and plant hire	own funds	2017/04/01	2020/04/01	Provision of construction plant	none	5	5	4	5	Satisfied with the service rendered	R 246 813.00
ESD	Refurbishment of Tzaneen Airfield runway	AES Consulting Engineers	GTM	08/2016	2018/09/28	Project completed	none	4	n/a	n/a	n/a	We are happy with the performance of the service provider	R 1 166 010
ESD	Maintenance of tarred roads	Moepeng Trading 40	own	05/2017	05/2020	Tarred roads patching	None	5	5	5	5	We are happy with the performance of the service provider	Orders issued as need arises
ESD	Maintenance of tarred roads	Makasana Construction	own	05/2017	05/2020	Tarred roads patching	None	5	5	5	5	We are happy with the performance of the service provider	Orders issued as need arises
ESD	Maintenance of tarred roads	Selby Construction	own	05/2017	05/2020	None	None	4	n/a	5	n/a	No order issued this quarter	Orders issued as need arises
ESD	Maintenance of tarred roads	Kamojoe Trading & Projects	own	05/2017	05/2020	None	None	n/a	n/a	n/a	n/a	No order issued this quarter	Orders issued as need arises

Dept	Project name	Name of Service	Source of	Start date	End date	Physical Progress to date - (Narrative required)	Challenges and interventions	Ass	sessment provi		ice	Assessment comments	R-value of contract (total
		provider	funding					(Scale Fair	2 1-5) 1 3 -Avera 5 - Exc	age 4-	2 - Good	(reason for assessment score provided)	period) / or Exp YTD
ESD	Machine hire	Selby Construction	Own	05/2017	05/2020	Grading of gravel roads, regravelling and TLB hire.	None	4	4	4	4	We are happy with the performance of the service provider	Orders issued as need arises
ESD	Machine hire	Kamojoe Trading & Projects	Own	05/2017	05/2020	Grading of gravel roads, regravelling and TLB hire.	None	4	4	4	4	We are happy with the performance of the service provider	Orders issued as need arises
ESD	Machine hire	Selema Planthire Construction C.C.	Own	05/2017	05/2020	Grading of gravel roads, regravelling and TLB hire.	None	4	4	4	4	We are happy with the performance of the service provider	Orders issued as need arises
ESD	Machine hire	Bukuta BK	Own	05/2017	05/2020	Grading of gravel roads, regravelling and TLB hire.	None	4	4	4	4	We are happy with the performance of the service provider	Orders issued as need arises
ESD	Maintenance of stormwater Drainage systems	Selby Construction	Own	05/2017	05/2020	Maintenance of stormwater Drainage systems	None	4	4	4	4	We are happy with the performance of the service provider	Orders issued as need arises
ESD	Maintenance of stormwater Drainage systems	Kamojoe Trading & Projects	Own	05/2017	05/2020	None	None	n/a	n/a	n/a	n/a	No order issued this quarter	Orders issued as need arises
ESD	Maintenance of stormwater Drainage systems	Rekhuditse	Own	05/2017	05/2020	None	None	n/a	n/a	n/a	n/a	No order issued this quarter	Orders issued as need arises
ESD	Upgrading of Road D1350: Moruji to Maswi/Kwesh okolowe from Gravel to Tar	Quality Plant Hire/ Expectra 388 JV	MIG	05/09/16	16/01/2019	The road is surfaced and open to chainage 12,05km. The Contractor has completed 97% of box culverts and 60% of drains.	None	5	5	4	4	Project is running behind schedule	R127 904 235

Dept	Project name	Name of Service	Source of	Start date	End date	Physical Progress to date - (Narrative required)	Challenges and interventions	Ass	sessment provi		ice	Assessment comments	R-value of contract (total
		provider	funding					(Scale Fair	1-5) 1 3 -Avera 5 - Exc	ige 4-	2 - Good	(reason for assessment score provided)	period) / or Exp YTD
ESD	Upgrading of Road D1350: Moruji to Maswi/Kwesh okolowe from Gravel to Tar	Makasela Consulting an Projects	MIG	05/09/16	16/01/2019	The road is surfaced and open to chainage 12,05km. The Contractor has completed 97% of box culverts and 60% of drains.	None	5	5	4	4	Project is running behind schedule	17% of the contract value
ESD	Upgrading of Lenyenye Taxi Rank	Makasela Consulting an Projects	MIG	11/09/17	Depending on the appointment of the contractor	Project on adjudication stage	None	5	5	5	5	The Project is on adjudication stage.	17% of the contract value
ESD	Upgrading of Mulati Access Road	Letsopa Project Managers and Consulting Engineers	MIG	11/09/17	31/01/2021	The Contractor has constructed the road bed till chainage 3.1km. The Contractor has set out and box cut to the road bed till chainange 5.8km and has commenced with the construction of the RAL intersection.	None	5	5	5	5	Project progress is on schedule	17% of the contract value
	Upgrading of Mulati Access Road	Tshiamiso Trading 235	MIG	31/01/2019	31/01/2021	The Contractor has constructed the road bed till chainage 3.1km. The Contractor has set out and box cut to the road bed till chainange 5.8km and has commenced with the construction of the RAL intersection.	None	n/a	n/a	5	5	Project progress is on schedule	R26 824 513

Dept	Project name	Name of Service	Source	Start date	End date	Physical Progress to date - (Narrative required)	Challenges and interventions	Ass	sessment prov		ce	Assessment comments	R-value of contract (total
		provider	funding					(Scale Fair	2 1-5) 1 3 -Avera 5 - Exc	age 4-	2 - Good	(reason for assessment score provided)	period) / or Exp YTD
ESD	Upgrading of Lenyenye to Khujwana Access Road	Ryntex Consulting Engineers	MIG	11/09/17	28/05/2020	The Contractor has cleared 86% of the road,66% of the roadbed, 59% of the lower selected and 11% of the Base.	None	5	5	5	5	Project progress is on schedule	17% of the contract value
ESD	Upgrading of Lenyenye to Khujwana Access Road	Selby Construction	MIG	2018/11/15	2020/09/15	The Contractor has cleared 86% of the road,66% of the roadbed, 59% of the lower selected and 11% of the Base.	None	n/a	5	5	5	Project progress is on schedule	R32 699 128
ESD	Upgrading of Mbambamenci si Access Road	Ryntex Consulting Engineers	MIG	11/09/17	Depending on the appointment of the contractor	The Contractor has Completed 100% of the base and 70% of the paving has been laid.	None	5	5	5	5	Project progress is on schedule	17% of the contract value
ESD	Upgrading of Mbambamenci si Access Road	Makasana Construction	MIG	2018/11/15	2019/09/15	The Contractor has Completed 100% of the base and 70% of the paving has been laid.	None	n/a	5	5	5	Project progress is on schedule	R7 242 419
ESD	Construction of Mawa Block 12 Low level bridge	AM Consulting Engineers	MIG	11/09/17	Depending on the appointment of the contractor	A Contractor has been appointed. We await submission of contractual requirements in preparation of the Site Handover.	None	5	5	5	5	Service provider is undertook work professionally	17% of the contract value
ESD	Construction of Mawa Block 12 Low level bridge	Matome wa Monareng	MIG	11/09/17	Depending on the appointment of the contractor	A Contractor has been appointed. We await submission of contractual requirements in preparation of the Site Handover.	None	n/a	n/a	n/a	n/a	A Contractor has been appointed. We await submission of contractual requirement in preparation of the Site Handover.	R 1 742 288.85

Dept	Project name	Name of Service	Source of	Start date	End date	Physical Progress to date - (Narrative required)	Challenges and interventions	Ass	sessment provi		ce	Assessment comments	R-value of contract (total
		provider	funding					(Scale Fair	1-5) 1 - 3 -Avera 5 - Exc	ige 4-	2 - Good	(reason for assessment score provided)	period) / or <u>Exp</u> <u>YTD</u>
ESD	Upgrading of Relela Access Road	Makasela Consulting an Projects	MIG	2018/09/07	Depending on the appointment of the contractor	A Contractor has been appointed. We await submission of contractual requirements in preparation of the Site Handover.	None	5	5	5	5	Service provider is undertook work professionally	17% of the contract value
ESD	Upgrading of Relela Access Road	Leb P Construction	MIG	2018/09/07	Depending on the appointment of the contractor	A Contractor has been appointed. We await submission of contractual requirements in preparation of the Site Handover.	None	n/a	n/a	n/a	n/a	A Contractor has been appointed. We await submission of contractual requirement in preparation of the Site Handover.	R 16 252 448.41
ESD	Mmatapa to Leseka Access Road	MGM- BLUHRAY ENGINEERS	MIG	2018/09/07	Depending on the appointment of the contractor	A Contractor has been appointed. We await submission of contractual requirements in preparation of the Site Handover.	None	5	5	5	5	Service provider is undertook work professionally	17% of the contract value
ESD	Mmatapa to Leseka Access Road	Zacks Business Enterprise	MIG	2018/09/07	Depending on the appointment of the contractor	A Contractor has been appointed. We await submission of contractual requirement in preparation of the Site Handover.	None	n/a	n/a	n/a	n/a	A Contractor has been appointed. We await submission of contractual requirements in preparation of the Site Handover.	R 35 572 166.85
ESD	Construction of Agatha Cemetery Low Level Bridge	Mosomo Consulting Engineers	OWN	27/02/2017	09/11/2018		None	5	5	n/a	n/a	Project has Reached Completion stage	17% of the contract value

Dept	Project name	Name of Service	Source of	Start date	End date	Physical Progress to date - (Narrative required)	Challenges and interventions	Ass	sessment provi		ice	Assessment comments	R-value of contract (total
		provider	funding	2		(Tanana Tanana Tanan		(Scale Fair	2 1-5) 1 3 -Avera 5 - Exc	- Poor age 4 -	2 - Good	(reason for assessment score provided)	period) / or Exp YTD
ESD	Construction of Agatha Cemetery Low Level Bridge	Moepeng Trading 40	OWN	27/02/2017	09/11/2018	Project has Reached Completion stage	None	5	5	n/a	n/a	Project has Reached Completion stage	R3 428 798
ESD	Nelson Ramodike High School Access Road	Conceptual Engineers	MIG	11/09/17	Depending on the appointment of the contractor	A Contractor has been appointed. We await submission of contractual requirement in preparation of the Site Handover.	None	5	5	5	5	Service provider is undertook work professionally	17% of the contract value
ESD	Nelson Ramodike High School Access Road	Selby Construction	MIG	11/09/17	Depending on the appointment of the contractor	A Contractor has been appointed. We await submission of contractual requirements in preparation of the Site Handover.	None	n/a	n/a	n/a	n/a	A Contractor has been appointed. We await submission of contractual requirements in preparation of the Site Handover.	R 34 148 923.05
ESD	Mopye High School Access Road	Mosomo Consulting Engineers	MIG	2019/03/19	2020/03/19	The Contractor has cleared 50% of the road and is busy with excavations.	None	5	5	5	5	Project progress is on schedule	17% of the contract value
ESD	Mopye High School Access Road	Eternity Star Investments	MIG	2019/03/19	2020/03/19	The Contractor has cleared 50% of the road and is busy with excavations.	None	n/a	n/a	5	5	Project progress is on schedule	R20 411 939
ESD	Upgrading of CODESA to Hani Street Paving	KMSD Engineering Consultants	MIG	22/01/2019	22/10/2019	The Contractor has constructed 100% of the Base and is preparing to lay the bricks.	None	5	5	5	5	Project progress is on schedule	17% of the contract value
ESD	Upgrading of CODESA to Hani Street Paving	Tshiamiso Trading 235	MIG	22/01/2019	22/10/2019	The Contractor has constructed 100% of the Base and is preparing to lay the bricks.	None	n/a	n/a	5	5	Project progress is on schedule	R9 217 611

Table	165: Evaluat	ion of Service	e Provide	r Performa	nce for 202	0/21							
Dept	Project name	Name of Service provider	Source of funding	Start date	End date	Physical Progress to date - (Narrative required)	Challenges and interventions	Assessment of service provider (Scale 1-5) 1 - Poor 2 - Fair 3 -Average 4 - Good 5 - Excellent		2 -	Assessment comments (reason for assessment score provided)	R-value of contract (<i>total</i> period) / or <u>Exp</u> <u>YTD</u>	
ESD	Upgrading of Tzaneen Ext.13 internal streets from gravel to paving	Kago Consulting Engineers	OWN	01/04/2019	30/06/2019	Designs completed	None	n/a	n/a	n/a	5	Service provider is undertook work professionally	R817 393
ESD	Supply And Delivery Of 4 X 4 LDV With A Working Load Of Above 1 Ton Heavy Duty Pickup And 4 X 2 LDV Pickup For Greater Tzaneen Municipality	Simunye fleet Management	OWN	01/11/2018	30/06/2019	Nine (9) vehicles have been procured and delivered	None	n/a	5		5	The service provider delivered in time	R4 744 579
ESD	Supply and delivery of heavy duty crane for Greater Tzaneen Municipality	Vunakum (PTY) LTD	OWN	01/12/2018	30/06/2019	Crane was procured and delivered	None	n/a	n/a	n/a	5	The service provider performed very well	R1 389 975

Table	165: Evaluat	ion of Service	ce Provide	r Performa	nce for 202	20/21							
Dept	Project name	Name of Service provider	Source of funding	Start date	End date	Physical Progress to date - (Narrative required)	Challenges and interventions		provi provi 1-5) 1 3 -Avera 5 - Exc	der - Poor ige 4 -	2 -	Assessment comments (reason for assessment score provided)	R-value of contract (total period) / or Exp YTD
ESD	Upgrading of civic centre, community services offices, old fire station and installation of lift in the civic centre	MSW project Managers and Consulting Engineers	own	03/09/2018	30/12/2018	Concept designs were completed	none	5	5	5	5	The service provider performed very well	R 11 700 000
PED	Land Use Scheme	Matete and Associates	own	01.08.2018	30.09.2019	Inception report finalised. Draft status quo report completed.	Service Provider is behind schedule . A series of meeting held to speed up process	2	2	2	2	Service Provider missed deadlines and the quality of the documents are not acceptable	R908 500.00 O0, only 10% has been paid out to date.
PED	Land Audit	Messrs. Jacques du Toit & Associates	Own	2019/01/02	30/08/2019	Implementation Plan including disbursement. Detail progress report.	none	n/a	n/a	3	4	The project is at 80% completion stage.	R 340 000

Report of the auditor-general to Limpopo provincial legislature on Greater Tzaneen Municipality

Report on the audit of the financial statements

Opinion

I have audited the financial statements of the Greater Tzaneen Municipality set out on pages 8 to 129, which comprise the statement of financial position as at 30 June 2022, statement of financial performance, statement of changes in net assets and statement of cash flows and statement of comparison of budget information and actual amounts for the year then ended, as well as notes to the financial statements, including a summary of significant accounting policies.

In my opinion, the financial statements present fairly, in all material respects, the financial position of the Greater Tzaneen Municipality as at 30 June 2022 and its financial performance and cash flows for the year then ended in accordance with Standards of Generally Recognised Accounting Practice (Standards of GRAP) and the requirements of the Municipal Finance Management Act 56 of 2003 (MFMA), and the Division of Revenue Act 9 of 2021 (DoRA).

Basis for opinion

I conducted my audit in accordance with the International Standards on Auditing (ISAs). My responsibilities under those standards are further described in the auditor-general's responsibilities for the audit of the financial statements section of my report.

I am independent of the municipality in accordance with the International Ethics Standards Board for Accountants' *International code of ethics for professional accountants (including International Independence Standards)* (IESBA code) as well as other ethical requirements that are relevant to my audit in South Africa. I have fulfilled my other ethical responsibilities in accordance with these requirements and the IESBA code.

I believe that the audit evidence I have obtained is sufficient and appropriate to provide a basis for my opinion.

Emphasis of matters

I draw attention to the matters below. My opinion is not modified in respect of these matters.

Restatement of corresponding figures

As disclosed in note 61 to the financial statements, the corresponding figures for 30 June 2021 were restated as a result of an error in the financial statements of the municipality at, and for the year ended, 30 June 2022.

Litigations and claims

With reference to note 40 to the financial statements, the municipality is the defendant in a number of lawsuits. The municipality is opposing these claims. The ultimate outcome of these matters could not be determined and no provision for any liability that may result was made in the financial statements.

Material impairments - Receivables from exchange and non-exchange transactions

As disclosed in note 59 to the financial statements, a material loss of R176 252 493 was incurred as a result of impairment of receivables from exchange and non-exchange transactions.

Other matters

I draw attention to the matters below. My opinion is not modified in respect of these matters.

Unaudited supplementary schedules

The supplementary information set out on pages 111 to 130 does not form part of the financial statements and is presented as additional information. I have not audited these schedules and, accordingly, I do not express an opinion on them.

Unaudited disclosure notes

In terms of section 125(2)(e) of the MFMA, the municipality is required to disclose particulars of noncompliance with the MFMA in the financial statements. This disclosure requirement did not form part of the audit of the financial statements and, accordingly, I do not express an opinion on it.

Responsibilities of the accounting officer for the financial statements

The accounting officer is responsible for the preparation and fair presentation of financial statements in accordance with the Standards of GRAP and the requirements of the MFMA and DoRA and for such internal control as the accounting officer determines is necessary to enable the preparation of financial statements that are free from material misstatement, whether due to fraud or error.

In preparing the financial statements, the accounting officer is responsible for assessing the municipality's ability to continue as a going concern, disclosing, as applicable, matters relating to going concern and using the going concern basis of accounting unless the appropriate governance structure either intends to liquidate the municipality or to cease operations, or has no realistic alternative but to do so.

Auditor-general's responsibilities for the audit of the financial statements

My objectives are to obtain reasonable assurance about whether the financial statements as a whole are free from material misstatement, whether due to fraud or error, and to issue an auditor's report that includes my opinion. Reasonable assurance is a high level of assurance but is not a guarantee that an audit conducted in accordance with the ISAs will always detect a material misstatement when it exists.

Misstatements can arise from fraud or error and are considered material if, individually or in aggregate,

they could reasonably be expected to influence the economic decisions of users taken on the basis of these financial statements.

A further description of my responsibilities for the audit of the financial statements is included in the annexure to this auditor's report.

Report on the audit of the annual performance report

Introduction and scope

In accordance with the Public Audit Act 25 of 2004 (PAA) and the general notice issued in terms thereof, I have a responsibility to report on the usefulness and reliability of the reported performance information against predetermined objectives for selected development objectives presented in the annual performance report. I performed procedures to identify material findings but not to gather evidence to express assurance.

My procedures address the usefulness and reliability of the reported performance information, which must be based on the municipality's approved performance planning documents. I have not evaluated the completeness and appropriateness of the performance indicators included in the planning documents. My procedures do not examine whether the actions taken by the municipality enabled service delivery. My procedures do not extend to any disclosures or assertions relating to planned performance strategies and information in respect of future periods that may be included as part of the reported performance information. Accordingly, my findings do not extend to these matters.

I evaluated the usefulness and reliability of the reported performance information in accordance with the criteria developed from the performance management and reporting framework, as defined in the general notice, for the following selected objectives presented in the municipality's annual performance report for the year ended 30 June 2022

Development objective	Pages in the annual performance report
KPA2: Basic service delivery	82 – 127

I performed procedures to determine whether the reported performance information was properly presented and whether performance was consistent with the approved performance planning documents. I performed further procedures to determine whether the indicators and related targets were measurable and relevant, and assessed the reliability of the reported performance information to determine whether it was valid, accurate and complete.

The material findings on the usefulness and reliability of the performance information of the selected objective are as follows:

KPA 02 – Basic service delivery

Various indicators - Reported achievement did not agree with the evidence provided, i.e. not valid and/or accurate and/or complete

The achievements reported in the annual performance report materially differed from the supporting evidence provided for the indicators listed below:

Indicator description	Reported achievement
% of electrification of New Rita	8%
% of electrification of New Phepene	8%
% of electrification of Senakwe	0%

Various indicators - Measures taken to improve performance not disclosed

The measures taken to improve performance against targets were not reported in the annual performance report.

Indicator description	Planned target
Number of km for construction of Tikckyline to Makhwibuding storm water drainage systems	3KM
% of planning, designs of Marirone to Motupa street	100%
% of planning and designs for the upgrading of Nkowakowa B streets (Hope of Christ Street, Bombelani School street, Giyani Soshangani Street and Xirhombarhomba street)	100%
% of Planning and designs for the upgrading of Topanama access road	100%
% of planning and designs for the upgrading of Thapane street	100%
% of planning and designs for the upgrading of Lenyenye streets	100%
% of planning and designs for the upgrading of Zangoma to Mariveni road	100%
% of planning and designs for the upgrading of Nkowakowa Section D streets (Tommy Spaza Shop via Bridge, Mashaba via Vodacom and Raymond Makelana streets)**	100%
Number of high mast lights erected at Nkowankowa, Petanenge, Zangoma/ Mariveni, Moime/Shikwambana, Lusaka, Sethong and Moleketla	7

Various indicators: Planned indicators and/or targets included in the initial or a revised service delivery budget implementation plan (SDBIP) were removed during the year and were not reported in the annual performance report (APR).

The planned targets as per the approved revised SDBIP and the performance against the planned targets were not reported in the APR.

Indicator description	Planned target
Number of km for construction of Tikckyline to Makhwibuding storm water drainage systems	3km
% of planning, designs of Marirone to Motupa street	100%
% of planning and designs for the upgrading of Nkowakowa B streets (Hope of Christ Street, Bombelani School street, Giyani Soshangani Street and Xirhombarhomba street)	100%
% of Planning and designs for the upgrading of Topanama access road	100%
% of planning and designs for the upgrading of Thapane street	100%
% of planning and designs for the upgrading of Lenyenye streets	100%
% of planning and designs for the upgrading of Zangoma to Mariveni road	100%
% of planning and designs for the upgrading of Nkowakowa Section D streets (Tommy Spaza Shop via Bridge, Mashaba via Vodacom and Raymond Makelana streets)	100%
Number of high mast lights erected at Nkowankowa, petanenge, Zangoma/ Mariveni, Moime/Shikwambana, Lusaka, Sethong and Moleketla	7

Other matter

I draw attention to the matter below.

Achievement of planned targets

Refer to the annual performance report on pages x to x for information on the achievement of planned targets for the year and management's explanations provided for the under/over achievement of targets. This information should be considered in the context of the material findings on the usefulness and reliability of the reported performance information in paragraphs x to x of this report.

Report on the audit of compliance with legislation

Introduction and scope

In accordance with the PAA and the general notice issued in terms thereof, I have a responsibility to report material findings on the municipality's compliance with specific matters in key legislation. I performed procedures to identify findings but not to gather evidence to express assurance.

Annual financial statements, performance and annual report

The financial statements submitted for auditing were not prepared in all material respects in accordance with the requirements of section 122(1) of the MFMA.

Material misstatements of non-current assets, current assets, expenditure and disclosure items identified by the auditors in the submitted financial statement were subsequently corrected and the supporting records were provided subsequently, resulting in the financial statements receiving an unqualified audit opinion.

Expenditure management

Money owed by the municipality was not always paid within 30 days as required by section 65(2)(e) of the MFMA. The non-compliance resulted in a material irregularity as reported in the section on material irregularities

Reasonable steps were not taken to ensure that the municipality implements and maintains an effective system of expenditure control, including procedures for the approval, authorisation and payment of funds, as required by section 65(2)(a) of the MFMA. The non-compliance resulted in a material irregularity as reported in the section on material irregularities

Reasonable steps were not taken to prevent fruitless and wasteful expenditure amounting to R15 558 964, as disclosed in note 45 to the annual financial statements, in contravention of section 62(1)(d) of the MFMA. Fruitless expenditure was incurred due to late payment of a service provider, overpayment of service provider, financial loss on a Mulati access road project, settlements of legal disputes and employee separation settlements

Reasonable steps were not taken to prevent irregular expenditure amounting to R61 462 750 as disclosed in note 46 to the annual financial statements, as required by section 62(1)(d) of the MFMA. Irregular expenditure was incurred as the municipality did not follow proper tender processes on the appointment of service providers and deviating from supply chain management (SCM) processes.

Expenditure was incurred in excess of the approved budget, in contravention of section 87(8) of the MFMA.

Reasonable steps were not taken to prevent unauthorised expenditure amounting to R92 973 907, as disclosed in note 44 to the annual financial statements, in contravention of section 62(1)(d) of the MFMA. Unauthorised expenditure was incurred due to operating expenditure exceeding the approved budget.

Consequence management

Some of the irregular expenditure incurred by the municipality were not investigated to determine if any person is liable for the expenditure, as required by section 32(2)(b) of the MFMA

Some of the fruitless and wasteful expenditure incurred by the municipality was not investigated to determine if any person is liable for the expenditure, as required by section 32(2)(b) of the MFMA

Unauthorised expenditure incurred by the municipality was not investigated to determine if any person is liable for the expenditure, as required by section 32(2)(a) of the MFMA.

Procurement and contract management

- Some of the goods and services of a transaction value above R200 000 were procured without inviting competitive bids, as required by SCM regulation 19(a). Deviations were approved by the accounting officer even though it was not impractical to invite competitive bids, in contravention of SCM regulation 36(1).
- Bid specifications for one tender were drafted in a biased manner and did not allow all potential suppliers to offer their goods or services, in contravention of SCM regulation 27(2)(a). This non-compliance was identified in the procurement processes for the security services
- A contracts was awarded to bidders based on points given for criteria that differed from those stipulated in the original invitation for bidding, in contravention of SCM regulations 21(b) and 28(1)(a)(i) and the preferential procurement regulations. This non-compliance was identified in the procurement processes for the security services
- Some of the invitations for competitive bidding were not advertised for a required minimum period of days, in contravention of SCM regulation 22(1) and 22(2). This non-compliance was identified in the procurement processes for the waste management services and managed printing services.
- Some of the invitation to tender for procurement of commodities designated for local content and production, did not stipulated the minimum threshold for local production and content as required by the 2017 preferential procurement regulation 8(2).
- Awards were made to providers who were in the service of other state institutions or whose directors / principal shareholders were in the service of other state institutions, in contravention of section 112(1)(j) of the MFMA and SCM regulation 44. Similar awards were identified in the previous year and no effective steps were taken to prevent or combat the abuse of the SCM process, as required by SCM regulation 38(1).
- Persons in service of the municipality whose close family members had a private or business interest in contracts awarded by the municipality failed to disclose such interest, in contravention of SCM regulation 46(2)(e), the code of conduct for councillors issued in terms of the Municipal Systems Act 32 of 2000 (MSA) and the code of conduct for staff members issued in terms of the MSA.
- Persons in the service of the municipality who had a private or business interest in contracts awarded by the municipality failed to disclose such interest, in contravention of SCM regulation 46(2)(e) / the code of conduct for councillors issued in terms of the MSA.

Other information

The accounting officer is responsible for the other information. The other information comprises the information included in the annual report, which includes the audit committee's report. The other information does not include the financial statements, the auditor's report and those selected objectives presented in the annual performance report that have been specifically reported in this auditor's report

- My opinion on the financial statements and findings on the reported performance information and compliance with legislation do not cover the other information and I do not express an audit opinion or any form of assurance conclusion on it.
- In connection with my audit, my responsibility is to read the other information and, in doing so, consider whether the other information is materially inconsistent with the financial statements and the selected objectives presented in the annual performance report, or my knowledge obtained in the audit, or otherwise appears to be materially misstated.
- I did not receive the other information prior to the date of this auditor's report. After I receive and read this information, and if I conclude that there is a material misstatement, I am required to communicate the matter to those charged with governance and request that the other information be corrected. If the other information is not corrected, I may have to retract this auditor's report and re-issue an amended report as appropriate. However, if it is corrected this will not be necessary.

Internal control deficiencies

- I considered internal control relevant to my audit of the financial statements, reported performance information and compliance with applicable legislation; however, my objective was not to express any form of assurance on it. The matters reported below are limited to the significant internal control deficiencies that resulted in the findings on compliance with legislation included in this report
- The municipality developed a plan to address internal and external audit findings, but the appropriate level of management did not timeously monitor adherence to the plan.
- The municipality did not have a proper records management system to maintain information that supported the reported performance in the annual performance report.
- The municipality did not adequately review and monitor compliance with applicable procurement legislation and the MFMA.
- There was inadequate review of the financial statements and the annual performance report, resulting in several misstatements not identified and corrected timeously.
- There was no adequate monitoring and implementation of policies and procedures to guide the operations of the municipality, resulting in numerous instances of non-compliance with the MFMA.
- Supply chain management processes were inadequate resulting in increased irregular expenditure.
- Expenditure management was inadequate resulting in increased fruitless expenditure
- The municipality has inadequate control measures around the leave encashment and overtime management.

Material irregularities

In accordance with the PAA and the material irregularity regulations, I have a responsibility to report on material irregularities identified during the audit

Material irregularities

 In accordance with the PAA and the material irregularity regulations, I have a responsibility to report on material irregularities identified during the audit

Material irregularities in progress

60. I identified material irregularities during the audit and notified the accounting officer of these, as required by material irregularity regulation 3(2). By the date of this auditor's report, the responses of the accounting officer were not yet due.

Polokwane

30 November 2022



Auditor General

Auditing to build public confidence

Annexure – Auditor-general's responsibility for the audit

 As part of an audit in accordance with the ISAs, I exercise professional judgement and maintain professional scepticism throughout my audit of the financial statements and the procedures performed on reported performance information for selected objectives and on the municipality's compliance with respect to the selected subject matters.

Financial statements

- In addition to my responsibility for the audit of the financial statements as described in this auditor's report, I also:
- identify and assess the risks of material misstatement of the financial statements, whether due to fraud or error; design and perform audit procedures responsive to those risks; and obtain audit evidence that is sufficient and appropriate to provide a basis for my opinion. The risk of not detecting a material misstatement resulting from fraud is higher than for one resulting from error, as fraud may involve collusion, forgery, intentional omissions, misrepresentations or the override of internal control
- obtain an understanding of internal control relevant to the audit in order to design audit procedures that are appropriate in the circumstances, but not for the purpose of expressing an opinion on the effectiveness of the municipality's internal control
- evaluate the appropriateness of accounting policies used and the reasonableness of accounting estimates and related disclosures made by the accounting officer.
- conclude on the appropriateness of the accounting officer's use of the going concern basis of accounting in the preparation of the financial statements. I also conclude, based on the audit evidence obtained, whether a material uncertainty exists relating to events or conditions that may cast significant doubt on the ability of the Greater Tzaneen Municipality to continue as a going concern. If I conclude that a material uncertainty exists, I am required to draw attention in my auditor's report to the related disclosures in the financial statements about the material uncertainty or, if such disclosures are inadequate, to modify my opinion on the financial statements. My conclusions are based on the information available to me at the date of this auditor's report. However, future events or conditions may cause a Municipality to cease operating as a going concern
- evaluate the overall presentation, structure and content of the financial statements, including the disclosures, and determine whether the financial statements represent the underlying transactions and events in a manner that achieves fair presentation

Communication with those charged with governance

- I communicate with the accounting officer regarding, among other matters, the planned scope and timing of the audit and significant audit findings, including any significant deficiencies in internal control that I identify during my audit.
- I also provide the accounting officer with a statement that I have complied with relevant ethical requirements regarding independence, and to communicate with them all relationships and

other matters that may reasonably be thought to bear on my independence and, where applicable, actions taken to eliminate threats or safeguards applied.